

# M590D2 - April 10, 2020

Item # M590D2 was discontinued on April 10, 2020. For informational purposes, this is a copy of the website content at that time and is valid only for the stated product.

#### LEDS ON METAL-CORE PCBS

#### UV, Visible, and IR Models Available

- □ LED Mounted on Metal-Core Printed Circuit Board
- Ideal for OEM Applications



M340D3 340 nm LED, Power Output ≥ 53 mW



M1300D2 1300 nm LED, Power Output ≥ 25 mW



LED on MCPCB Quick Links

Deep UV (265 - 340 nm)

UV (365 - 405 nm)

Cold Visible (415 - 565 nm)

Warm Visible (590 - 730 nm)

IR (780 - 1650 nm)

Purple (455 nm / 640 nm)

White (400 - 700 nm)
Broadband (470 - 850 nm)

LED Connection Cable

M565D2 565 nm LED, Power

#### Hide Overview

#### OVERVIEW

#### Features

- Nominal Wavelengths Ranging from 265 nm to 1650 nm
- White, Dual-Peak, and Broadband LEDs Also Available
- Minimum Outputs Ranging from 10 mW to 2350 mW
- LED Mounted on Metal-Core Printed Circuit Board for Excellent Heat Management
- Long Lifetimes (See Specs Tab for Details)

Thorlabs' LEDs on Metal-Core Printed Circuit Boards (MCPCBs) are designed to provide high-power output in a compact package. Each LED package consists of a single LED that has been soldered to an MCPCB. These LEDs are ideal for OEM or custom applications; they should not be used for household illumination.

Thorlabs uses high-thermal-conductivity MCPCB materials. The MCPCB is designed to provide good thermal management. However, the LED must still be mounted onto an appropriate heat sink using thermal paste to

ensure proper operation and to maximize operating lifetime. Mounting holes are provided on the MCPCB surface for attaching the LED to a heat sink; the Ø2 mm through holes are compatible with #1 (M2) screws (not included).

The spectrum of each LED and associated data file can be viewed by clicking on the links in the table to the right. Multiple windows can be opened simultaneously in order to compare LEDs.

Thorlabs also offers mounted LEDs with an integrated heat sink, as well as collimated mounted LEDs, which are compatible with microscopes from major manufacturers. For fiber applications, we also offer fiber-coupled LEDs. For questions on choosing an appropriate LED and to discuss mounting requirements, please contact Tech Support.

#### Optimized Thermal Management

These LEDs possess good thermal stability properties; hence, degradation of the optical output power due to increased LED temperature is not an issue when the LED is properly mounted to a heat sink using thermal paste, thermal epoxy, or thermally conductive double-sided tape.

#### White Light, Dual-Peak, and Broadband LEDs

Our warm, neutral, and cold white LEDs feature broad spectra that span several hundred nanometers. The difference in appearance amongst these three LEDs can be described using the correlated color temperature, which indicates that the LEDs color appearance is similar to a black body radiator at that temperature. In general, warm white LEDs offer a spectrum similar to a tungsten source, while cold white LEDs have a stronger blue component to the spectrum; neutral white LEDs provide a more even illumination spectrum over the visible range than warm white or cold white LEDs. Cold white LEDs are more suited for fluorescence microscopy applications or cameras with white balancing, because of a higher intensity at most wavelengths compared to warm white LEDs. Neutral white LEDs are ideal for horticultural applications.

For horticultural applications requiring illumination in both red and blue portions of the spectrum, Thorlabs offers the MPRP1D2. This purple LED features dual peaks at 455 nm and 640 nm, respectively, to stimulate photosynthesis (see graph to compare the absorption peaks of photosynthesis pigments with the LED spectrum). The LED was designed to maintain the red/blue ratio of the emission spectrum over its lifetime to provide high uniformity of plant growth.

The MBB1D1 broadband LED has been designed to have relatively flat spectral emission over a wide wavelength range. Its FWHM bandwidth ranges from 500 nm to 780 nm, while the 10 dB bandwidth ranges between 470 nm and 850 nm. To view a plot of the spectrum of this broadband source, please see the table to the right.

#### Soldering

These LEDs have been soldered to a metal core with low thermal resistance. While this feature allows for good thermal management, it can also prevent the metal pads from reaching the appropriate temperature for soldering when the package is connected to a heat sink. To properly solder wires to the pads, first make sure that the metal core is not in contact with a heat sink or a metal surface. We recommend using a small vise or similar device to hold the MCPCB during

the soldering process and wires with a minimum gauge of 24 AWG (0.25  $\mbox{mm}^2\mbox{)}.$ 

To solder wires to the MCPCB, first hold the copper bit of the soldering iron on one of the pads for approximately 30 seconds using a soldering temperature of about 350 °C. The soldering iron will heat the entire metal-core PCB, so do not touch the LED package until it has cooled down after the soldering process. Test the temperature by touching tin solder to the pad: the solder will melt and flow evenly over the entire pad at the correct temperature. Coat the other pads with tin solder. Now, solder the wires to the pads. Use tweezers or pliers to remove the MCPCB from the vise and place it on a heat sink or metal surface. The metalcore PCB will cool down in several seconds and is now ready for your application.

For convenient connection of the LEDs to the drivers listed on the LED Drivers tab, please order the optional CAB-LEDD1 LED connection cable below.

#### **Driver Options and Pin Assignments**

Thorlabs offers four drivers: LEDD1B, DC2200, DC4100, and DC4104 (the latter two require the DC4100-HUB). See the LED Drivers tab for compatibility information and a list of specifications. The LEDD1B is capable of providing LED modulation frequencies up to 5 kHz, while DC4100 and DC4104 can modulate the LED at a rate up to 100 kHz. The DC2200 can provide modulation at up to 250 kHz if driven by an external source. Please note that MCPCB LEDs are not compatible with the EEPROM feature of the DC2200, DC4100, and DC4104, which automatically adjusts for the current limits of our mounted LEDs. Therefore, care must be taken not to exceed the current limits of the LEDs offered on this page.

To connect the PCB to a controller, please note that the soldering pad labeled "+" is the Anode (+V), and the pad labeled "-" is the Cathode. Although it is not required to make any connections in order to operate the LED, the EEPROM IO and EEPROM GND connections can be used when any LED listed in the tables below is operated with a Thorlabs LED driver. The soldering pads on different items may be in different locations, but the labels are the same.

#### Hide Specs

SPECS													
	Color		LED Outpo	ut Power <sup>a</sup>							Viewing		
	(Click for Spectrum	Nominal			Maximum Current	Forward	Bandwidth	Irradiance	Electrical	Typical	Angle (Full Angle		мсрсв
Item #	and Data) <sup>a</sup>	Wavelength <sup>a,b</sup>	Minimum	Typical	(CW)	Voltage <sup>c</sup>	(FWHM)	(Typical) <sup>d</sup>	Power	Lifetime	at Half Max)	Emitter Size	Thickness
M265D2 <sup>e</sup>	Deep UV	265 nm	10 mW	12 mW	350 mA	6.8 V	11 nm	-	2.380 W	>1 000 h	130°	1 mm x 1 mm	2.5 mm
M265D3 <sup>e</sup>	Deep UV	265 nm	24 mW	35 mW	350 mA	6.0 V	6.8 nm	0.47 μW/mm <sup>2</sup>	2.100 W	>1 000 h	120°	3.5 mm x 3.5 mm	1.6 mm
M275D2 <sup>e</sup>	Deep UV	275 nm	45 mW	80 mW	700 mA	7.3 V	11 nm	0.8 μW/mm <sup>2</sup>	5.100 W	>1 000 h	118°	2 mm x 2 mm	1.6 mm
M285D3 <sup>e</sup>	Deep UV	285 nm	50 mW	70 mW	500 mA	5.9 V	13 nm	0.7 μW/mm <sup>2</sup>	2.950 W	>10 000 h	120°	1 mm x 1 mm	1.6 mm
M300D3e	Deep UV	300 nm	26 mW	32 mW	350 mA	8.0 V	20 nm	0.3 μW/mm <sup>2</sup>	2.800 W	>10 000 h	130°	1 mm x 1 mm	1.6 mm
M340D3 <sup>e</sup>	Deep UV	340 nm	53 mW	60 mW	700 mA	4.6 V	11 nm	2.22 μW/mm <sup>2</sup>	3.220 W	>3 000 h	110°	1 mm x 1 mm	2.4 mm
M365D1 <sup>e</sup>	UV	365 nm	190 mW	360 mW	700 mA	4.4 V	7.5 nm	8.9 µW/mm <sup>2</sup>	3.080 W	>10 000 h	120°	1 mm x 1 mm	1.6 mm
M365D2 <sup>e</sup>	UV	365 nm	1150 mW	1400 mW	1700 mA	4.0 V	9 nm	17.6 μW/mm <sup>2</sup>	6.800 W	>10 000 h	120°	1.4 mm x 1.4 mm	2.4 mm
M375D4 <sup>e</sup>	UV	375 nm	1270 mW	1540 mW	1400 mA	3.6 V	9 nm	19.2 μW/mm <sup>2</sup>	5.040 W	>10 000 h	130°	1 mm x 1 mm	2.4 mm
M385D1 <sup>e</sup>	UV	385 nm	270 mW	430 mW	700 mA	4.3 V	10 nm	11.8 μW/mm <sup>2</sup>	3.010 W	>10 000 h	120°	1 mm x 1 mm	1.6 mm
M385D2 <sup>e</sup>	UV	385 nm	1650 mW	1830 mW	1700 mA	3.9 V	12 nm	23.3 μW/mm <sup>2</sup>	6.630 W	>10 000 h	120°	1.4 mm x 1.4 mm	2.4 mm
M395D3 <sup>e</sup>	UV	395 nm	400 mW	535 mW	500 mA	4.5 V	16 nm	6.7 μW/mm <sup>2</sup>	2.250 W	>10 000 h	126°	1 mm x 1 mm	2.4 mm
M405D2 <sup>e</sup>	UV	405 nm	1500 mW	1700 mW	1400 mA	3.45 V	12 nm	24.6 μW/mm <sup>2</sup>	4.830 W	>10 000 h	120°	1.4 mm x 1.4 mm	2.5 mm
M415D2 <sup>e</sup>	Violet	415 nm	1640 mW	1940 mW	2000 mA	3.15 V	14 nm	19.5 μW/mm <sup>2</sup>	6.300 W	>10 000 h	138°	1.4 mm x 1.4 mm	2.4 mm
M430D2 <sup>e</sup>	Violet	430 nm	490 mW	600 mW	500 mA	3.8 V	15 nm	35.3 μW/mm <sup>2</sup>	1.900 W	>10 000 h	22°	1 mm x 1 mm	2.4 mm
M450D3	Royal Blue	450 nm	1850 mW	2100 mW	2000 mA	3.5 V	18 nm	35.6 μW/mm <sup>2</sup>	7.000 W	1 000 h	120°	1.5 mm x 1.5 mm	1.6 mm
M455D3	Royal Blue	455 nm	1150 mW	1445 mW	1000 mA	3.25 V	18 nm	32 μW/mm <sup>2</sup>	3.250 W	>100 000 h	80°	1 mm x 1 mm	1.6 mm
M470D2	Blue	470 nm	650 mW	710 mW	1000 mA	3.2 V	25 nm	21.9 μW/mm <sup>2</sup>	3.200 W	100 000 h	80°	1 mm x 1 mm	1.6 mm
M470D3	Blue	470 nm	760 mW	965 mW	1000 mA	3.2 V	26 nm	19.9 μW/mm <sup>2</sup>	3.200 W	>100 000 h	80°	1 mm x 1 mm	1.6 mm
M490D3	Blue	490 nm	205 mW	240 mW	350 mA	3.8 V	26 nm	2.5 μW/mm <sup>2</sup>	1.330 W	>10 000 h	128°	1 mm x 1 mm	2.4 mm
M505D2	Cyan	505 nm	400 mW	440 mW	1000 mA	3.3 V	30 nm	11.1 μW/mm <sup>2</sup>	3.300 W	100 000 h	80°	1 mm x 1 mm	1.6 mm
M505D3	Cyan	505 nm	400 mW	520 mW	1000 mA	3.5 V	37 nm	5.94 μW/mm <sup>2</sup>	3.500 W	>100 000 h	130°	1 mm x 1 mm	1.6 mm
M530D2	Green	530 nm	350 mW	370 mW	1000 mA	3.2 V	33 nm	9.5 μW/mm <sup>2</sup>	3.200 W	100 000 h	80°	1 mm x 1 mm	1.6 mm
M530D3	Green	530 nm	370 mW	480 mW	1000 mA	3.6 V	35 nm	9.46 μW/mm <sup>2</sup>	3.600 W	>100 000 h	80°	1 mm x 1 mm	1.6 mm
MINTD3	Mint	554 nm	650 mW	815 mW	1225 mA	3.5 V	-	12.4 μW/mm <sup>2</sup>	4.300 W	>10 000 h	120°	1 mm x 1 mm	2.4 mm
M565D2 <sup>f</sup>	Lime	565 nm	880 mW	979 mW	1000 mA	3.1 V (Max)	104 nm	11.7 μW/mm <sup>2</sup>	3.100 W	50 000 h	125°	1 mm x 1 mm	1.6 mm
M590D2	Amber	590 nm	160 mW	170 mW	1000 mA	2.2 V	18 nm	5.3 μW/mm <sup>2</sup>	2.200 W	100 000 h	80°	1 mm x 1 mm	1.6 mm
M590D3	Amber	590 nm	230 mW	300 mW	1000 mA	2.5 V	15 nm	6.0 μW/mm <sup>2</sup>	2.500 W	>100 000 h	80°	1 mm x 1 mm	1.6 mm
M595D2 <sup>f</sup>	Amber	595 nm	445 mW	502 mW	700 mA	3.05 V	80 nm	6.9 µW/mm <sup>2</sup>	2.135 W	50 000 h	125°	1 mm x 1 mm	1.6 mm
M617D2	Orange	617 nm	600 mW	650 mW	1000 mA	2.2 V	18 nm	15.7 μW/mm <sup>2</sup>	2.200 W	100 000 h	80°	1 mm x 1 mm	1.6 mm
M617D3	Orange	617 nm	660 mW	860 mW	1000 mA	2.6 V	16 nm	19.86 μW/mm <sup>2</sup>	2.600 W	>100 000 h	80°	1 mm x 1 mm	1.6 mm
M625D3	Red	625 nm	700 mW	920 mW	1000 mA	2.5 V	17 nm	21.9 μW/mm <sup>2</sup>	2.500 W	>100 000 h	80°	1 mm x 1 mm	1.6 mm
M660D2	Deep Red	660 nm	940 mW	1050 mW	1200 mA	2.6 V	20 nm	20.88 μW/mm <sup>2</sup>	3.120 W	>10 000 h	120°	1.5 mm x 1.5 mm	1.6 mm
M680D2	Deep Red	680 nm	180 mW	210 mW	600 mA	2.5 V	22 nm	14.5 μW/mm <sup>2</sup>	1.500 W	>10 000 h	18°	1 mm x 1 mm	2.4 mm
M700D2	Deep Red	700 nm	80 mW	125 mW	500 mA	2.7 V	20 nm	1.0 µW/mm <sup>2</sup>	1.350 W	>10 000 h	128°	1 mm x 1 mm	2.4 mm
M730D3	Far Red	730 nm	540 mW	680 mW	1000 mA	2.9 V	40 nm	13.1 μW/mm <sup>2</sup>	2.300 W	>10 000 h	80°	1 mm x 1 mm	1.6 mm
M780D2	IR	780 nm	200 mW	300 mW	800 mA	2.0 V	28 nm	47.3 μW/mm <sup>2</sup>	1.600 W	>10 000 h	20°	1 mm x 1 mm	2.4 mm
M780D3	IR	780 nm	800 mW	950 mW	800 mA	7.8 V	30 nm	13.3 μW/mm <sup>2</sup>	6.240 W	>10 000 h	120°	Ø3 mm	1.6 mm

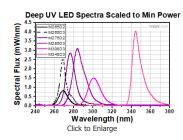
												(3 Emitters)	
M810D2	IR	810 nm	325 mW	375 mW	500 mA	3.6 V	25 nm	61.8 µW/mm <sup>2</sup>	1.800 W	>10 000 h	20°	1 mm x 1 mm	1.6 mm
M810D3	IR	810 nm	363 mW	542 mW	1000 mA	3.55 V	32 nm	23.7 μW/mm <sup>2</sup>	3.550 W	>10 000 h	80°	1 mm x 1 mm	2.4 mm
M850D2	IR	850 nm	900 mW	1100 mW	1200 mA	2.95 V	30 nm	22.9 μW/mm <sup>2</sup>	3.540 W	100 000 h	90°	1 mm x 1 mm	1.6 mm
M850D3	IR	850 nm	1400 mW	1600 mW	1500 mA	3.85 V	30 nm	19.4 μW/mm <sup>2</sup>	5.770 W	>10 000 h	150°	1 mm x 1 mm	1.6 mm
M880D2	IR	880 nm	300 mW	350 mW	1000 mA	1.7 V	50 nm	5.6 μW/mm <sup>2</sup>	1.700 W	>10 000 h	132°	1 mm x 1 mm	2.4 mm
M940D2	IR	940 nm	800 mW	1000 mW	1000 mA	2.75 V	37 nm	19.1 μW/mm <sup>2</sup>	2.750 W	100 000 h	90°	1 mm x 1 mm	1.6 mm
M970D3	IR	970 nm	600 mW	720 mW	1000 mA	1.9 V	60 nm	7.4 μW/mm <sup>2</sup>	1.900 W	>10 000 h	130°	1 mm x 1 mm	2.4 mm
Item#	Color (Click for Spectrum and Data) <sup>a</sup>	Nominal Wavelength <sup>a,b</sup>	LED Outp	ut Power <sup>a</sup>	Maximum Current (CW)	Forward Voltage <sup>c</sup>	Bandwidth (FWHM)	Irradiance (Typical) <sup>d</sup>	Electrical Power	Typical Lifetime	Viewing Angle (Full Angle at Half Max)	Emitter Size	MCPCB Thickness
M1050D1	IR	1050 nm	50 mW	70 mW	700 mA	1.5 V	60 nm	1.9 μW/mm <sup>2</sup>	1.050 W	>10 000 h	120°	1 mm x 1 mm	2.4 mm
M1050D3	IR	1050 nm	160 mW	210 mW	600 mA	1.4 V	37 nm	3.7 μW/mm <sup>2</sup>	840 mW	>10 000 h	128°	1 mm x 1 mm	2.4 mm
M1200D2	IR	1200 nm	30 mW	35 mW	700 mA	1.4 V	80 nm	0.7 μW/mm <sup>2</sup>	0.980 W	>10 000 h	134°	1 mm x 1 mm	2.4 mm
M1300D2	IR	1300 nm	25 mW	30 mW	500 mA	1.4 V	80 nm	0.6 µW/mm <sup>2</sup>	0.700 W	>10 000 h	134°	1 mm x 1 mm	2.4 mm
M1450D2	IR	1450 nm	31 mW	36 mW	700 mA	1.15 V	80 nm	0.4 μW/mm <sup>2</sup>	0.805 W	>10 000 h	136°	1 mm x 1 mm	2.4 mm
M1550D2	IR	1550 nm	31 mW	36 mW	1000 mA	1.35 V	102 nm	0.5 μW/mm <sup>2</sup>	1.485 W	>10 000 h	136°	1 mm x 1 mm	2.4 mm
M1650D2	IR	1650 nm	13 mW	16 mW	600 mA	1.1 V	120 nm	1.2 µW/mm <sup>2</sup>	660 mW	>10 000 h	20°	1 mm x 1 mm	2.4 mm
MPRP1D2 <sup>f</sup>	Purple	455 nm (12.5% <sup>9</sup> ) / 640 nm	275 mW	325 mW	300 mA	3.1 V	N/A	3.7 μW/mm <sup>2</sup>	930 mW	>10 000 h	115°	1 mm x 2 mm	1.6 mm
MBB1D1 <sup>h</sup>	Broadband	470 - 850 nm <sup>i</sup>	70 mW	80 mW	500 mA	3.6 V	280 nm	12.5 μW/mm <sup>2</sup>	1.800 W	>10 000 h	120°	1 mm x 1 mm	1.6 mm
MWWHD3 <sup>f</sup>	Warm White	3000 K <sup>j</sup>	2000 mW	2300 mW	700 mA	11.7 V	N/A	37.0 μW/mm <sup>2</sup>	8.200 W	>100 000 h	125°	3.5 mm x 3.5 mm	1.6 mm
MNWHD2 <sup>f</sup>	Neutral White	4900 K <sup>j</sup>	740 mW	880 mW	1225 mA	2.9 V	N/A	7.7 µW/mm <sup>2</sup>	3.553 W	>10 000 h	150°	1 mm x 1 mm	2.4 mm
MCWHD2 <sup>f</sup>	Cold White	6500 K <sup>j</sup>	800 mW	840 mW	1000 mA	3.2 V	N/A	24.8 μW/mm <sup>2</sup>	3.200 W	100 000 h	80°	1 mm x 1 mm	1.6 mm
MCWHD4 <sup>f</sup>	Cold White	6500 K <sup>j</sup>	990 mW	1430 mW	1200 mA	2.8 V	N/A	25.0 μW/mm <sup>2</sup>	3.400 W	100 000 h	120°	1 mm x 1 mm	2.4 mm
MCWHD3 <sup>f</sup>	Cold White	6500 K <sup>j</sup>	2350 mW	2700 mW	700 mA	11.7 V	N/A	41.3 µW/mm <sup>2</sup>	8.200 W	>100 000 h	125°	3.5 mm x 3.5 mm	1.6 mm

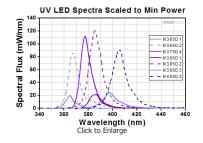
# Hide Relative Power

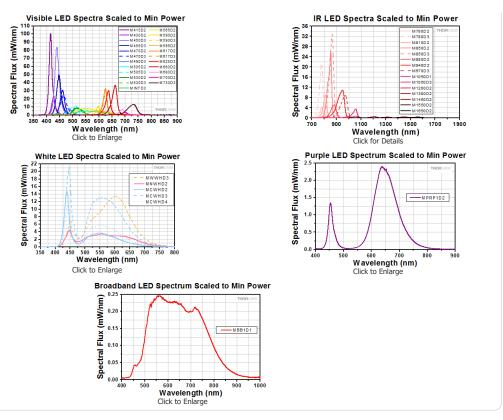
# RELATIVE POWER

## **Relative Power**

The actual spectral output and total output power of any given LED will vary due to variations in the manufacturing process and operating parameters, such as temperature and current. Both a typical and minimum output power are specified to help you select an LED that suits your needs. Each metal-core PCB LED will provide at least the minimum specified output power at the maximum current. In order to provide a point of comparison for the relative powers of LEDs with different nominal wavelengths, the spectra in the plots below have been scaled to the minimum output power for each LED. This data is representative, not absolute. An Excel file with normalized and scaled spectra for all of the unmounted LEDs can be downloaded here.







#### Hide Stability

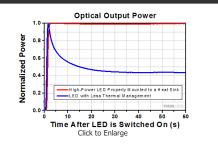
#### STABILITY

### **LED Lifetime and Long-Term Power Stability**

One characteristic of LEDs is that they naturally exhibit power degradation with time. Often this power degradation is slow, but there are also instances where large, rapid drops in power, or even complete LED failure, occur. LED lifetimes are defined as the time it takes a specified percentage of a type of LED to fall below some power level. The parameters for the lifetime measurement can be written using the notation  $B_{\chi\chi}/L_{\gamma\gamma}$ ,

where XX is the percentage of that type of LED that will provide less than YY percent of the specified output power after the lifetime has elapsed. Thorlabs defines the lifetime of our LEDs as  $B_{50}/L_{50}$ , meaning that 50% of the LEDs with a given Item # will fall below

50% of the initial optical power at the end of the specified lifetime. For example, if a batch of 100 LEDs is rated for 150 mW of output power, 50 of these LEDs can be expected to produce an output power of ≤75 mW after the specified LED lifetime has elaosed.



#### **Optimizing Thermal Management**

In order to achieve stable optical output power and maximize lifetime from your LED, the MCPCB must be properly mounted to a heat sink using thermally conductive paste in order to minimize the degradation of optical output power caused by increased LED junction temperature (see the graph to the right).

#### Hide LED Drivers

LED DRIVERS				
Compatible Drivers	LEDD1B	DC2200 <sup>a</sup>	DC4100 <sup>a,b,c</sup>	DC4104 <sup>a,b,c</sup>
Click Photos to Enlarge				
LED Driver Current Output (Max)	1.2 A	LED1 Terminal: 10.0 A LED2 Terminal: 2.0 A <sup>d</sup>	1.0 A per Channel	1.0 A per Channel
LED Driver Forward Voltage (Max)	12 V	50 V	5 V	5 V
Modulation Frequency Using External Input (Max)	5 kHz	250 kHz <sup>e,f</sup>	100 kHz <sup>f</sup> (Simultaneous Across all Channels)	100 kHz <sup>f</sup> (Independently Controlled Channels)
External Control Interface(s)	Analog (BNC)	USB 2.0 and Analog (BNC)	USB 2.0 and Analog (BNC)	USB 2.0 and Analog (8-Pin)
Main Driver Features	Very Compact Footprint 60 mm x 73 mm x 104 mm (W x H x D)	Touchscreen Interface with Internal and External Options for Pulsed and Modulated LED Operation	4 Channels <sup>c</sup>	4 Channels <sup>c</sup>
EEPROM Compatible:				

Reads Out LED Data for LED Settings	-	✓	✓	✓
LCD Display	-	✓	✓	✓

#### Hide Ray Data

#### RAV DATA

Ray data for Zemax is available for some of the bare LEDs incorporated into these high-powered light sources. This data is provided in a zipped folder that can be downloaded by clicking on the red document icons ( ) next to the particing tables below. Every zipped folder

Item #	Information File	Available Ray Files	File Size	Click to Download
M365D1	M365_Info.pdf	100,000 Rays and 1 Million Rays	27 MB	<b>=</b>
M385D1	M385_Info.pdf	1 Million Rays and 5 Million Rays	147 MB	<b>=</b>
M450D3 <sup>a</sup>	LD_CQAR_20150731_info.pdf	100,000 Rays, 500,000 Rays, and 5 Million Rays	123 MB	È
M505D2 <sup>a</sup>	LV_CK7P_191212_info.pdf	100,000 Rays, 500,000 Rays, and 5 Million Rays	123 MB	È
M850D2 <sup>a</sup>	SFH4715S_100413_info.pdf	100,000 Rays, 500,000 Rays, and 5 Million Rays	139 MB	È
M940D2 <sup>a</sup>	SFH_4725S_110413_info.pdf	100,000 Rays, 500,000 Rays, and 5 Million Rays	140 MB	E

a. A radiometric color spectrum, bare LED CAD file, and sample Zemax file are also available for these LEDs.

contains an information file and one or more ray files for use with Zemax:

- Information File: This document contains a summary of the types of data files included in the zipped folder and some basic information about their use. It includes a table listing each document type and the corresponding filenames.
- Ray Files: These are binary files containing ray data for use with Zemax.

For the LEDs marked with an superscript "a" in the table to the right, the following additional pieces of information are also included in the zipped folder:

- Radiometric Color Spectrum: This .spc file is also intended for use with Zemax.
- CAD Files: A file indicating the geometry of the bare LED. For the dimensions of the high-power mounted LEDs that include the package, please see the support drawings provided by Thorlabs.
- Sample Zemax File: A sample file containing the recommended settings and placement of the ray files and bare LED CAD model when used with Zemax.

The table to the right summarizes the ray files available for each LED and any other supporting documentation provided.

#### Hide LED Selection Guide

LED SELE	CTION	GUIDE								
			Li	ght Emitting Dic	ode (LED) Selecti	on Guide				
(Click Representative Photo to Enlarge; Not to Scale)					90		•			
Wavelength	Unmounted LEDs	Pigtailed LEDs	LEDs in SMT Packages	PCB- Mounted LEDs	Heatsink- Mounted LEDs	Collimated LEDs for Microscopy (Item # Prefix <sup>a</sup> )	Fiber- Coupled LEDs <sup>b</sup>	High-Power LEDs for Microsocopy	Multi- Wavelength LED Source Options <sup>c</sup>	LED Arrays
Single Color LE	Ds									
250 nm	LED250J (1 mW Min)	-	-	-	-	-	-	-	-	-
255 nm	LED255J (1 mW Min)	-	-	-	-	-	-	-	-	-
260 nm	LED260W (0.3 mW) LED260J (1 mW Min)	-	-	-	-	-	-	-	-	-
265 nm				M265D2 (10 mW Min)	M265L3 (10 mW Min)					
203 1111	-	-	-	M265D3 (24 mW Min)	M265L4 (24 mW Min)	-	-	-	-	-
275 nm	LED275W (0.8 mW) LED275J	-	-	M275D2 (45 mW Min)	M275L4 (45 mW Min)	-	-	-	-	-

	(1 mW Min)									
280 nm	LED280J (1 mW Min) LED280W	-	-	-	-	-	-	-	-	-
285 nm	(2.3 mW) LED285W (0.8 mW)	-	-	M285D3 (50 mW Min)	M285L5 (50 mW Min)	-	M285F4 (420 μW)	-	-	-
290 nm	LED290W (0.8 mW)	-	-	-	-	-	-	-	-	-
300 nm	(0.5 mW)	-	-	M300D3 (26 mW Min)	M300L4 (26 mW Min)	-	M300F2 (320 μW)	-	-	-
315 nm	LED315W (0.6 mW)	-	-	-	-	-	-	-	-	-
325 nm	LED325W2 (1.7 mW)	-	-	-	-	-	-	-	-	-
340 nm	LED340W (1.7 mW) LED341W (0.33 mW)	-	-	M340D3 (53 mW Min)	M340L4 (53 mW Min)	-	M340F3 (1.06 mW)	-	-	-
365 nm	-	-	-	M365D1 (190 mW Min) M365D2 (1150 mW Min)	M365L2 (190 mW Min) M365LP1 (11-50 mW Min)	M365L2 (60 mW) <sup>d</sup> M365LP1 (350 mW) <sup>d</sup>	M365F1 (4.1 mW) M365FP1 (15.5 mW)	SOLIS-365C (3.0 W) <sup>e</sup>	Chrolis (1130 mW) 4- Wavelength Source (85 mW)	LIU365A (31 mW)
375 nm	LED375L (1 mW) LED370E (2.5 mW)	-	-	M375D4 (1270 mW Min)	M375L4 (1270 mW Min)	-	M375F2 (4.23 mW)	-	-	-
385 nm	LED385L (5 mW)	-	-	M385D1 (270 mW Min) M385D2 (1650 mW Min)	M385L2 (270 mW Min) M385LP1 (1650 mW Min)	M385L2 (90 mW) <sup>d</sup> M385LP1 (520 mW) <sup>d</sup>	M385F1 (10.7 mW) M385FP1 (23.2 mW)	SOLIS-385C (5.8 W) <sup>e</sup>	Chrolis (1250 mW) 4- Wavelength Source (95 mW)	-
395 nm	LED395L (6 mW)	-	-	M395D3 (400 mW Min)	M395L4 (400 mW Min)	-	M395F3 (6.8 mW)	-	-	-
	, ,		LEDs in	PCB-		Collimated LEDs	Fiber-	High-Power	Multi- Wavelength	
Wavelength	Unmounted LEDs	Pigtailed LEDs	SMT Packages	Mounted LEDs	Heatsink- Mounted LEDs	for Microscopy (Item # Prefix <sup>a</sup> )	Coupled LEDs <sup>b</sup>	for Microsocopy	LED Source Options <sup>c</sup>	LED Arrays
Wavelength Single Color LE	LEDs					Microscopy (Item #		for	LED Source	
	LED405L (6 mW)				Mounted LEDs  M405L4 (1000 mW Min)	Microscopy (Item # Prefixa) M405L3 (440 mW) <sup>d</sup> M405L4 (510 mW) <sup>f</sup>	M405F1 (3.7 mW)	for	LED Source	
Single Color LE	LEDs  LED405L			LEDs M405D2	Mounted LEDs  M405L4 (1000 mW Min)  M405LP1 (1200 mW Min)  M415L4 (1310 mW Min)  M415LP1	Microscopy (Item # Prefix <sup>a</sup> ) M405L3 (440 mW) <sup>d</sup> M405L4	LEDs <sup>b</sup>	for Microsocopy	LED Source Options <sup>c</sup> Chrolis (900 mW) 4- Wavelength	
Single Color LE	LED405L (6 mW)			M405D2 (1500 mW Min)	Mounted LEDs  M405L4 (1000 mW Min)  M405LP1 (1200 mW Min)  M415L4 (1310 mW Min)	Microscopy (Item # Prefixa) M405L3 (440 mW) <sup>d</sup> M405L4 (510 mW) <sup>f</sup> M405LP1	M405F1 (3.7 mW) M405FP1 (24.3 mW)	for Microsocopy SOLIS-405C (3.9 W) <sup>e</sup>	Chrolis (900 mW)  4- Wavelength Source	
Single Color LE 405 nm 415 nm	LED405L (6 mW)			M405D2 (1500 mW Min)	Mounted LEDs  M405L4 (1000 mW Min)  M405LP1 (1200 mW Min)  M415L4 (1310 mW Min)  M415LP1	Microscopy (Item # Prefixa) M405L3 (440 mW) <sup>d</sup> M405L4 (510 mW) <sup>f</sup> M405LP1	M405F1 (3.7 mW) M405FP1 (24.3 mW)	for Microsocopy SOLIS-405C (3.9 W) <sup>e</sup>	LED Source Options <sup>c</sup> Chrolis (900 mW)  4- Wavelength Source (290 mW)  -  Chrolis (710 mW)  4- Wavelength Source (290 mW)	
Single Color LE 405 nm 415 nm	LED405L (6 mW)  LED405E (10 mW)			M405D2 (1500 mW Min) M415D2 (1640 mW Min)	M405L4 (1000 mW Min) M405LP1 (1200 mW Min) M415L4 (1310 mW Min) M415LP1 (1640 mW Min)	Microscopy (Item # Prefix <sup>a</sup> ) M405L3 (440 mW) <sup>d</sup> M405L4 (510 mW) <sup>f</sup> M405LP1	M405F1 (3.7 mW) M405FP1 (24.3 mW)	SOLIS-405C (3.9 W)°	Chrolis (900 mW)  4- Wavelength Source (290 mW)  Chrolis (710 mW)  4- Wavelength Source (290 mW)	
405 nm 415 nm 430 nm	LED405L (6 mW)  LED405E (10 mW)  -  LED430L (8 mW)			M405D2 (1500 mW Min) M415D2 (1640 mW Min)	Mounted LEDs  M405L4 (1000 mW Min)  M405LP1 (1200 mW Min)  M415L4 (1310 mW Min)  M415LP1 (1640 mW Min)  -  M430L4 (490 mW Min)  -  M450LP1	Microscopy (Item # Prefix <sup>a</sup> )  M405L3 (440 mW) <sup>d</sup> M405L4 (510 mW) <sup>f</sup> M405LP1 (450 mW) <sup>d</sup> -	M405F1 (3.7 mW) M405FP1 (24.3 mW)	SOLIS-405C (3.9 W) <sup>e</sup> SOLIS-415C (5.8 W) <sup>e</sup>	Chrolis (900 mW)  4- Wavelength Source (290 mW)  Chrolis (710 mW)  4- Wavelength Source (290 mW)	
405 nm 415 nm 420 nm 430 nm	LED405L (6 mW)  LED405E (10 mW)  -  LED430L (8 mW)  -  LED450L		LEDS450	M405D2 (1500 mW Min) M415D2 (1640 mW Min) - M430D2 (490 mW Min) -	Mounted LEDs  M405L4 (1000 mW Min)  M405LP1 (1200 mW Min)  M415L4 (1310 mW Min)  M415LP1 (1640 mW Min)  -  M430L4 (490 mW Min)  -  M450LP1 (1850 mW Min)	Microscopy (Item # Prefix <sup>a</sup> )  M405L3 (440 mW) <sup>d</sup> M405L4 (510 mW) <sup>f</sup> M405LP1 (450 mW) <sup>d</sup> -	M405F1 (3.7 mW)  M405FP1 (24.3 mW)  M415F3 (21.3 mW)	SOLIS-405C (3.9 W)°  SOLIS-415C (5.8 W)°   SOLIS-445C (5.4 W)°	Chrolis (900 mW)  4- Wavelength Source (290 mW)  -  Chrolis (710 mW)  4- Wavelength Source (710 mW)  -  Wavelength Source (95 mW)	
405 nm 415 nm 420 nm 430 nm 445 nm	LED405L (6 mW)  LED405E (10 mW)  -  LED430L (8 mW)  -  LED450L		LEDS450	M405D2 (1500 mW Min)  M415D2 (1640 mW Min)  -  M430D2 (490 mW Min)  -  M450D3 (1850 mW Min)	Mounted LEDs  M405L4 (1000 mW Min)  M405LP1 (1200 mW Min)  M415L4 (1310 mW Min)  M415LP1 (1640 mW Min)  -  M430L4 (490 mW Min)  -  M450LP1 (1850 mW Min)	Microscopy (Item # Prefix <sup>a</sup> )  M405L3 (440 mW) <sup>d</sup> M405L4 (510 mW) <sup>f</sup> M405LP1 (450 mW) <sup>d</sup> -  -  -  -  M455L3 (360 mW) <sup>d</sup> M455L4	M405F1 (3.7 mW)  M405FP1 (24.3 mW)  M415F3 (21.3 mW)  -  -  -  M45F3	SOLIS-405C (3.9 W)°  SOLIS-415C (5.8 W)°   SOLIS-445C (5.4 W)°	LED Source Options <sup>c</sup> Chrolis (900 mW)  4- Wavelength Source (290 mW)  -  Chrolis (710 mW)  4- Wavelength Source (95 mW)  -  -  4- Wavelength Source (95 mW)	
405 nm 415 nm 420 nm 430 nm 445 nm 455 nm	LED405L (6 mW)  LED405E (10 mW)  -  LED430L (8 mW)  -  LED450L (7 mW)  LED465E		LEDS450 (250 mW)	M405D2 (1500 mW Min) M415D2 (1640 mW Min) - M430D2 (490 mW Min) - M450D3 (1850 mW Min) M455D3 (1150 mW Min)	Mounted LEDs  M405L4 (1000 mW Min)  M405LP1 (1200 mW Min)  M415L4 (1310 mW Min)  M415LP1 (1640 mW Min)  -  M430L4 (490 mW Min)  -  M450LP1 (1850 mW Min)  M455L4 (1150 mW Min)	Microscopy (Item # Prefixa)  M405L3 (440 mW) <sup>d</sup> M405L4 (510 mW) <sup>f</sup> M405LP1 (450 mW) <sup>d</sup> -  -  -  -  -  M455L3 (360 mW) <sup>d</sup> M455L4 (490 mW) <sup>d</sup>	M405F1 (3.7 mW)  M405FP1 (24.3 mW)  M415F3 (21.3 mW)  M455F3 (24.5 mW)	SOLIS-405C (3.9 W) <sup>e</sup> SOLIS-415C (5.8 W) <sup>e</sup> -  SOLIS-445C (5.4 W) <sup>e</sup> -	LED Source Options <sup>c</sup> Chrolis (900 mW)  4- Wavelength Source (290 mW)   Chrolis (710 mW)  4- Wavelength Source (95 mW)    4- Wavelength Source (310 mW)   4- Wavelength Source (310 mW)   (310 mW)	
405 nm  415 nm  420 nm  430 nm  445 nm  455 nm	LED405L (6 mW)  LED405E (10 mW)  -  LED430L (8 mW)  -  LED450L (7 mW)  LED45E (20 mW)  LED470L		LEDS450 (250 mW)	M405D2 (1500 mW Min)  M415D2 (1640 mW Min)  -  M430D2 (490 mW Min)  -  M450D3 (1150 mW Min)  M455D3 (1150 mW Min)  -  M470D2 (650 mW Min)  M470D3	Mounted LEDs  M405L4 (1000 mW Min)  M405LP1 (1200 mW Min)  M415L4 (1310 mW Min)  M415LP1 (1640 mW Min)  -  M430L4 (490 mW Min)  -  M450LP1 (1850 mW Min)  M455L4 (1150 mW Min)	Microscopy (Item # Prefixa)  M405L3 (440 mW) <sup>d</sup> M405L4 (510 mW) <sup>f</sup> M405LP1 (450 mW) <sup>d</sup> -  -  -  -  -  M455L3 (360 mW) <sup>d</sup> M455L4 (490 mW) <sup>d</sup> -  M470L4	M405F1 (3.7 mW)  M405FP1 (24.3 mW)  M415F3 (21.3 mW)  -  -  M455F3 (24.5 mW)  M470F3	SOLIS-405C (3.9 W) <sup>e</sup> SOLIS-415C (5.8 W) <sup>e</sup> -  SOLIS-445C (5.4 W) <sup>e</sup> -  SOLIS-470C	LED Source Options <sup>c</sup> Chrolis (900 mW)  4- Wavelength Source (290 mW)   Chrolis (710 mW)  4- Wavelength Source (95 mW)   4- Wavelength Source (310 mW)   4- Wavelength Source (310 mW)	LIU470A

490 nm	LED490L(3 mW)	-	-	M490D3 (205 mW Min)	M490L4 (205 mW Min)	-	M490F3 (2.3 mW)	-	(120 mW) 4- Wavelength	-
									Source (50 mW)	
				M505D2		M505L3			4-	
505 nm	LED505L (4 mW)	-	-	(400 mW Min)	M505L4 (400 mW Min)	(150 mW) <sup>d</sup>	M505F3 (11.7 mW)	SOLIS-505C	Wavelength Source	-
	(4 11117)			M505D3 (400 mW Min)	(400 11144 141111)	M505L4 (170 mW) <sup>d</sup>	(11.7 11.00)	(1.0 W) <sup>e</sup>	(170 mW)	
	LED525E (2.6 mW Max)							SOLIS-525C	Chrolis	LIU525A
525 nm	LED525L (4 mW) LED528EHP (7 mW)	-	-	-	-	-	-	(2.4 W) <sup>e</sup>	(180 mW)	(111 mW)
				M530D2		M530L3			4-	
530 nm	-	-	-	(350 mW Min)	M530L4 (370 mW Min)	(130 mW) <sup>d</sup>	M530F2 (6.8 mW)	-	Wavelength Source	-
				M530D3 (370 mW Min)	(370 IIIVV IVIIII)	M530L4 (160 mW) <sup>d</sup>	(0.811100)		(100 mW)	
554 nm	-	-	-	MINTD3 (650 mW Min)	MINTL5 (650 mW Min)	-	MINTF4 (21 mW Min)	-	-	-
555 nm	LED555L	-	-	-	-	-	-	-	-	-
565 nm	(1 mW)	_	_	M565D2	M565L3	_	M565F3	SOLIS-4C	Chrolis (350 mW)	_
				(880 mW Min)	(880 mW Min)		(13.5 mW)	(3.2 W) <sup>e</sup>	Wavelength Source (106 mW)	
570 nm	(0.3 mW)	-	-	-	-	-	-	-	-	-
	LED590L	EP590S04		M590D2	M590L3	M590L3			Chrolis	
	(2 mW)	(3.5 mW Min)		(160 mW Min)	(160 mW Min)	(60 mW) <sup>d</sup>	M590F3	SOLIS-590C	(140 mW) 4-	LIU590A
590 nm	LED591E (2 mW)	EP590S10 (18 mW Min)	-	M590D3 (230 mW Min)	M590L4 (230 mW Min)	M590L4 (100 mW) <sup>d</sup>	(4.6 mW)	(350 mW) <sup>e</sup>	Wavelength Source (65 mW)	(109 mW)
595 nm	-	-	-	M595D2 (445 mW Min)	M595L3 (445 mW Min)	-	M595F2 (8.7 mW)	SOLIS-595C (700 mW) <sup>e</sup>	-	-
595 nm  Wavelength	Unmounted LEDs	Pigtailed LEDs	LEDs in SMT Packages			Collimated LEDs for Microscopy (Item # Prefix <sup>a</sup> )		SOLIS-595C (700 mW) <sup>e</sup> High-Power LEDs for Microsocopy	Multi- Wavelength LED Source Options <sup>c</sup>	LED Arrays
	LEDs		LEDs in	(445 mW Min)  PCB- Mounted	(445 mW Min)  Heatsink-	LEDs for Microscopy (Item #	(8.7 mW)  Fiber- Coupled	(700 mW) <sup>e</sup> High-Power LEDs for	Wavelength LED Source	
Wavelength	LEDs Ds LED600L		LEDs in	(445 mW Min)  PCB- Mounted	(445 mW Min)  Heatsink-	LEDs for Microscopy (Item #	(8.7 mW)  Fiber- Coupled	(700 mW) <sup>e</sup> High-Power LEDs for	Wavelength LED Source	
Wavelength Single Color LE	LED600L (3 mW) LED610L		LEDs in SMT Packages	(445 mW Min)  PCB- Mounted	(445 mW Min)  Heatsink-	LEDs for Microscopy (Item # Prefix <sup>a</sup> )	Fiber-Coupled LEDsb	(700 mW) <sup>e</sup> High-Power LEDs for	Wavelength LED Source	
Wavelength Single Color LE 600 nm	LEDs  Ds  LED600L (3 mW)		LEDs in	(445 mW Min)  PCB- Mounted	(445 mW Min)  Heatsink-	LEDs for Microscopy (Item #	(8.7 mW)  Fiber- Coupled	(700 mW) <sup>e</sup> High-Power LEDs for Microsocopy	Wavelength LED Source Options <sup>c</sup> 4-	
Wavelength Single Color LE	LED600L (3 mW) LED610L		LEDs in SMT Packages	PCB-Mounted LEDs  M617D2 (600 mW Min) M617D3	- M617L3 (600 mW Min) M617L4	LEDs for Microscopy (Item # Prefixa)  -  M617L3 (230 mW) <sup>d</sup> M617L4	(8.7 mW)  Fiber- Coupled LEDs <sup>b</sup>	(700 mW) <sup>e</sup> High-Power LEDs for	Wavelength LED Source Optionsc  -  4- Wavelength Source	
Wavelength Single Color LE 600 nm	LED600L (3 mW) LED610L		LEDs in SMT Packages	PCB-Mounted LEDs  M617D2 (600 mW Min)	(445 mW Min)  Heatsink- Mounted LEDs  M617L3 (600 mW Min)	LEDs for Microscopy (Item # Prefixa)  -  M617L3 (230 mW) <sup>d</sup>	(8.7 mW)  Fiber- Coupled LEDs <sup>b</sup> -  -  M617F2	High-Power LEDs for Microsocopy  - SOLIS-617C (1.5 mW) <sup>e</sup>	Wavelength LED Source Options <sup>c</sup> -  4- Wavelength	
Wavelength Single Color LE 600 nm	LED600L (3 mW) LED610L		LEDs in SMT Packages	PCB-Mounted LEDs  M617D2 (600 mW Min) M617D3	- M617L3 (600 mW Min) M617L4	LEDs for Microscopy (Item # Prefixa)  -  M617L3 (230 mW) <sup>d</sup> M617L4	(8.7 mW)  Fiber- Coupled LEDs <sup>b</sup> -  -  M617F2	High-Power LEDs for Microsocopy	Wavelength LED Source Optionsc  -  4- Wavelength Source	
Wavelength  Single Color LE  600 nm  610 nm	LED600L (3 mW) LED610L (8 mW)		LEDs in SMT Packages	PCB-Mounted LEDs  M617D2 (600 mW Min) M617D3 (660 mW Min)	- Heatsink-Mounted LEDs  - M617L3 (600 mW Min)  M617L4 (660 mW Min)	LEDs for Microscopy (Item # Prefixa)  -  M617L3 (230 mW)d  M617L4 (280 mW)d	(8.7 mW)  Fiber-Coupled LEDsb  M617F2 (10.2 mW)	High-Power LEDs for Microsocopy  - SOLIS-617C (1.5 mW) <sup>e</sup> SOLIS-623C	Wavelength LED Source Options <sup>c</sup> -  -  4- Wavelength Source (210 mW)  -  Chrolis (490 mW)	
Wavelength  Single Color LE  600 nm  610 nm	LED600L (3 mW) LED610L		LEDs in SMT Packages	PCB-Mounted LEDs  M617D2 (600 mW Min) M617D3	- M617L3 (600 mW Min) M617L4	LEDs for Microscopy (Item # Prefixa)  -  -  M617L3 (230 mW)d  M617L4 (280 mW)d  -  M625L3	(8.7 mW)  Fiber- Coupled LEDs <sup>b</sup> -  -  M617F2	High-Power LEDs for Microsocopy  - SOLIS-617C (1.5 mW) <sup>e</sup> SOLIS-623C	Wavelength LED Source Optionsc  -  4- Wavelength Source (210 mW)  - Chrolis	
Wavelength  Single Color LE 600 nm 610 nm 617 nm	LED600L (3 mW) LED610L (8 mW)  - LED625L (12 mW)		LEDs in SMT Packages	PCB-Mounted LEDs	- M617L3 (600 mW Min) M617L4 (660 mW Min) - M625L4	LEDs for Microscopy (Item # Prefixa)	(8.7 mW)  Fiber- Coupled LEDsb  -  M617F2 (10.2 mW)  M625F1	High-Power LEDs for Microsocopy  - SOLIS-617C (1.5 mW) <sup>e</sup> SOLIS-623C	Vavelength LED Source Optionsc  -  -  4- Wavelength Source (210 mW)  -  Chrolis (490 mW)  4- Wavelength Source	
Wavelength  Single Color LE 600 nm 610 nm 617 nm 623 nm	LED600L (3 mW) LED610L (8 mW)  - LED625L (12 mW) LED631E		LEDs in SMT Packages	PCB-Mounted LEDs	- Heatsink-Mounted LEDs  M617L3 (600 mW Min)  M617L4 (660 mW Min)	LEDs for Microscopy (Item # Prefixa)	(8.7 mW)  Fiber-Coupled LEDsb  M617F2 (10.2 mW) - M625F1 (13.2 mW)	High-Power LEDs for Microsocopy  - SOLIS-617C (1.5 mW)e SOLIS-623C (3.8 W)e	Vavelength LED Source Optionsc  -  4- Wavelength Source (210 mW)  -  Chrolis (490 mW)  4- Wavelength Source (240 mW)	LIU630A
Wavelength  Single Color LE 600 nm 610 nm 617 nm 623 nm	LED600L (3 mW)  LED610L (8 mW)  -  LED625L (12 mW)  LED630L (16 mW)  LED631E (4 mW)  LED635L		LEDs in SMT Packages	PCB-Mounted LEDs	- Heatsink-Mounted LEDs  M617L3 (600 mW Min)  M617L4 (660 mW Min)	LEDs for Microscopy (Item # Prefixa)	(8.7 mW)  Fiber-Coupled LEDsb  M617F2 (10.2 mW) - M625F1 (13.2 mW)	High-Power LEDs for Microsocopy  - SOLIS-617C (1.5 mW)e SOLIS-623C (3.8 W)e	Vavelength LED Source Optionsc  -  4- Wavelength Source (210 mW)  -  Chrolis (490 mW)  4- Wavelength Source (240 mW)	LIU630A
Wavelength  Single Color LE 600 nm 610 nm 617 nm 623 nm 625 nm	LED600L (3 mW) LED610L (8 mW)  - LED625L (12 mW)  LED630L (16 mW) LED631E (4 mW)		LEDs in SMT Packages	PCB-Mounted LEDs	- Heatsink-Mounted LEDs  M617L3 (600 mW Min)  M617L4 (660 mW Min)	LEDs for Microscopy (Item # Prefixa)	(8.7 mW)  Fiber-Coupled LEDsb  M617F2 (10.2 mW) - M625F1 (13.2 mW)	High-Power LEDs for Microsocopy  - SOLIS-617C (1.5 mW)e SOLIS-623C (3.8 W)e	Vavelength LED Source Optionsc  -  4- Wavelength Source (210 mW)  -  Chrolis (490 mW)  4- Wavelength Source (240 mW)	LIU630A
Wavelength  Single Color LE 600 nm 610 nm 617 nm 623 nm 635 nm	LED600L (3 mW) LED610L (8 mW)  LED625L (12 mW)  LED630L (16 mW) LED631E (4 mW) LED635L (170 mW) LED630E		LEDs in SMT Packages	PCB-Mounted LEDs	- Heatsink-Mounted LEDs  M617L3 (600 mW Min)  M617L4 (660 mW Min)	LEDs for Microscopy (Item # Prefixa)	(8.7 mW)  Fiber-Coupled LEDsb  M617F2 (10.2 mW) - M625F1 (13.2 mW)	High-Power LEDs for Microsocopy  - SOLIS-617C (1.5 mW)e SOLIS-623C (3.8 W)e	Vavelength LED Source Optionsc  -  4- Wavelength Source (210 mW)  -  Chrolis (490 mW)  4- Wavelength Source (240 mW)	LIU630A
Wavelength  Single Color LE 600 nm 610 nm 617 nm 623 nm 635 nm 639 nm	LED600L (3 mW)  LED610L (8 mW)  -  LED625L (12 mW)  LED630L (16 mW)  LED631E (4 mW)  LED635L (170 mW)  LED630E (7.2 mW)  LED645L	LEDs	LEDs in SMT Packages	PCB-Mounted LEDs	- Heatsink-Mounted LEDs  M617L3 (600 mW Min)  M617L4 (660 mW Min)	LEDs for Microscopy (Item # Prefixa)  -  M617L3 (230 mW)d  M617L4 (280 mW)d  -  M625L3 (270 mW)d  M625L4 (490 mW)d	(8.7 mW)  Fiber-Coupled LEDsb  M617F2 (10.2 mW) - M625F1 (13.2 mW)	(700 mW) <sup>e</sup> High-Power LEDs for Microsocopy  -  SOLIS-617C (1.5 mW) <sup>e</sup> SOLIS-623C (3.8 W) <sup>e</sup> -  -  -	Wavelength LED Source Optionsc  -  4- Wavelength Source (210 mW)  -  Chrolis (490 mW)  4- Wavelength Source (240 mW)  -	LIU630A

	(12 mW)									
680 nm	LED680L (8 mW)	-	-	M680D2 (180 mW Min)	M680L4 (180 mW Min)	-	M680F3 (2.7 mW)	-	-	-
700 nm	-	EP700S04 (5 mW Min) EP700S10 (30 mW Min)	-	M700D2 (80 mW Min)	M700L4 (80 mW Min)	-	M700F3 (1.7 mW)	-	-	-
730 nm	-	-	-	M730D3 (540 mW Min)	M730L5 (540 mW Min)	M730L4 (165 mW) <sup>d</sup>	-	-	-	-
740 nm	-	-	-	-	-	-	M740F2 (6.0 mW)	SOLIS-740C (2.0 W) <sup>e</sup>	-	-
750 nm	LED750L (18 mW)	-	-	-	-	-	-	-	-	-
760 nm	LED760L (24 mW)	-	-	-	-	-	-	-	-	-
770 nm	(22 mW)	-	-	-	-	-	-	-	-	-
780 nm	LED780E (18 mW) LED780L (22 mW)	-	-	M780D2 (200 mW Min) M780D3 (800 mW Min)	M780L3 (200 mW Min) M780LP1 (800 mW Min)	M780L3 (130 mW) <sup>d</sup>	M780F2 (7.5 mW)	-	Chrolis (40 mW)	LIU780A (315 mW)
800 nm	LED800L (20 mW)	-	-	-	-	-	-	-	-	-
810 nm	LED810L (22 mW)	EP810S04 (16 mW Min) EP810S10 (90 mW Min)	-	M810D2 (325 mW Min) M810D3 (363 mW Min)	M810L3 (325 mW Min) M810L4 (363 mW Min)	M810L3 (210 mW) <sup>d</sup>	M810F2 (6.5 mW)	-	-	-
830 nm	LED830L (22 mW)	-	-	-	-	-	-	-	-	-
840 nm	LED840L (22 mW)	-	-	-	-	-	-	-	-	-
850 nm	LED851L (13 mW)	-	-	M850D2 (900 mW Min) M850D3	M850L3 (900 mW Min) M850LP1	M850L3 (330 mW) <sup>d</sup>	M850F2 (13.4 mW)	SOLIS-850C (2.7 W) <sup>e</sup>	-	LIU850A (322 mW)
870 nm	LED870E (22 mW) LED870L	-	-	(1400 mW)	(1400 mW Min)	-	-	-	-	-
880 nm	(24 mW)	-	_	M880D2	M880L3	-	M880F2	-	-	-
890 nm	LED890L (12 mW)	-	-	(300 mW Min)	(300 mW Min)	-	(3.4 mW)	-	-	-
910 nm	LED910L (10 mW) LED910E (12 mW)	-	-	-	-	-	-	-	-	-
930 nm	LED930L (15 mW)	-	-	-	-	-	-	-	-	-
940 nm	LED940E (18 mW)	-	-	M940D2 (800 mW Min)	M940L3 (800 mW Min)	M940L3 (320 mW) <sup>d</sup>	M940F3 (14.2 mW)	SOLIS-940C (2.5 W) <sup>e</sup>	-	-
970 nm	LED970L (5 mW)	-	-	M970D3 (600 mW Min)	M970L4 (600 mW Min)	-	M970F3 (8.1 mW)	-	-	-
Wavelength	Unmounted LEDs	Pigtailed LEDs	LEDs in SMT Packages	PCB- Mounted LEDs	Heatsink- Mounted LEDs	Collimated LEDs for Microscopy (Item # Prefix <sup>a</sup> )	Fiber- Coupled LEDs <sup>b</sup>	High-Power LEDs for Microsocopy	Multi- Wavelength LED Source Options <sup>c</sup>	LED Arrays
Single Color LE	Ds									
1050 nm	LED1050E (2.5 mW) LED1050L	-	-	M1050D1 (50 mW Min) M1050D3	M1050L2 (50 mW Min) M1050L4	-	- M1050F3	-	-	-
1070 nm	(4 mW) LED1070L (4 mW) LED1070E (7.5 mW)	-	-	(160 mW Min)	(160 mW Min)	-	(3 mW)		-	-
1085 nm	LED1085L (5 mW)	-	-	-	-	-	-	-	-	-
1200 nm	LED1200E (2.5 mW) LED1200L (5 mW)	-	-	M1200D2 (30 mW Min)	M1200L3 (30 mW Min)	-	-	-	-	-
1300 nm	LED1300E (2 mW) LED1300L (3.5 mW)	-	-	M1300D2 (25 mW Min)	M1300L3 (25 mW Min)	-	-	-	-	-
	LED1450E									

1450 nm	(2 mW)	_	_	M1450D2	M1450L3	_	_	_	_	_
	LED1450L (5 mW)			(31 mW Min)	(31 mW Min)					
1550 nm	LED1550E (2 mW) LED1550L (4 mW)	-	-	M1550D2 (31 mW Min)	M1550L3 (31 mW Min)	-	-	-	-	-
1600 nm	LED1600L (2 mW)	-	-	-	-	-	-	-	-	-
1650 nm	LED1600P (1.2 mW)	-	-	M1650D2 (13 mW)	M1650L4 (13 mW)	-	-	-	-	-
1750 nm	LED1700P (1.2 mW Quasi-CW, 30 mW Pulsed)	-	-	-	-	-	-	-	-	-
1850 nm	LED1800P (0.9 mW Quasi-CW, 20 mW Pulsed)	-	-	-	-	-	-	-	-	-
1950 nm	LED1900P (1.0 mW Quasi-CW, 25 mW Pulsed)	-	-	-	-	-	-	-	-	-
2050 nm	LED2050P (1.1 mW Quasi-CW, 28 mW Pulsed)	-	-	-	-	-	-	-	-	-
2350 nm	LED2350P (0.8 mW Quasi-CW, 16 mW Pulsed)	-	-	-	-	-	-	-	-	-
4200 nm	LED4300P (0.03 mW Quasi-CW, 0.2 mW Pulsed)	-	-	-	-	-	-	-	-	-
	LED4600P									
4500 nm	(0.006 mW Quasi-CW, 0.12 mW Pulsed)	-	-	-	-	-	-	-	-	-
4500 nm	Quasi-CW, 0.12 mW	- Pigtailed LEDs	LEDs in SMT Packages	PCB- Mounted LEDs	- Heatsink- Mounted LEDs	Collimated LEDs for Microscopy (Item #	Fiber- Coupled LEDs <sup>b</sup>	High-Power LEDs for Microsocopy	Multi- Wavelength LED Source Options <sup>c</sup>	LED Arrays
	Quasi-CW, 0.12 mW Pulsed) Unmounted LEDs	LEDs	SMT	Mounted		LEDs for Microscopy	Coupled	LEDs for	Wavelength LED Source	
Wavelength	Quasi-CW, 0.12 mW Pulsed) Unmounted LEDs	LEDs	SMT	Mounted		LEDs for Microscopy (Item #	Coupled	LEDs for	Wavelength LED Source	
Multi-Color, Bro	Quasi-CW, 0.12 mW Pulsed) Unmounted LEDs	LEDs	SMT	Mounted LEDs	Mounted LEDs  MPRP1L4	LEDs for Microscopy (Item #	Coupled	LEDs for	Wavelength LED Source	
Wavelength  Multi-Color, Bro 455 nm (12.5%9) and 640 nm	Quasi-CW, 0.12 mW Pulsed)  Unmounted LEDs  LEDGR (0.09 mW and 0.19 mW)  LEDRY (0.09 mW and 0.19 mW)	LEDs	SMT	Mounted LEDs	Mounted LEDs  MPRP1L4	LEDs for Microscopy (Item #	Coupled	LEDs for	Wavelength LED Source	
Multi-Color, Bro 455 nm (12.5%9) and 640 nm 572 nm and 625 nm	Unmounted LEDs  Unmounted LEDs  LEDGR (0.09 mW and 0.19 mW)  LEDRY (0.09 mW and 0.19 cm)  LEDRGBE (5.8 mW, 6.2 mW, and 3.1 mW)	LEDs	SMT	Mounted LEDs	Mounted LEDs  MPRP1L4	LEDs for Microscopy (Item #	Coupled	LEDs for	Wavelength LED Source	
Multi-Color, Brown (12.5%9) and 640 nm 572 nm and 625 nm 588 nm and 617 nm 467.5 nm, and 627.5 nm (White)	Unmounted LEDs  LEDGR (0.09 mW) and 0.19 mW)  LEDRY (0.09 mW and 0.19 mW)  LEDRGBE (5.8 mW, 6.2 mW,	LEDs	SMT	Mounted LEDs  MPRP1D2 (275 mW Min)  -  -	MPRP1L4 (275 mW Min)	LEDs for Microscopy (Item #		LEDs for	Wavelength LED Source	
Wavelength  Multi-Color, Bro 455 nm (12.5%9) and 640 nm  572 nm and 625 nm  588 nm and 617 nm  467.5 nm, 525 nm, and 627.5 nm	Quasi-CW, 0.12 mW Pulsed)  Unmounted LEDs  LEDGR (0.09 mW and 0.19 mW)  LEDRY (0.09 mW and 0.19 c) LEDRGBE (5.8 mW, 6.2 mW, and 3.1 mW)  LEDWE-15 (13 mW)  LEDW7E (15.0 mW)  LEDW25E	LEDs	SMT	Mounted LEDs	Mounted LEDs  MPRP1L4	LEDs for Microscopy (Item #	Coupled	LEDs for	Wavelength LED Source	
Wavelength  Multi-Color, Bro 455 nm (12.5%9) and 640 nm  572 nm and 625 nm  588 nm and 617 nm  467.5 nm, 525 nm, and 627.5 nm (White)	Quasi-CW, 0.12 mW Pulsed)  Unmounted LEDs  LEDGR (0.09 mW and 0.19 mW)  LEDRY (0.09 mW and 0.19 c) LEDRGBE (5.8 mW, 6.2 mW, and 3.1 mW)  LEDWE-15 (13 mW)  LEDW7E (15.0 mW)  LEDW25E	LEDs	SMT	Mounted LEDs  MPRP1D2 (275 mW Min)  -  -  MBB1D1	MPRP1L4 (275 mW Min)  -  -  MBB1L3	LEDs for Microscopy (Item #	MBB1F1	LEDs for	Wavelength LED Source	
Wavelength  Multi-Color, Bro 455 nm (12.5%9) and 640 nm  572 nm and 625 nm  588 nm and 617 nm  467.5 nm, 525 nm, and 627.5 nm (White)	Quasi-CW, 0.12 mW Pulsed)  Unmounted LEDs  LEDGR (0.09 mW and 0.19 mW)  LEDRY (0.09 mW and 0.19 c) LEDRGBE (5.8 mW, 6.2 mW, and 3.1 mW)  LEDWE-15 (13 mW)  LEDW7E (15.0 mW)  LEDW25E	LEDs	SMT	Mounted LEDs  MPRP1D2 (275 mW Min)  -  -  MBB1D1 (70 mW Min)  MCWHD2	MPRP1L4 (275 mW Min)  -  -  MBB1L3 (70 mW Min)  MCWHL6	LEDs for Microscopy (Item # Prefixª)  MCWHL5	MBB1F1	LEDs for	Wavelength LED Source	
Multi-Color, Bro 455 nm (12.5% <sup>9</sup> ) and 640 nm 572 nm and 625 nm 588 nm and 617 nm 467.5 nm, 525 nm, and 627.5 nm (White) 470 - 850 nm (Broadband)	Quasi-CW, 0.12 mW Pulsed)  Unmounted LEDs  LEDGR (0.09 mW and 0.19 mW)  LEDRY (0.09 mW and 0.19 c) LEDRGBE (5.8 mW, 6.2 mW, and 3.1 mW)  LEDWE-15 (13 mW)  LEDW7E (15.0 mW)  LEDW25E	LEDs	SMT	Mounted LEDs  MPRP1D2 (275 mW Min)  -  -  MBB1D1 (70 mW Min)  MCWHD2 (800 mW Min)  MCWHD4	MPRP1L4 (275 mW Min)  -  -  MBB1L3 (70 mW Min)  MCWHL6 (990 mW Min)  MCWHLP1	LEDs for Microscopy (Item # Prefixa)  -  -  -  MCWHL5 (440 mW)f MCWHL6	MBB1F1	LEDs for Microsocopy  SOLIS-1C	Wavelength LED Source	

(Cold White)	-	-	-	-	-	-	(21.5 mW)	-	-	-
5000 K (Cold White)	-	-	LEDSW50 (110 mW)	_	-	-	-	-	-	-
4600 - 9000 K (Cold White)	-	-	-	-	-	-	-	-	-	LIUCWHA (250 mW)
4000 K (Warm White	-	-	LEDSW40 (115 mW)	-	-	-	MWWHF2 (16.3 mW)	-	-	-
3000 K (Warm White)	-	-	LEDSW30 (100 mW)		MWWHL4 (570 mW Min) MWWHLP1 (2000 mW Min)	-	-	SOLIS-2C (3.2 W) <sup>e</sup>	-	-
5700 K (Day Light White)	-	-	-	-	-	-	-	SOLIS-3C (3.5 W)	-	-

- a. These Collimated LEDs are compatible with the standard and epi-illumination ports on the following microscopes: Olympus BX/IX (Item # Suffix: -C1), Leica DMI (Item # Suffix: -C2), Zeiss Axioskop (Item # Suffix: -C4), and Nikon Eclipse (Bayonet Mount, Item # Suffix: -C5).
- b. Typical power when used with MM Fiber with Ø400 µm core, 0.39 NA.
- c. Our Multi-Wavelength LED Sources are available with select combinations of the LEDs at these wavelengths.
- d. Typical power for LEDs with the Leica DMI collimation package (Item # Suffix: -C2).
- e. Minimum power for the collimated output of these LEDs. The collimation lens is installed with each LED.
- f. Typical power for LEDs with the Olympus BX and IX collimation package (Item # Suffix: -C1).
- g. Percentage of LED intensity that emits in the blue portion of the spectrum, from 400 nm to 525 nm.

#### Hide Deep UV LEDs (265 - 340 nm)

#### Deep UV LEDs (265 - 340 nm)

Please note that our deep UV LEDs radiate intense UV light during operation. Precautions must be taken to prevent looking directly at the UV light, and UV light protective glasses must be worn to avoid eye damage. Exposure of the skin and other body parts to UV light should be avoided.

	Nominal	LED Output Power <sup>b,c</sup>		Bandwidth	Irradiance	Maximum	Forward	Viewing Angle		МСРСВ
Item #	Wavelength <sup>a,b</sup>	Minimum	Typical	(FWHM)	(Typical) <sup>d</sup>	Current (CW)	Voltage <sup>c</sup>	(Full Angle at Half Max)	Emitter Size	Thickness
M265D2	265 nm	10 mW	12 mW	11 nm	-	350 mA	6.8 V	130°	1 mm x 1 mm	2.4 mm
M265D3	265 nm	24 mW	35 mW	6.8 nm	0.47 μW/mm <sup>2</sup>	350 mA	6.0 V	120°	3.5 mm x 3.5 mm	1.6 mm
M275D2	300 nm	45 mW	80 mW	11 nm	0.8 µW/mm <sup>2</sup>	700 mA	7.3 V	118°	2 mm x 2 mm	1.6 mm
M285D3	300 nm	50 mW	70 mW	13 nm	0.7 μW/mm <sup>2</sup>	500 mA	5.9 V	120°	1 mm x 1 mm	1.6 mm
M300D3	300 nm	26 mW	32 mW	20 nm	0.3 μW/mm <sup>2</sup>	350 mA	8.0 V	130°	1 mm x 1 mm	1.6 mm
M340D3	340 nm	53 mW	60 mW	11 nm	2.22 µW/mm <sup>2</sup>	700 mA	4.6 V	110°	1 mm x 1 mm	2.4 mm

- a. Click on the wavelength to view a typical spectrum for the LED.
- b. Due to variations in the manufacturing process and operating parameters such as temperature and current, the actual spectral output of any given
- c. LED will vary. Output plots and nominal wavelength specs are only intended to be used as a guideline.
- d. When Driven at the Maximum Current
- e. Irradiance is measured at a distance of 200 mm from the LED.

Part Number	Description	Price	Availability
M265D2	265 nm, 10 mW (Min) LED on Metal-Core PCB, 350 mA	\$1,228.20	Today
M265D3	265 nm, 24 mW (Min) LED on Metal-Core PCB, 350 mA	\$760.00	Today
M275D2	275 nm, 45 mW (Min) LED on Metal-Core PCB, 700 mA	\$238.70	Today
M285D3	285 nm, 50 mW (Min) LED on Metal-Core PCB, 500 mA	\$843.42	Today
M300D3	300 nm, 26 mW (Min) LED on Metal-Core PCB, 350 mA	\$365.75	Today
M340D3	340 nm, 53 mW (Min) LED on Metal-Core PCB, 700 mA	\$202.35	Today

#### Hide UV LEDs (365 - 405 nm)

#### UV LEDs (365 - 405 nm)

Please note that our UV LEDs radiate intense UV light during operation. Precautions must be taken to prevent looking directly at the UV light, and UV light protective glasses must be worn to avoid eye damage. Exposure of the skin and other body parts to UV light should be avoided.

	Nominal	LED Output Power <sup>b,c</sup>		Bandwidth	Irradiance	Maximum Current	Forward	Viewing Angle (Full Angle		мсрсв
Item #	Wavelength <sup>a,b</sup>	Minimum	Typical	(FWHM)	(Typical) <sup>d</sup>	(CW)	Voltage <sup>c</sup>	at Half Max)	Emitter Size	Thickness
M365D1	365 nm	190 mW	360 mW	7.5 nm	8.9 µW/mm <sup>2</sup>	700 mA	4.4 V	120°	1 mm x 1 mm	1.6 mm
M365D2	365 nm	1150 mW	1400 mW	9 nm	17.6 μW/mm <sup>2</sup>	1700 mA	4.0 V	120°	1.4 mm x 1.4 mm	2.4 mm
M375D4	375 nm	1270 mW	1540 mW	9 nm	19.2 μW/mm <sup>2</sup>	1400 mA	3.6 V	130°	1 mm x 1 mm	2.4 mm
M385D1	385 nm	270 mW	430 mW	10 nm	11.8 µW/mm <sup>2</sup>	700 mA	4.3 V	120°	1 mm x 1 mm	1.6 mm
M385D2	385 nm	1650 mW	1830 mW	12 nm	23.3 μW/mm <sup>2</sup>	1700 mA	3.9 V	120°	1.4 mm x 1.4 mm	2.4 mm
M395D3	395 nm	400 mW	535 mW	16 nm	6.7 µW/mm <sup>2</sup>	500 mA	4.5 V	126°	1 mm x 1 mm	2.4 mm
M405D2	405 nm	1500 mW	1700 mW	12 nm	24.6 μW/mm <sup>2</sup>	1400 mA	3.45 V	120°	1.4 mm x 1.4 mm	2.5 mm

a. Click on the wavelength to view a typical spectrum for the LED.

- b. Due to variations in the manufacturing process and operating parameters such as temperature and current, the actual spectral output of any given LED will vary. Output plots and nominal wavelength specs are only intended to be used as a guideline.
- c. When Driven at the Maximum Current
- d. Irradiance is measured at a distance of 200 mm from the LED.

Part Number	Description	Price	Availability
M365D1	365 nm, 190 mW (Min) LED on Metal-Core PCB, 700 mA	\$164.48	Today
M365D2	365 nm, 1150 mW (Min) LED on Metal-Core PCB, 1700 mA	\$202.35	Today
M375D4	375 nm, 1270 mW (Min) LED on Metal-Core PCB, 1400 mA	\$58.35	Today
M385D1	385 nm, 270 mW (Min) LED on Metal-Core PCB, 700 mA	\$164.48	Today
M385D2	385 nm, 1650 mW (Min) LED on Metal-Core PCB, 1700 mA	\$202.35	Today
M395D3	395 nm, 400 mW (Min) LED on Metal-Core PCB, 500 mA	\$136.35	Today
M405D2	405 nm, 1500 mW (Min) LED on Metal-Core PCB, 1400 mA	\$202.35	Today

#### Hide Single-Color Cold Visible LEDs (415 - 565 nm)

#### Single-Color Cold Visible LEDs (415 - 565 nm)

Please note that the 415 nm (violet) LED radiates intense UV light during operation. Precautions must be taken to prevent looking directly at the UV light, and UV light protective glasses must be worn to avoid eye damage. Exposure of the skin and other body parts to the UV light should be avoided.

	Nominal	LED Outpu	ıt Power <sup>b,d</sup>	B 1 1 1 1 1 1	Irradiance	Maximum	Forward	Viewing Angle		морор
Item #	Wavelength <sup>a,b,c</sup>	Minimum	Typical	Bandwidth (FWHM)	(Typical) <sup>e</sup>	Current (CW)	Voltage <sup>d</sup>	(Full Angle at Half Max)	Emitter Size	MCPCB Thickness
M415D2	415 nm	1640 mW	1940 mW	14 nm	19.5 μW/mm <sup>2</sup>	2000 mA	3.15 V	138°	1.4 mm x 1.4 mm	2.4 mm
M430D2	430 nm	490 mW	600 mW	15 nm	35.3 μW/mm <sup>2</sup>	500 mA	3.8 V	22°	1 mm x 1 mm	2.4 mm
M450D3	450 nm	1850 mW	2100 mW	18 nm	35.6 μW/mm <sup>2</sup>	2000 mA	3.5 V	120°	1.5 mm x 1.5 mm	1.6 mm
M455D3	455 nm	1150 mW	1445 mW	18 nm	32 μW/mm <sup>2</sup>	1000 mA	3.25 V	80°	1 mm x 1 mm	1.6 mm
M470D2	470 nm	650 mW	710 mW	25 nm	21.9 μW/mm <sup>2</sup>	1000 mA	3.2 V	80°	1 mm x 1 mm	1.6 mm
M470D3	470 nm	760 mW	965 mW	26 nm	19.9 μW/mm <sup>2</sup>	1000 mA	3.2 V	80°	1 mm x 1 mm	1.6 mm
M490D3	490 nm	205 mW	240 mW	26 nm	2.5 µW/mm <sup>2</sup>	350 mA	3.8 V	128°	1 mm x 1 mm	2.4 mm
M505D2	505 nm	400 mW	440 mW	30 nm	11.1 μW/mm <sup>2</sup>	1000 mA	3.3 V	80°	1 mm x 1 mm	1.6 mm
M505D3	505 nm	400 mW	520 mW	37 nm	5.94 μW/mm <sup>2</sup>	1000 mA	3.5 V	130°	1 mm x 1 mm	1.6 mm
M530D2	530 nm	350 mW	370 mW	33 nm	9.5 μW/mm <sup>2</sup>	1000 mA	3.2 V	80°	1 mm x 1 mm	1.6 mm
M530D3	530 nm	370 mW	480 mW	35 nm	9.46 μW/mm <sup>2</sup>	1000 mA	3.6 V	80°	1 mm x 1 mm	1.6 mm
MINTD3	554 nm	650 mW	815 mW	-	12.4 μW/mm <sup>2</sup>	1225 mA	3.5 V	120°	1 mm x 1 mm	2.4 mm
M565D2 <sup>f</sup>	565 nm	880 mW	979 mW	104 nm	11.7 µW/mm <sup>2</sup>	1000 mA	3.1 V (Max)	125°	1 mm x 1 mm	1.6 mm

- a. Click on the wavelength to view a typical spectrum for the LED.
- b. Due to variations in the manufacturing process and operating parameters such as temperature and current, the actual spectral output of any given LED will vary. Output plots and nominal wavelength specs are only intended to be used as a guideline.
- c. The nominal wavelength indicates the wavelength at which the LED appears brightest to the human eye. The nominal wavelength for visible LEDs may not correspond to the peak wavelength as measured by a spectrometer.
- d. When Driven at the Maximum Current
- e. Irradiance is measured at a distance of 200 mm from the LED.
- f. This LED is phosphor-converted and may not turn off completely when modulated above 10 kHz at duty cycles below 50%.

Part Number	Description	Price	Availability
M415D2	415 nm, 1640 mW (Min) LED on Metal-Core PCB, 2000 mA	\$74.26	Today
M430D2	430 nm, 490 mW (Min) LED on Metal-Core PCB, 500 mA	\$58.35	5-8 Days
M450D3	450 nm, 1850 mW (Min) LED on Metal-Core PCB, 2000 mA	\$69.79	Today
M455D3	455 nm, 1150 mW (Min) LED on Metal-Core PCB, 1000 mA	\$74.13	Today
M470D2	470 nm, 650 mW (Min) LED on Metal-Core PCB, 1000 mA	\$57.68	5-8 Days
M470D3	470 nm, 760 mW (Min) LED on Metal-Core PCB, 1000 mA	\$74.13	Today
M490D3	490 nm, 205 mW (Min) LED on Metal-Core PCB, 350 mA	\$77.37	Today
M505D2	505 nm, 440 mW (Typ.) LED on Metal-Core PCB, 1000 mA	\$57.68	Today
M505D3	505 nm, 520 mW (Typ.) LED on Metal-Core PCB, 1000 mA	\$74.13	Today
M530D2	530 nm, 350 mW (Min) LED on Metal-Core PCB, 1000 mA	\$57.68	Today
M530D3	530 nm, 370 mW (Min) LED on Metal-Core PCB, 1000 mA	\$74.13	Today
MINTD3	554 nm, 650 mW (Min) on Metal-Core PCB, 1225 mA	\$123.60	Today
M565D2	565 nm, 880 mW (Min) LED on Metal-Core PCB, 1000 mA	\$62.76	Today

#### Hide Single-Color Warm Visible LEDs (590 - 730 nm)

## Single-Color Warm Visible LEDs (590 - 730 nm)

	Nominal	LED Output Power <sup>b,d</sup>		Bandwidth	Irradiance	Maximum Current	Forward	Viewing Angle (Full Angle		МСРСВ
Item #	Wavelength <sup>a,b,c</sup>	Minimum	Typical	(FWHM)	(Typical) <sup>e</sup>	(CW)	Voltaged	at Half Max)	Emitter Size	Thickness
M590D2	590 nm	160 mW	170 mW	18 nm	5.3 μW/mm <sup>2</sup>	1000 mA	2.2 V	80°	1 mm x 1 mm	1.6 mm
M590D3	590 nm	230 mW	300 mW	15 nm	6.0 µW/mm <sup>2</sup>	1000 mA	2.5 V	80°	1 mm x 1 mm	1.6 mm
M595D2 <sup>f</sup>	595 nm	445 mW	502 mW	80 nm	6.9 µW/mm <sup>2</sup>	700 mA	3.05 V	125°	1 mm x 1 mm	1.6 mm

M617D2	617 nm	600 mW	650 mW	18 nm	15.7 μW/mm <sup>2</sup>	1000 mA	2.2 V	80°	1 mm x 1 mm	1.6 mm
M617D3	617 nm	660 mW	860 mW	16 nm	19.86 μW/mm <sup>2</sup>	1000 mA	2.6 V	80°	1 mm x 1 mm	1.6 mm
M625D3	625 nm	700 mW	920 mW	17 nm	21.9 µW/mm <sup>2</sup>	1000 mA	2.5 V	80°	1 mm x 1 mm	1.6 mm
M660D2	660 nm	940 mW	1050 mW	20 nm	20.88 μW/mm <sup>2</sup>	1200 mA	2.6 V	120°	1.5 mm x 1.5 mm	1.6 mm
M680D2	680 nm	180 mW	210 mW	22 nm	14.5 μW/mm <sup>2</sup>	600 mA	2.5 V	18°	1 mm x 1 mm	2.4 mm
M700D2	700 nm	80 mW	125 mW	20 nm	1.0 μW/mm <sup>2</sup>	500 mA	2.7 V	128°	1 mm x 1 mm	2.4 mm
M730D3	730 nm	540 mW	680 mW	40 nm	13.1 μW/mm <sup>2</sup>	1000 mA	2.9 V	80°	1 mm x 1 mm	1.6 mm

- a. Click on the wavelength to view a typical spectrum for the LED.
- b. Due to variations in the manufacturing process and operating parameters such as temperature and current, the actual spectral output of any given LED will vary. Output plots and nominal wavelength specs are only intended to be used as a guideline.
- c. The nominal wavelength indicates the wavelength at which the LED appears brightest to the human eye. The nominal wavelength for visible LEDs may not correspond to the peak wavelength as measured by a spectrometer.
- d. When Driven at the Maximum Current
- e. Irradiance is measured at a distance of 200 mm from the LED.
- f. This LED is phosphor-converted and may not turn off completely when modulated above 10 kHz at duty cycles below 50%.

Part Number	Description	Price	Availability
M590D2	590 nm, 160 mW (Min) LED on Metal-Core PCB, 1000 mA	\$44.29	Lead Time
M590D3	590 nm, 230 mW (Min) on Metal-Core PCB, 1000 mA	\$67.98	Today
M595D2	595 nm, 445 mW (Min) LED on Metal-Core PCB, 700 mA	\$62.76	Today
M617D2	617 nm, 600 mW (Min) LED on Metal-Core PCB, 1000 mA	\$44.29	Today
M617D3	617 nm, 660 mW (Min) LED on Metal-Core PCB, 1000 mA	\$72.10	Today
M625D3	625 nm, 700 mW (Min) LED on Metal-Core PCB, 1000 mA	\$72.10	Today
M660D2	660 nm, 940 mW (Min) LED on Metal-Core PCB, 1200 mA	\$69.79	Today
M680D2	Customer Inspired! 680 nm, 180 mW (Min) LED on Metal-Core PCB, 600 mA	\$82.78	Today
M700D2	700 nm, 80 mW (Min) LED on Metal-Core PCB, 500 mA	\$82.78	Today
M730D3	730 nm, 540 mW (Min) on Metal-Core PCB, 1000 mA	\$77.25	Today

#### Hide IR LEDs (780 - 1650 nm)

#### IR LEDs (780 - 1650 nm)

		LED O				Maximum		Viewing Angle (Full Angle		
Item #	Nominal Wavelength <sup>a,b</sup>	Minimum	Typical	Bandwidth (FWHM)	Irradiance (Typical) <sup>d</sup>	Current (CW)	Forward Voltage <sup>c</sup>	at Half Max)	Emitter Size	MCPCB Thickness
M780D2	780 nm	200 mW	300 mW	28 nm	47.3 μW/mm <sup>2</sup>	800 mA	2.0 V	20°	1 mm x 1 mm	2.4 mm
M780D3	780 nm	800 mW	950 mW	30 nm	13.3 μW/mm <sup>2</sup>	800 mA	7.8 V	120°	Ø3 mm (3 Emitters)	1.6 mm
M810D2	810 nm	325 mW	375 mW	25 nm	61.8 µW/mm <sup>2</sup>	500 mA	3.6 V	20°	1 mm x 1 mm	1.6 mm
M810D3	810 nm	363 mW	542 mW	32 nm	23.7 μW/mm <sup>2</sup>	1000 mA	3.55 V	80°	1 mm x 1 mm	2.4 mm
M850D2	850 nm	900 mW	1100 mW	30 nm	22.9 μW/mm <sup>2</sup>	1200 mA	2.95 V	90°	1 mm x 1 mm	1.6 mm
M850D3	850 nm	1400 mW	1600 mW	30 nm	19.4 μW/mm <sup>2</sup>	1500 mA	3.85 V	150°	1 mm x 1 mm	1.6 mm
M880D2	880 nm	300 mW	350 mW	50 nm	5.6 μW/mm <sup>2</sup>	1000 mA	1.7 V	132°	1 mm x 1 mm	2.4 mm
M940D2	940 nm	800 mW	1000 mW	37 nm	19.1 μW/mm <sup>2</sup>	1000 mA	2.75 V	90°	1 mm x 1 mm	1.6 mm
M970D3	970 nm	600 mW	720 mW	60 nm	7.4 µW/mm <sup>2</sup>	1000 mA	1.9 V	130°	1 mm x 1 mm	2.4 mm
M1050D1	1050 nm	50 mW	70 mW	60 nm	1.9 µW/mm <sup>2</sup>	700 mA	1.5 V	120°	1 mm x 1 mm	2.4 mm
M1050D3	1050 nm	160 mW	210 mW	37 nm	3.7 µW/mm <sup>2</sup>	600 mA	1.4 V	128°	1 mm x 1 mm	2.4 mm
M1200D2	1200 nm	30 mW	35 mW	80 nm	0.7 μW/mm <sup>2</sup>	700 mA	1.4 V	134°	1 mm x 1 mm	2.4 mm
M1300D2	1300 nm	25 mW	30 mW	80 nm	0.6 μW/mm <sup>2</sup>	500 mA	1.4 V	134°	1 mm x 1 mm	2.4 mm
M1450D2	1450 nm	31 mW	36 mW	80 nm	0.4 μW/mm <sup>2</sup>	700 mA	1.15 V	136°	1 mm x 1 mm	2.4 mm
M1550D2	1550 nm	31 mW	36 mW	102 nm	0.5 μW/mm <sup>2</sup>	1000 mA	1.35 V	136°	1 mm x 1 mm	2.4 mm
M1650D2	1650 nm	13 mW	16 mW	120 nm	1.2 μW/mm <sup>2</sup>	600 mA	1.1 V	20°	1 mm x 1 mm	2.4 mm

- a. Click on the wavelength to view a typical spectrum for the LED.
- b. Due to variations in the manufacturing process and operating parameters such as temperature and current, the actual spectral output of any given LED will vary. Output plots and nominal wavelength specs are only intended to be used as a guideline.
- c. When Driven at the Maximum Current
- d. Irradiance is measured at a distance of 200 mm from the LED.

Part Number	Description	Price	Availability
M780D2	780 nm, 200 mW (Min) LED on Metal-Core PCB, 800 mA	\$62.76	Today
M780D3	780 nm, 800 mW (Min) LED on Metal-Core PCB, 800 mA	\$112.54	Today
M810D2	810 nm, 325 mW (Min) LED on Metal-Core PCB, 500 mA	\$67.63	Today
M810D3	810 nm, 363 mW (Min) LED on Metal-Core PCB, 1000 mA	\$85.00	Today
M850D2	850 nm, 900 mW (Min) LED on Metal-Core PCB, 1200 mA	\$62.76	Today
M850D3	850 nm, 1400 mW (Min) LED on Metal-Core PCB, 1500 mA	\$122.28	Today
M880D2	880 nm, 300 mW (Min) LED on Metal-Core PCB, 1000 mA	\$62.76	Today
M940D2	940 nm, 800 mW (Min) LED on Metal-Core PCB, 1000 mA	\$62.76	Today

M970D3	970 nm, 600 mW (Min) LED on Metal-Core PCB, 1000 mA	\$79.57	5-8 Days
M1050D1	1050 nm, 50 mW (Min) LED on Metal-Core PCB, 700 mA	\$74.13	Today
M1050D3	1050 nm, 160 mW (Min) LED on Metal-Core PCB, 600 mA	\$177.17	Today
M1200D2	Customer Inspired! 1200 nm, 30 mW (Min) LED on Metal-Core PCB, 700 mA	\$136.35	Today
M1300D2	Customer Inspired! 1300 nm, 25 mW (Min) LED on Metal-Core PCB, 500 mA	\$136.35	Today
M1450D2	1450 nm, 31 mW (Min) LED on Metal-Core PCB, 700 mA	\$136.35	Today
M1550D2	Customer Inspired! 1550 nm, 31 mW (Min) LED on Metal-Core PCB, 1000 mA	\$136.35	Today
M1650D2	1650 nm, 13 mW (Min) LED on Metal-Core PCB, 600 mA	\$190.96	Today

#### Hide Purple LED (455 nm / 640 nm)

#### Purple LED (455 nm / 640 nm)

Our dual-peak LED was designed for applications requiring illumination in both red and blue portions of the spectrum, such as horticulture. This purple LED features dual peaks at 455 nm and 640 nm, respectively, to stimulate photosynthesis (see graph to compare the absorption peaks of photosynthesis pigments with the LED spectrum). The LED was designed to maintain the red/blue ratio of the emission spectrum over its lifetime to provide high uniformity of plant growth.

		LED O	•			Maximum		Viewing Angle (Full Angle		
Item #	Nominal Wavelength <sup>a,b</sup>	Minimum	Typical	Bandwidth (FWHM)	Irradiance (Typical) <sup>d</sup>	Current (CW)	Forward Voltage <sup>c</sup>	at Half Max)	Emitter Size	MCPCB Thickness
MPRP1D2	455 nm (12.5% <sup>f</sup> ) / 640 nm	275 mW	325 mW	N/A	3.7 µW/mm <sup>2</sup>	300 mA	3.1 V	115°	1 mm x 2 mm	1.6 mm

- a. Click on the wavelength to view a typical spectrum for the LED.
- b. Due to variations in the manufacturing process and operating parameters such as temperature and current, the actual spectral output of any given LED will vary. Output plots and nominal wavelength specs are only intended to be used as a guideline.
- c. When Driven at the Maximum Current
- d. Irradiance is measured at a distance of 200 mm from the LED.
- e. This LED is phosphor-converted and may not turn off completely when modulated above 10 kHz at duty cycles below 50%.
- f. Percentage of LED intensity that emits in the blue portion of the spectrum, from 400 nm to 525 nm. Click on the wavelength for details.

Part Number	Description	Price	Availability
MPRP1D2	455 nm (12.5%) / 640 nm, 275 mW (Min) LED on Metal-Core PCB, 300 mA	\$43.50	Today

#### Hide White LEDs (400 - 700 nm Wavelength Range)

## White LEDs (400 - 700 nm Wavelength Range)

Our warm, neutral, and cold white LEDs feature broad spectra that span several hundred nanometers. The difference in appearance among these LEDs can be described using the correlated color temperature, which indicates that the LEDs color appearance is similar to a black body radiator at that temperature. In general, warm white LEDs offer a spectrum similar to a tungsten source, while cold white LEDs have a stronger blue component to the spectrum; neutral white LEDs provide a more even illumination spectrum over the visible range than warm white or cold white LEDs. Cold white LEDs are more suited for fluorescence microscopy applications or cameras with white balancing, because of a higher intensity at most wavelengths compared to warm white LEDs. Neutral white LEDs are ideal for horticultural applications.

		LED O	•					Viewing Angle		
Item#	Nominal Wavelength <sup>a,b</sup>	Minimum	Typical	Bandwidth (FWHM)	Irradiance (Typical) <sup>d</sup>	Maximum Current (CW)	Forward Voltage <sup>c</sup>	(Full Angle at Half Max)	Emitter Size	MCPCB Thickness
MWWHD3e	3000 K <sup>f</sup>	2000 mW	2300 mW	N/A	37.0 μW/mm2	700 mA	11.7 V	125°	3.5 mm x 3.5 mm	1.6 mm
MNWHD2 <sup>e</sup>	4900 K <sup>f</sup>	740 mW	880 mW	N/A	7.7 µW/mm <sup>2</sup>	1225 mA	2.9 V	150°	1 mm x 1 mm	2.4 mm
MCWHD2e	6500 K <sup>f</sup>	800 mW	840 mW	N/A	24.8 μW/mm <sup>2</sup>	1000 mA	3.2 V	80°	1 mm x 1 mm	1.6 mm
MCWHD4e	6500 K <sup>f</sup>	990 mW	1430 mW	N/A	25.0 μW/mm <sup>2</sup>	1200 mA	2.8 V	120°	1 mm x 1 mm	2.4 mm
MCWHD3e	6500 K <sup>f</sup>	2350 mW	2700 mW	N/A	41.3 µW/mm <sup>2</sup>	700 mA	11.7 V	125°	3.5 mm x 3.5 mm	1.6 mm

- a. Click on the wavelength to view a typical spectrum for the LED.
- b. Due to variations in the manufacturing process and operating parameters such as temperature and current, the actual spectral output of any given LED will vary. Output plots and nominal wavelength specs are only intended to be used as a guideline.
- c. When Driven at the Maximum Current
- d. Irradiance is measured at a distance of 200 mm from the LED.
- $e. \ This \ LED \ is \ phosphor-converted \ and \ may \ not \ turn \ off \ completely \ when \ modulated \ above \ 10 \ kHz \ at \ duty \ cycles \ below \ 50\%.$
- f. Correlated Color Temperature

Part Number	Description	Price	Availability
MWWHD3	3000 K, 2000 mW (Min) LED on Metal-Core PCB, 700 mA	\$82.78	Today
MNWHD2	4900 K, 740 mW (Min) LED on Metal-Core PCB, 1225 mA	\$47.74	Today
MCWHD2	6500 K, 800 mW (Min) LED on Metal-Core PCB, 1000 mA	\$57.08	Today
MCWHD4	6500 K, 990 mW (Min) LED on Metal-Core PCB, 1200 mA	\$62.00	Today
MCWHD3	6500 K, 2350 mW (Min) LED on Metal-Core PCB, 700 mA	\$82.78	Today

#### **Broadband LED (470 - 850 nm)**

The MBB1D1 broadband LED has been designed to have a relatively flat spectral emission over a wide wavelength range. Its FWHM bandwidth ranges from 500 nm to 780 nm, while the 10 dB bandwidth ranges between 470 nm and 850 nm.

	Nominal	LED O		Bandwidth	Irradiance	Maximum Current	Forward	Viewing Angle (Full Angle		мсрсв
Item #	Wavelength <sup>a,b</sup>	Minimum	Typical	(FWHM)	(Typical) <sup>d</sup>	(CW)	Voltage <sup>c</sup>	at Half Max)	Emitter Size	Thickness
MBB1D1 <sup>e</sup>	470 - 850 nm <sup>f</sup>	70 mW	80 mW	280 nm	12.5 μW/mm <sup>2</sup>	500 mA	3.6 V	120°	1 mm x 1 mm	1.6 mm

- a. Click on the wavelength to view a typical spectrum for the LED.
- b. Due to variations in the manufacturing process and operating parameters such as temperature and current, the actual spectral output of any given LED will vary. Output plots and nominal wavelength specs are only intended to be used as a guideline.
- c. When Driven at the Maximum Current
- d. Irradiance is measured at a distance of 200 mm from the LED.
- e. The LED may not turn off completely when modulated at frequencies above 1 kHz with a duty cycle of 50%, as the broadband emission is produced by optically stimulating emission from phosphor. For modulation at frequencies above 1 kHz, the duty cycle may be reduced. For example, 10 kHz modulation is attainable with a duty cycle of 5%
- f. 10 dB Bandwidth

Part Number	Description	Price	Availability
MBB1D1	Broadband (470 - 850 nm), 70 mW (Min) LED on Metal-Core PCB, 500 mA	\$404.71	5-8 Days

#### Hide LED Connection Cable

#### **LED Connection Cable**

- 4-Pin M8 Connector on One Side
- 4 Bare Wires on Other Side
- 2 m Long, 24 AWG Wires

The 4-Pin M8 connection cable can be used to connect the LEDs on metal-core PCBs to the following Thorlabs LED drivers: LEDD1B, DC2100, DC4100, and DC4104 (the latter two require the DC4100-HUB).



#### Pin Connections

The diagram above shows the male connector for use with the above Thorlabs LED drivers. The connector is a standard M8x1 sensor circular connector. Pins 1 and 2 are the connection to the LED. Please note that the bare PCB board LEDs shown on this page do not include an EEPROM like our mounted LEDs; hence pins 3 and 4 should not be connected. Also, note that the pin connection diagram shown here may not be valid for third-party LED drivers.

For customers using their own power supplies, we also offer a female 4-pin M8 connector cable (item # CON8ML-4).

Description	Price	Availability
nnection Cable, 2 m, M8 Connector, 4 Wires	\$17.21	Today
n	111 (211	100 100

