

DCC3260C - December 09, 2019

Item # DCC3260C was discontinued on December 09, 2019. For informational purposes, this is a copy of the website content at that time and is valid only for the stated product.

CMOS CAMERAS: USB 2.0 AND USB 3.0

- ► Color, Monochrome, or NIR Sensors
- ► Versions with Global Shutter and Trigger Available
- ► 1.3 Megapixels or 2.3 Megapixels

USB 2.0 or USB 3.0 for Fast Data Acquisition




DCC1645CPowered via USB 2.0 Cable



USB 2.0 with Trigger Input

USB 3.0 with Trigger Input



GUI and Software Package Included



DCC3260M High-Resolution

OVERVIEW

Features

- Easy to Use in a Wide Range of Applications from Microscopy to Monitoring
- · Two Sensor Resolutions Available:
 - 1.3 Megapixel (1280 x 1024 Pixels) Monochrome, Color, and NIR CMOS Sensors
 - 2.3 Megapixel (1920 x 1200 Pixels or 1936 x 1216 Pixels)
 Monochrome and Color CMOS Sensors
- · Available with Global Shutter and External Trigger
- ThorCam[™] Software for Windows[®] 7 and 10 Operating Systems
- · SDK and Programming Interfaces Provide Support for:
 - C, C++, C#, and Visual Basic .NET APIs
 - Python API for CS235MU and CS235CU Cameras
 - $\bullet~$ LabVIEW, MATLAB, and $\mu\text{Manager Third-Party Software}$

These compact, lightweight CMOS cameras are available with either a monochrome (M models), color (C models), or NIR (N model) sensor. They can be used in a wide

Compatibility of the C-Mount CMOS Cameras with Thorlabs' SM1 internal or external threadings. Our CS-Mount Cameras feature the same compatibility.

SM1 Thread Compatibility

SM1

ND Filter

C-Mount

range of applications from microscopy to monitoring. Our CMOS cameras offer a full-frame resolution of 1280 x 1024 pixels, 1920 x 1200 pixels, or 1936 x 1216 pixels. All camera series are controlled and powered via a standard 5 V USB 2.0 or 3.0 port.

The DCC1545M and DCC1645C compact CMOS cameras have an electronic rolling shutter and their small footprints make them ideal for applications where space is a premium. The DCC1240 and DCC3240 high-sensitivity CMOS cameras include CMOS sensors that allow for switching between rolling and global shutter mode, offer a considerably higher dynamic range, and include an input for an external trigger. Finally, the CS235xU and DCC3260 CMOS cameras have a 2.3 megapixel resolution sensor, very low read noise of <7 e⁻ and also include an input for external triggering. The CS235xU CMOS cameras offer improved thermal management, reduced dark current, lower trigger latency, and added optomechanical compatibility compared to the DCC2360 cameras.

A brief comparison of the features available in each model is presented in the table below. For a detailed list of specifications, see the Specs tab.

For quantitative applications requiring low noise, high quantum efficiency cameras, consider our Quantalux[®] sCMOS and Kiralux™ CMOS Cameras.

USB and Trigger Cables

For the DCC1240 cameras, optional CAB-DCU-T1 and CAB-DCU-T2 USB and trigger cables allow one to use the additional trigger input and output ports (T1 and T2) of these cameras together with the USB 2.0 connection. The exposure and readout/transfer events of the camera can be initiated via the input trigger, and external events like strobe lights can be triggered by the camera using the output trigger. The CAB-DCU-T3 GPIO cable can be used with the USB 3.0 cameras as an additional means of connecting and triggering peripheral devices. The trigger configuration (i.e., the source of the input trigger and the timing for the output trigger) can be set via the provided software or the LabVIEW drivers.

Software

Each camera also comes with ThorCam, our Windows-compatible GUI software package. Standard drivers like Direct Show (WDM) and .NET are provided and offer support for LabVIEW. An extensive SDK is available. The C/C++ drivers can additionally be imported to Matlab using MEX files.

Item #	DCC1545M	DCC1645C	DCC1240M	DCC1240C	DCC3240M	DCC3240C	DCC3240N	CS235MU	CS235CU	DCC3260M	DCC3260C
Resolution	n 1.3 Megapixels (1280 x 1024)					2.3 Megapixels 2.3 Megapixe (1920 x 1200) (1936 x 121					
Sensor	Monochrome	Color	Monochrome	Color	Monochrome	Color	NIR	Monochrome Color Monochrome Co			Color
Exposure Mode	Rolling Shutter Global and Rolling Shutter					Global Shutter					
Interface and Included Cable	USB 2.0						USB 3.0				
Input/Output Trigger	No Yes			es	Yes						

SPECS

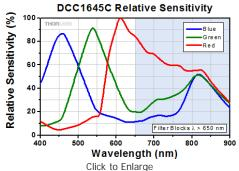
Item # ^a	DCC1545M	DCC1645C	DCC1240M	DCC1240C	DCC3240M	DCC3240N	DCC3240C	CS235MU	CS235CU	DCC3260M	DCC3260C
Sensor Type	Monochrome	Color	Monochrome	Color	Monochrome	NIR Monochrome	Color	Monochrome	Color	Monochrome	Color
Effective Number of Pixels (Horizontal x Vertical)	1280 x 1024					1920 x 1200 1936 x 1216 Pixels			16 Pixels		
Imaging Area (Horizontal x Vertical)	6.66 mm x 5.32 mm	4.61 mm x 3.69 mm	6.78 mm x	5.43 mm	6.7	8 mm x 5.43 m	nm	11.251 mm x 7.032 mm 11.340 mm x 7.130 mm			∢ 7.130 mm
Pixel Size	5.2 μm, Square	3.6 µm, Square	5.3 μm,	Square	Ę	5.3 µm, Square)	5.86 μm, Square			
Optical Format	1/2"	1/3"	1/1.	8"		1/1.8"		1/1.2"			
Max Frame Rate	25 fps	24.9 fps	25.8 fps (Fre 24.7 fps (Tri	,		fps (Freerun M fps (Trigger M		39.7 fps 41.0 fps			fps
ADC ^b Resolution	8 B	its	8 B	its	10 Bits (8 Bit	s if Connected	to USB 2.0)	12 B	its	12 Bits (Connected to	
Sensor Shutter Type	Rolling	Shutter	Global and Ro	olling Shutter	Globa	I and Rolling S	hutter	Global Shutter			
Peak Quantum Efficiency ^c	55%	N/A	62%	45%	62%	65%	45%	78% N/A 78%		70%	
Read Noise	<25 e ⁻	RMS	<30 e ⁻	RMS		<30 e ⁻ RMS		<7 e ⁻ RMS			
Exposure Time	0.037 ms ^d - 983 ms ^e	0.037 ms ^d - 10.122 s ^e	0.009 ms	^d - 2 s ^e	0.	.009 ms ^d - 2 s	е	0.034 ms to 1 ~0.020 ms Ir		0.033 ms	^d - 30 s ^e

Pixel Clock Speed	5 - 43 MHz	5 - 40 MHz	7 - 35	MHz		5 - 85 MHz		99 M	Hz	30 - 118	8 MHz	
Vertical and Horizontal Hardware Binning	Not Av	ailable	Horizontal	, Vertical	Ho	orizontal, Vertic	al	1 x 1 to 16 x 16	1 x 1	Not Available		
Region of Interest (ROI)	4 x 32 Pixel 1280 Pixels,		4 x 16 Pixel: 1280 Pixels,		4 x 16 Pixe	ls to 1024 x 12 Rectangular	280 Pixels,	92 x 4 Pixels 1200 Pixels, F			2 x 96 Pixels to 1216 x 1936 Pixels, Rectangular	
Lens Mount	CS-M	ount ^f	C-Mo	ount		C-Mount			C-M	lount		
Mounting Features	1/4"-20 Tap, 8-32 (M4) T Deep w/	ap, 6.5 mm Included	8-32 Tap, 5 M4 Tap, 5 r		1/4"-20 Tap, 6 mm Deep ^g 8-32 (M4) Tap, 6.5 mm Deep w/ Included Adapters		Post Mountir	Two 1/4"-20 Taps for Post Mounting, 30 mm Cage Compatible 1/4"-20 Tap, 6 mm 8-32 (M4) Tap, 6 Deep w/ Include Adapters		ap, 6.5 mm		
Removable Optic	Uncoated Glass Filter (D263)	IR Filter D263 w/ HQ Coating	Uncoated Glass (D263)	IR Filter D263 w/ HQ Coating	Uncoated Glass (D263)	Uncoated Glass (D263)	IR Filter D263 w/ HQ Coating	Window, R _{avg} < 0.5% per Surface (400 - 700 nm)	IR Blocking Filter	Uncoated Glass (D263)	IR Filter D263 w/ HQ Coating	
Interface		USE	2.0		USB 3.0 ^h		USB	3.0	USB	3.0 ^h		
Power Consumption	0.5 - 1.0 W	0.3 - 0.8 W	0.3 - 0).7 W		1.3 W ⁱ		3.25 W @ 39 Sensor		1.4 - 2.4 W		
Ambient Operating Temperature			23 to 1	122 °F (-5 to	50 °C)			50 to 104 °F 40 °C) Conden	(Non-	23 to 122 °F (-5 to 50 °C)		
Storage Temperature			-4 to 1	40 °F (-20 to	60 °C)			32 to 131 °F °C)		-4 to 140 °F	`	

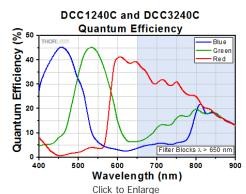
- ad the specified performance is valid when using a computer with the recommended specifications listed on the Software tab.
- àÉADC = Analog-to-Digital Converter
- & Rease see the Graphs tab for more information.
- å ERequires maximum pixel clock frequency.
- ^ÉRequires minimum pixel clock frequency.
- ÆPlease note that CS-Mount and C-Mount lens mounts both use 1.00"-32 threads but feature different flange-to-sensor distances.
- * Be careful not to thread a screw longer than the depth of the tap into the camera housing, as this could lead to damage.
- @A USB 2.0 connection can be used, but will significantly decrease the frame rate and will be limited to 8-bit depth operation.
- Æ he power consumption depends on the sensor model and the pixel clock setting.

GRAPHS

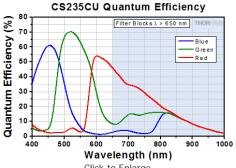
Graphs of the camera response as a function of wavelength are presented here as a comparison between the different camera lines available on this page. Individual sensitivity curves are provided in the tables below.



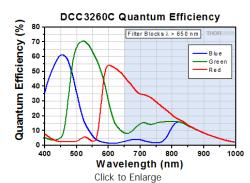
The shaded blue region above 650 nm represents wavelengths blocked by a built-in IR shortpass filter.



The shaded blue region above 650 nm represents wavelengths blocked by a built-in IR shortpass filter.

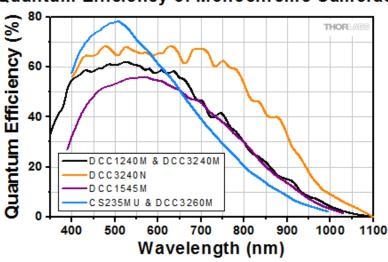


Click to Enlarge
The shaded blue region above 650 nm represents wavelengths blocked by a built-in IR shortpass filter.



The shaded blue region above 650 nm represents wavelengths blocked by a built-in IR shortpass filter.

Quantum Efficiency of Monochrome Cameras



Click to Enlarge

SHIPPING LIST

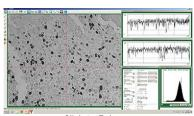
	Components Included with CMOS Cameras							
Item #	Cable	Lens Mounting Adapters	Post Mounting Adapters	Other Accessories				
DCC1545M		CS-Mount to External SM1						
DCC1645C	USB 2.0	CS-Mount to Internal SM1 CS-Mount to C-Mount (Unanodized)	8-32 and M4 Thread Adapters					
DCC1240M	USB 2.0	C-Mount to External SM1	_	Software CD with Manual				
DCC1240C	000 2.0	C-Mount to Internal SM1		Quick Start Guide				
DCC3240M								
DCC3240C	USB 3.0	-	8-32 and M4 Thread Adapters					
DCC3240N								
CS235MU				Software CD with Manual				
CS235CU	USB 3.0	-	-	Quick Start Guide Wrench to Loosen Optical Assembly (Item # SPW502) Manual Download Information Card Lens Mount Dust Cap				
DCC3260M	USB 3.0		8-32 and M4 Thread Adapters	Software CD with Manual				
DCC3260C	000 0.0		0 02 and M- Thread Adapters	Quick Start Guide				

ThorCam[™]

Software

Version 3.3.1

Click the button below to visit the ThorCam software page.



Click to Enlarge ThorCam Graphical User Interface (GUI)



ThorCam is a powerful image acquisition software package that is designed for use with our cameras on 32- and 64-bit Windows® 7 or 10 systems. This intuitive, easy-to-use graphical interface provides camera control as well as the ability to acquire and play back images. Single image capture and image sequences are supported. Application programming interfaces (APIs) and a software development kit (SDK) are included for the development of custom applications by OEMs and developers. The SDK provides easy integration with a wide variety of programming languages, such as C, C++, C#, and Visual Basic .NET. Support for third-party software packages, such as LabVIEW, MATLAB, and µManager is available.

Δ

Compact USB 2.0 CMOS Cameras



- Click to Enlarge
- Color and Monochrome Versions Available
- Electronic Rolling Shutter
- USB 2.0 Connection in an Ultra-Compact Housing
- ▶ 25 fps in Freerun Mode and over 200 fps with Limited Area of Interest
- ▶ Ships with USB 2.0 Cable

The DCC1545M and DCC1645C CMOS cameras operate with only a rolling shutter and feature an ultra-compact dustproof housing. Frame rates up to 250 fps are possible with a limited area of interest and sufficient light conditions. The small footprint and mini USB 2.0 connector at the side of the housing allow usage in setups where space is at a premium.

These cameras feature a CS-mount lens mounting thread. To equip any of our C-mount camera lenses, the included CML05 CS-mount to C-mount extension adapter is required to ensure that the sensor is in the focal plane of the camera lens.

In addition, the DCC1545M and DCC1645C cameras are also shipped with CS-mount to SM1 internal and CS-mount to SM1 external thread adapters. Additional compatible adapters are available at the bottom of the page. Two 1/4"-20 screw adapters are also included to allow the camera housing to be post mounted using 8-32 or M4 standard screws. Please note that larger lenses may need to be supported independently of the camera.

Our color CMOS cameras have an IR shortpass filter that cuts off transmission above 650 nm. Removing the filter will expose the CMOS sensor to the environment, which could result in dust entering the camera and causing the performance to deteriorate. For those who are very familiar with cameras and sensors, it is possible to change the filter yourself in a cleanroom environment. If you are not comfortable performing this procedure, please send the camera to

Item #	DCC1545M	DCC1645C			
CMOS Sensor Type	Monochrome	Color			
Sensitivity Graph		XX			
Exposure Mode	Rolling S	Shutter			
Read Out Mode	Progressi	ve Scan			
Resolution	1280 x 102	24 Pixels			
Optical Sensor Format	1/2"	1/3"			
Pixel Clock Range ^a	5 - 43 MHz	5 - 40 MHz			
Frame Rate, Freerun Mode ^b	25 fps				
Trigger Input	None				
Lens Mounting Thread	CS-Mount (1.00"-3	2, 6.3 mm Deep) ^c			
Post Mounting Thread	1/4"-20 Tap, 7 mm Deep ^d				
Dimensions (H x W x D)	48.6 mm x 44 n (1.91" x 1.7	// 2011 111111			
Weight	0.07 lbs	(32 g)			
	CS-Mount to External SM1,				
Included Adapters	CS-Mount to Internal SM1, CS-Mount to C-Mount ^e ,				
	1/4"-20 to 8-32, a	<i>'</i>			

- add pends on the PC hardware used.
- à ERequires maximum pixel clock frequency.
- &\(\vec{\text{P}}\)Please note that CS-Mount and C-Mount lens mounts both use 1.00"-32 threads but feature different flange-to-sensor distances.
- ^ÉThe included CS to C-Mount adapter is not anodized. The black anodized CML05 adapter is available as a replacement or substitute.

Thorlabs where our skilled technicians have the tools to safely remove the filter without damaging the camera. Contact technical support for assistance.

These cameras are compatible with our C-Mount Camera Lenses and High-Magnification Zoom Lenses using the included CS to C-mount adapter. Our standard lenses include fixed focal lengths from 3.5 mm to 75 mm with maximum apertures of up to f/0.95, as well as an 18 - 108 mm focal length, f/2.5 zoom lens. Our high-magnification zoom lenses are a modular system that features magnifications from 0.07 to 28.

Part Number	art Number Description		Availability
DCC1545M	USB 2.0 CMOS Camera, 1280 x 1024, Monochrome Sensor	\$387.92	Today
DCC1645C	USB 2.0 CMOS Camera, 1280 x 1024, Color Sensor	\$387.92	Today

Á

High-Sensitivity CMOS USB 2.0 Cameras with Global Shutter



Click to Enlarge Back of Camera with Input for External Trigger

- Color and Monochrome Versions
 Available
- Global and Rolling Shutter Mode
- USB 2.0 Port Provides Power and Computer Interface
- 25.8 fps in Freerun Mode and up to 98 fps with Limited Area of Interest
- Trigger Input
- ▶ Ships with USB 2.0 Cable

The DCC1240M monochrome and DCC1240C color high-sensitivity USB 2.0 CMOS cameras include CMOS sensors that allow for switching between rolling and global shutter mode, offer a high dynamic range and include an input for an external trigger. The cameras are controlled and powered via a USB 2.0 connection. These cameras can achieve frame rates up to 98 fps (reduced ROI).

Each camera is shipped with C-mount to internal SM1 and C-mount to external SM1 adapters (also sold separately below). Taps in the bottom of the camera allow for post mounting with 8-32 or M4 screws.

Our color CMOS cameras have an IR shortpass filter that cuts off transmission above 650 nm. Removing the filter will expose the CMOS sensor to the environment, which could result in dust entering the camera and causing the performance to deteriorate. For those who are very familiar with cameras and sensors, it is possible to change the filter yourself in a cleanroom environment. If you are not comfortable performing this procedure, please send the camera to Thorlabs where our skilled technicians have the tools to safely remove the filter without damaging the camera. Contact technical support for assistance.

Item #	DCC1240M	DCC1240C	
CMOS Sensor Type	Monochrome	Color	
Sensitivity Graph			
Exposure Mode	Global and Ro	olling Shutter	
Read Out Mode	Progressi	ve Scan	
Resolution	1280 x 10	24 Pixels	
Optical Sensor Format	1/1.8"		
Pixel Clock Range ^a	7 - 35 MHz		
Frame Rate, Freerun Mode ^b	25.8 fps		
Trigger Input	9-Pin, D-Sub	Connector	
Lens Mounting Thread	C-Mount (1.00"-32) ^c	
Post Mounting Threads	8-32 and M4 Tap	os, 5 mm Deep ^d	
Dimensions (H x W x D)	40.4 mm x 32.0 (1.59" x 1.2		
Weight	0.16 lbs	(74 g)	
Included Adapters	C-Mount to External SM1 and C-Mount to Internal SM1		

- ÆDepends on the PC hardware used.
- à Exequires maximum pixel clock frequency.
- &EPlease note that CS-Mount and C-Mount lens mounts both use 1.00"-32 threads but feature different flange-to-sensor distances.

These cameras are fully compatible with our C-Mount Camera Lenses and High-Magnification Zoom Lenses that are sold separately. Our standard lenses include fixed focal lengths from 3.5 mm to 75 mm with maximum apertures of up to f/0.95, as well as an 18 - 108 mm focal length, f/2.5 zoom lens. Our high-magnification zoom lenses are a modular system that features magnifications from 0.07 to 28.

Part Number	Description	Price	Availability
DCC1240M	Customer Inspired! High-Sensitivity USB 2.0 CMOS Camera, 1280 x 1024, Global Shutter, Monochrome Sensor	\$1,267.56	Today
DCC1240C	High-Sensitivity USB 2.0 CMOS Camera, 1280 x 1024, Global Shutter, Color Sensor	\$1,267.56	Today

Á

High-Sensitivity USB 3.0 CMOS Cameras with Global Shutter



- Click to Enlarge
- Color, Monochrome, and NIR Versions Available
- Global and Rolling Shutter Modes
- USB 3.0 and GPIO Ports
- ▶ 60 fps in Freerun Mode and Capable of 229 fps with Limited Area of Interest
- Trigger Input

Item #	DCC3240M	DCC3240C	DCC3240N		
CMOS Sensor Type	Monochrome	Color	NIR Monochrome		
Sensitivity Graph		∞			
Exposure Mode	Global and Rolling Shutter				
Read Out Mode	Progressive Scan				

Ships with USB 3.0 Cable

The DCC3240M monochrome, DCC3240C color, and DCC3240N NIR cameras have a USB 3.0 connection for improved performance. Compared to the DCC1240, the DCC3240 cameras are capable of faster frame rates (25.8 fps vs. 60.0 fps in Free Run Mode) and lower trigger delays (as low as 3 μs vs 20 μs). Each camera is powered via the USB port and also has two GPIOs (General Purpose I/O) that allow the camera to serve as a trigger for peripheral devices. Faster than the DCC1240 cameras, they can achieve a maximum frame rate of 229 fps (limited ROI).

The front apertures of these cameras feature an internal C-mount thread. The bottom of the housing has a 6 mm deep 1/4"-20 tap, so adapters are included for easy post mounting using either the 8-32 or M4 standard. These cameras can also be connected to SM1-Threaded Lens Tubes using the adapters sold at the bottom of this page.

Our color CMOS cameras have an IR shortpass filter that cuts off transmission above 650 nm. Removing the filter will expose the CMOS sensor to the environment, which could result in dust entering the camera and causing the performance to deteriorate. For those who are very familiar with cameras and sensors, it is possible to change the filter yourself in a cleanroom environment. If you are not

Resolution	1280 x 1024 Pixels		
Optical Sensor Format	1/1.8"		
Pixel Clock Range ^a	5 - 85 MHz		
Frame Rate, Freerun Mode ^b	60.0 fps		
Trigger Input	8-Pin, Hirose Connector		
Lens Mounting Thread	C-Mount (1.00"-32) ^c		
Post Mounting Thread	1/4"-20 Tap, 6 mm Deep ^d		
Dimensions w/ Adapter Plate (H x W x D)	35.0 mm x 29.0 mm x 46.4 mm (1.38" x 1.14" x 1.83")		
Weight	60 g (0.13 lbs) w/ Adapter Plate 43 g (0.09 lbs) w/o Adapter Plate		
Included Adapters	1/4"-20 to 8-32 and 1/4"-20 to M4		

- æ Depends on the PC hardware used.
- · à Exequires maximum pixel clock frequency.
- 8\(\text{\text{\text{P}}}\) lease note that CS-Mount and C-Mount lens mounts both use 1.00"-32 threads but feature different flange-to-sensor distances.

comfortable performing this procedure, please send the camera to Thorlabs where our skilled technicians have the tools to safely remove the filter without damaging the camera. Contact technical support for assistance.

These cameras are fully compatible with our C-Mount Camera Lenses and High-Magnification Zoom Lenses that are sold separately. Our standard lenses include fixed focal lengths from 3.5 mm to 75 mm with maximum apertures of up to f/0.95, as well as an 18 - 108 mm focal length, f/2.5 zoom lens. Our high-magnification zoom lenses are a modular system that features magnifications from 0.07 to 28.

Part Number	Description	Price	Availability
DCC3240M	High-Sensitivity USB 3.0 CMOS Camera, 1280 x 1024, Global Shutter, Monochrome Sensor	\$1,376.83	Today
DCC3240C	High-Sensitivity USB 3.0 CMOS Camera, 1280 x 1024, Global Shutter, Color Sensor	\$1,376.83	Today
DCC3240N	High-Sensitivity USB 3.0 CMOS Camera, 1280 x 1024, Global Shutter, NIR Sensor	\$1,715.58	Today

Á

Kiralux™ USB 3.0 CMOS Cameras with Global Shutter



Click to Enlarge
Four 4-40 tapped
holes allow 30 mm
Cage System
components to be
attached to the
camera. Pictured is our
CP13 Cage Plate with
C-Mount threading.

- Monochrome or Color CMOS 1920 x 1200 Pixel (2.3 Megapixel) Sensor
- Global Shutter
- <7.0 e⁻ RMS Read Noise
- USB 3.0 Interface
- 39.7 fps Max Frame Rate (Full Sensor)
- Triggered and Bulb Exposure Modes
- Ships with USB 3.0 Cable

The CS235MU monochrome and CS235CU color cameras have a USB 3.0 connection

for improved performance. Compared to the DCC3260M and DCC3260C cameras (sold below), these cameras are equipped with improved thermal management, reduced dark current, lower trigger latency, and added optomechanical compatibility. Included with each camera is our ThorCam software for use with Windows® 7 and 10 operating systems. We offer support for LabVIEW, MATLAB, Python, µManager, and .NET. Developers can leverage our fully featured API and SDK.

Each camera's aperture has SM1 (1.035"-40) threading for compatibility with Ø1" Lens Tubes; an adjustable C-Mount (1.000"-32) adapter is factory installed for out-of-the-box compatibility with many microscopes, machine vision camera lenses, and C-Mount extension

Item # ^a	CS235MU	CS235CU	
CMOS Sensor Type	Monochrome	Color	
Sensitivity Graph			
Exposure Mode	Global St	nutter	
Read Noise	<7.0 e ⁻ F	RMS	
Resolution	1920 x 1200 Pixels		
Optical Sensor Format	1/1.2" (13.4 mm Diagonal)		
Pixel Clock Speed	99 MHz		
Max Frame Rate	39.7 fps (Full Sensor)		
Trigger Input	12-Pin, Hirose	Connector	
Lens Mounting Thread	C-Mount (1.	00"-32) ^b	
Mounting Features	Two 1/4"-20 Taps for Post Mounting 30 mm Cage Compatible		
Dimensions (H x W x D)	47.6 mm x 60.3 mm x 76.7 mm (1.88" x 2.38" x 3.02")		
Weight	260 g (0.57 lbs)		

 am Please see the complete specifications at the full web presentation. The specified performance is valid when using a computer with the recommended specifications tubes. The monochrome camera features a clear window, while the color camera features an IR blocking filter. Each optic can be removed and replaced with another Ø25 mm or Ø1" optic up to 1.27 mm thick when using the camera's C-mount adapter. Without this adapter, the maximum filter thickness is 4.4 mm.

listed on the Software tab on the full web presentation page.

• à APPlease note that CS-Mount and C-Mount lens mounts both use 1.00"-32 threads but feature different flange-to-sensor distances.

Four 4-40 tapped holes provide compatibility with our 30 mm cage system. Two 1/4"-20 tapped holes on opposite sides of the housing are compatible with imperial Ø1" pedestal or pillar posts. The combination of flexible mounting options and compact size makes these cameras the ideal choice for integrating into home-built imaging systems as well as those based on commercial microscopes.

CS235MU Kiralux™ 2.3 Megapixel Monochrome CMOS Camera, USB 3.0 Interface \$1,749.97 Today CS235CU Kiralux™ 2.3 Megapixel Color CMOS Camera, USB 3.0 Interface \$1.749.97 Today	Part Number Description		Price	Availability
CS235CU Kiralux™ 2.3 Megapixel Color CMOS Camera, USB 3.0 Interface \$1.749.97 Today	CS235MU	Kiralux™ 2.3 Megapixel Monochrome CMOS Camera, USB 3.0 Interface	\$1,749.97	Today
V., 1000	CS235CU Kiralux™ 2.3 Megapixel Color CMOS Camera, USB 3.0 Interface		\$1,749.97	Today



HD-Resolution, Low-Noise USB 3.0 CMOS Cameras with Global Shutter



- Color and Monochrome Versions Available
- Global Shutter Exposure Mode
- Very Low Read Noise: <7 e⁻
- USB 3.0 and GPIO Ports
- 41.0 fps in Freerun Mode
- Trigger Input
- Ships with USB 3.0 Cable

The DCC3260M monochrome and DCC3260C color cameras have a USB 3.0 connection for improved performance. Compared to the DCC1240 and DCC3240 cameras, these cameras are equipped with a high-resolution 2.3 megapixel Sony IMX249 CMOS sensor (1936 $\rm x$ 1216 pixels resolution) with an 11.340 mm x 7.130 mm active sensor area. Each camera is powered via the USB port and also has two GPIOs (General Purpose I/O) that allow the camera to serve as a trigger for peripheral devices. At the highest resolution, these cameras operate at 41 fps, faster than video-rate cameras.

The front aperture of each camera features an internal C-mount thread. The bottom of the housing has a 6 mm deep 1/4"-20 tap, so adapters are included for easy post mounting using either the 8-32 or M4 standard. These cameras can also be connected to SM1-Threaded Lens Tubes using the adapters sold at the bottom of this page.

Our color CMOS cameras have an IR shortpass filter that cuts off transmission above 650 nm. Removing the filter will expose the CMOS sensor to the environment, which could result in dust entering the camera and causing the performance to deteriorate. For those who are very familiar with cameras and sensors, it is possible to change the filter yourself in a cleanroom environment. If you are not comfortable performing this procedure, please send the camera to Thorlabs where our skilled The DCC3260M and DCC3260C cameras will be retired when technicians have the tools to safely remove the filter without damaging the

These cameras are fully compatible with most of our C-Mount Camera Lenses and High-Magnification Zoom Lenses that are sold separately. Prior to

stock is depleted. If you require these parts for line production, please contact our OEM Team. As potential replacements, camera. Contact technical support for assistance. please see our CS235MU and CS235CU cameras.

Item #	DCC3260M	DCC3260C
Sensor Type	Monochrome	Color
Sensitivity Graph		
Exposure Mode	Global S	Shutter
Read Out Mode	Progressi	ve Scan
Resolution	1936 x 12	16 Pixels
Optical Sensor Format 1/1.2"		2"
Pixel Clock Range ^a	30 - 118 MHz	
Frame Rate, Freerun Mode ^b	41.0 fps	
Trigger Input	8-Pin, Hirose	e Connector
Lens Mounting Thread	C-Mount (1.00"-32) ^c	
Post Mounting Thread	1/4"-20 Tap, 6	6 mm Deep ^d
Dimensions w/ Adapter Plate (H x W x D)	35.0 mm x 29.0 mm x 42.6 mm (1.38" x 1.14" x 1.67")	
Weight	60 g (0.13 lbs) w/ Adapter Plate 52 g (0.11 lbs) w/o Adapter Plate	
Included Adapters	1/4"-20 to 8-32 and 1/4"-20 to M4	

- æ Depends on the PC hardware used.
- à Exequires maximum pixel clock frequency.
- 8EPlease note that CS-Mount and C-Mount lens mounts both use 1.00"-32 threads but feature different flange-to-sensor distances.
- å Be careful not to thread a screw longer than the depth of the tap into the camera housing, as this could lead to damage.



purchasing the desired camera lens, please contact Tech Support to verify compatibility with your camera. Our standard lenses include fixed focal lengths from 3.5 mm to 75 mm with maximum apertures of up to f/0.95, as well as an 18 - 108 mm focal length, f/2.5 zoom lens. Our high-magnification zoom lenses are a modular system that features magnifications from 0.07 - 28.

Thorlabs also offers Kiralux™ 2.3 MP CMOS Cameras with improved thermal management, reduced dark current, lower trigger latency, and added optomechanical compatibility.

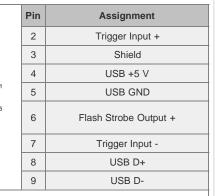
Part Number	Description	Price	Availability

DCC3260M	High-Resolution USB 3.0 CMOS Camera, 1936 x 1216, Global Shutter, Monochrome Sensor	\$1,830.05	5-8 Days
DCC3260C	High-Resolution USB 3.0 CMOS Camera, 1936 x 1216, Global Shutter, Color Sensor	\$1,830.05	5-8 Days

ΔÁ

USB and Trigger Cables for DCC Series Cameras

Item #	CAB-DCU-T1		
	Connector Device Side	Micro Sub-D, 90° Angled	
	Connector PC Side	USB 2.0 A Male	
	USB Standard	Hi-Speed USB2.0	
	Trigger In (Bare Wire)	х	
Click to	Flash & Digital Out (Bare Wire)	х	
Enlarge	Wire Gauge USB	24AWG/2C and 28AWG/1PR	
	Shielding	Double Shielded 80 °C 30 V	
	Length	3 m	



Item #	CAB-DCU-T2		
	Connector Device Side	Micro Sub-D, Straight	
	Connector PC Side	USB 2.0 A Male	
	USB Standard	Hi-Speed USB2.0	
	Trigger In (Bare Wire) x		
Click to	Flash & Digital Out (Bare Wire)	-	
Enlarge	Wire Gauge USB	24AWG/2C and 28AWG/1PR	
	Shielding	Double Shielded 80 °C 30 V	
	Length	3 m	



	Pin	Assignment
2 Trigg		Trigger Input +
	3	Shield
	4	USB +5 V
	5	USB GND
	6	Not Connected
	7	Trigger Input -
	8	USB D+
	9	USB D-

Item #		CAB-DCU-T3
	Connector Device Side	Hirose HR25-7TP-8S
	End Opposite Connectors	Tinned End of Wires
	Function	GPIO
	Trigger In (Bare Wire)	yes
	Flash & Digital Out (Bare Wire)	yes
Click to Enlarge	Cable Type	Shielded High-Flexible Control Cable 8 x 0.1 mm, Ø4.9 mm
	Shielding	Single Shielded
	Length	2 m



	Pin Assignment		
	2	Flash Output ^a	
	3	GPIO 1, 3.3 V LVCMOS	
	4	Trigger Input ^a -	
	5	Flash Output ^a +	
	6	GPIO 2, 3.3 V LVCMOS	
7		Trigger Input ^a +	
	8	Output Supply Voltage, 5 V (100 mA)	
	9	N/A	

- \overrightarrow{a} hese pins are opto-decoupled inside the camera to protect against high or incorrect voltages.

Part Number	Description	Price	Availability
CAB-DCU-T1	Customer Inspired! USB and Trigger Cable (In/Out) for DCU Series and DCC1240 Cameras, 3 m	\$145.33	Today
CAB-DCU-T2	Customer Inspired! USB and Trigger Cable (In Only) for DCU Series and DCC1240 Cameras, 3 m	\$85.23	Today
CAB-DCU-T3	Trigger and I/O Cable, Hirose 25, for DCC3240, DCC3260, WFS30 and WFS40, 2 m	\$103.81	Today

Optional Accessories for Kiralux™ USB 3.0 CMOS Cameras



Click to Enlarge

These optional accessories allow for easy use of the auxiliary port of our compact scientific (Quantalux® sCMOS & Kiralux™ CMOS) or scientific CCD cameras. These items should be considered when it is necessary to externally trigger the camera, to monitor camera performance with an oscilloscope, or for simultaneous control of the camera with other instruments.



For our USB 3.0 cameras, we also offer a PCIe USB 3.0 card and extra cables for facilitating the connection to the computer.

Click to Enlarge Auxiliary I/O Cable (8050-CAB1)

The 8050-CAB1 is a 10' (3 m) long cable that mates with the auxiliary connector on our



A schematic showing a TSI-IOBOB2 connected to an Arduino to trigger a compact scientific camera.

scientific cameras* and provides the ability to externally trigger the camera as well as monitor status output signals. One end of the cable features a male 12-pin connector for connecting to the camera, while the other end has a male 6-pin Mini Din connector for connecting to external devices. This cable is ideal for use with our interconnect break-out boards described below. For information on the pin layout, please see the Pin Diagrams tab above.

*The 8050-CAB1 cable is not compatible with our former-generation 1500M series cameras.

Interconnect Break-Out Board (TSI-IOBOB)

The TSI-IOBOB is designed to "break out" the 6-pin Mini Din connector found on our scientific camera auxiliary cables into five SMA connectors. The SMA connectors can then be connected using SMA cables to other devices to provide a trigger input to the camera or to monitor camera performance. The pin configurations are listed on the Pin Diagrams tab above.

Interconnect Break-Out Board / Shield for Arduino (TSI-IOBOB2)

The TSI-IOBOB2 offers the same breakout functionality of the camera signals as the TSI-IOBOB. Additionally, it functions as a shield for Arduino, by placing the TSI-IOBOB2 shield on a Arduino board supporting the Arduino Uno Rev. 3 form factor. While the camera inputs and outputs are 5 V TTL, the TSI-IOBOB2 features bi-directional logic level converters to enable compatibility with Arduino boards operating on either 5 V or 3.3 V logic. Sample programs for controlling the scientific camera are available for download from our software page, and are also described in the manual (found by clicking on the red Docs icon below). For more information on Arduino, or for information on purchasing an Arduino board, please see www.arduino.cc.

The image to the right shows a schematic of a configuration with the TSI-IOBOB2 with an Arduino board integrated into a camera imaging system. The camera is connected to the break-out board using a 8050-CAB1 cable that must be purchased separately. The pins on the shield can be used to deliver signals to simultaneously control other peripheral devices, such as light sources, shutters, or motion control devices. Once the control program is written to the Arduino board, the USB connection to the host PC can be removed, allowing for a stand-alone system control platform; alternately, the USB connection can be left in place to allow for two-way communication between the Arduino and the PC. The compact size of 2.70" x 2.10" (68.6 mm x 53.3 mm) also aids in keeping systems based on the TSI-IOBOB2 compact.

USB 3.0 Camera Accessories (USB3-MBA-118 and USB3-PCIE)

We also offer a USB 3.0 A to Micro B cable for connecting our cameras to a PC (please note that one cable is included with each USB 3.0 camera). The cable measures 118" long and features screws on either side of the Micro B connector that mate with tapped holes on the camera for securing the USB cable to the camera housing. When operating USB 3.0 cameras it is strongly recommended that the Thorlabs-supplied USB 3.0 cable be used, with the retention screws securely fastened. Due to the high data rates involved, users may experience problems when using generic USB 3.0 cables.

Cameras with USB 3.0 connectivity may be connected directly to the USB 3.0 port on a laptop or desktop computer. USB 3.0 cameras are not compatible with USB 2.0 ports. Host-side USB 3.0 ports are often blue in color, although they may also be black in color, and typically marked "SS" for SuperSpeed. A USB 3.0 PCIe card is sold separately for computers without an integrated Intel USB 3.0 controller. Note that the use of a USB hub may impact performance. A dedicated connection to the PC is preferred.

Part Number	Description		Availability
8050-CAB1	I/O Cable for Scientific CCD and Compact Scientific Cameras	\$76.49	Today
TSI-IOBOB	I/O Break-Out Board for Scientific CCD and Compact Scientific Cameras	\$68.96	Today
TSI-IOBOB2	Customer Inspired! l/O Break-Out Board for Scientific CCD and Compact Scientific Cameras with Shield for Arduino (Arduino Board not Included)	\$99.06	5-8 Days
USB3-MBA- 118	USB 3.0 A to Micro B Cable, Length: 118" (3 m)	\$38.69	Today
USB3-PCIE	USB 3.0 PCI Express Expansion Card	\$66.28	Today

Camera Thread Adapters

Please note that the CML05 CS-Mount to C-Mount Adapter has external and internal 1.00"-32 threading. It allows CS-Mount camera bodies, such as the DCC1545M or DCC1645C, to be used with lenses designed for C-Mount camera bodies by extending the flange-to-sensor distance by 5 mm.

Item #	CML05	SM1A9	SM1A9TS ^a	SM1A39
Image (Click To Enlarge)				
Thread 1	External 1.00"-32 Threads, Compatible with CS-Mount ^b	External C-Mount (1.00"-32)		
Thread 2	Internal C-Mount (1.00"-32)		External SM1 (1.035"-40)	
Material	Material Anodized Aluminum		Black Delrin	Anodized Aluminum
Typical Application	Mount a C-Mount Camera Lens to a CS-Mount Camera	Mount a C-Mount Camera to an Externally Threaded SM1 Lens Tube	Mount a C-Mount Camera to an Externally Threaded SM1 Lens Tube	Mount a C-Mount Camera to an Internally Threaded SM1 Lens Tube

- ÆThermally Insulating Adapter
- à Éxplease note that CS-Mount and C-Mount lens mounts both use 1.00"-32 threads but feature different flange-to-sensor distances.

Part Number	Description	Price	Availability
CML05	CS- to C-Mount Extension Adapter, 1.00"-32 Threaded, 5 mm Length	\$18.46	Today
SM1A9	Adapter with External C-Mount Threads and Internal SM1 Threads	\$19.96	Today
SM1A9TS	Customer Inspired! Thermally Insulating Adapter with External C-Mount Threads and Internal SM1 Threads	\$23.61	Today
SM1A39	Customer Inspired! Adapter with External C-Mount Threads and External SM1 Threads	\$21.21	Today



