

56 Sparta Avenue • Newton, New Jersey 07860 (973) 300-3000 Sales • (973) 300-3600 Fax www.thorlabs.com



M505L3-C2 - May 11, 2022

Item # M505L3-C2 was discontinued on May 11th, 2022. For informational purposes, this is a copy of the website content at that time and is valid only for the stated product.

COLLIMATED LED LIGHT SOURCES FOR MICROSCOPY



OVERVIEW

Features

- Illumination Source for Microscope Epi-Illumination Ports, Projectors, and Custom Imaging Systems
- Optimized Thermal Management Provides Output Intensity Stability
- Adjustable Aspheric Collimation Optic with Low f/# (Approximately 0.8)
- Integrated Identification Chip (EEPROM) Stores LED Operating Parameters
- Higher Power LEDs Mounted to Larger Heat Sink with Ø57.0 mm Plastic Housing (See the Tables Below for Details)
- 4-Pin Female Mating Connector for Custom Power Supplies can be Purchased Separately
- Custom Adapters Available Contact Tech Support for Details

Quick Links

LEDs for Olympus Microscopes

LEDs for Leica Microscopes

LEDs for Zeiss Microscopes

LEDs for Nikon Microscopes

Mounted LED Mating Connector

Thorlabs' collimated LED assemblies can be easily connected to standard and epi-illumination ports on most readily available commercial microscopes, including Olympus, Leica, Nikon, and Zeiss. Each collimated LED consists of a mounted LED and a lamphouse-port-compatible housing that contains an AR-coated aspheric collimation optic (see the *Specs* tab for details). If the wavelength or output power you require is not sold on this page, our mounted LEDs and Solis[®] High-Power LEDs are available in additional wavelengths and output powers.

Note: Please ensure your microscope is configured to directly accept an external light source. Some microscope assemblies have a permanently installed illuminator or may be otherwise incompatible with the LED light sources below.

The collimation of the beam can be adjusted by changing the position of the aspheric lens with respect to the LED. Interchanging LEDs is easy; simply unscrew one LED from the housing and replace it with a different mounted LED (sold separately). We also offer collimation packages, which can be purchased separately from these LEDs.

The approximate total beam power through the collimation adapter is given in the tables below and on the *Specs* tab. The actual power at the sample plane will be lower due to losses specific to the optical set up of the microscope. If you wish to measure the power at the sample plane for your particular microscope setup, Thorlabs also offers a microscope slide power meter sensor.

Like our mounted LEDs, the package of these collimated LEDs is in direct contact with the heat sink to provide excellent thermal management. This minimizes

the degradation of optical output power caused by increased LED temperatures. Please see the *Stability* tab for information on the stable output intensity of these collimated LEDs. Additionally, our M365LP1, M385LP1, and M405LP1 LEDs feature a higher power output and are mounted to a larger Ø57.0 mm heat sink to increase heat dissipation and thermal stability.

For microscope applications requiring compatibility with SM1 (1.035"-40) threading, our mounted LEDs (sold separately) can be collimated using a Ø1" lens and lens tubes. This collimation method also allows for a smaller beam size than the collimators on this page. Please see the *Collimation* tab on our Mounted LEDs presentation for a detailed item list and instructions.

Compatible Controllers

Information concerning compatible controllers is provided on the *LED Drivers* tab. If the LED is driven with a DC2200, DC4100, or DC4104 controller, the integrated EEPROM chip will identify the LED and allow the controller to automatically set the proper current limit to protect the LED from being overdriven. The DC4100 and DC4104 require the DC4100-HUB when used with these LEDs.

SPECS

Common LED Specifications^a

Legend

LED Mounted to a Heat Sink in a Ø57.0 mm Red Housing

LED Mounted to a Heat Sink in a Ø30.5 mm Black Housing

The section of the housing that holds the collimation optics is the same size for all LEDs that share the same item # suffix, regardless of the size of the heat sink.

Item # Prefix	Nominal Wavelength ^{b,c}	Color ^b	Min LED	Typ. LED Power ^{b,d}	Max Drive Current (CW)	Irradiance (Typical) ^d	Electrical Power	Typical Lifetime	Emitter Size
M365L2 ^e	365 nm	UV	190 mW	360 mW	700 mA	8.9 µW/mm ²	3.080 W	>10 000 h	1 mm x 1 mm
M365L3 ^e	365 nm	UV	880 mW	1290 mW	1000 mA	14.4 µW/mm ²	3.850 W	>10 000 h	2.5 mm x 2.5 mm
M365LP1 ^{e,f}	365 nm	UV	1350 mW	2000 mW	1700 mA	21.0 µW/mm ²	6.800 W	>10 000 h	2.5 mm x 2.5 mm
M385L2 ^e	385 nm	UV	270 mW	430 mW	700 mA	11.8 µW/mm ²	3.010 W	>10 000 h	1 mm x 1 mm
M385L3 ^e	385 nm	UV	1240 mW	1780 mW	1000 mA	19.9 μW/mm ²	3.700 W	>10 000 h	2.5 mm x 2.5 mm
M385LP1 ^{e,f}	385 nm	UV	1650 mW	1830 mW	1700 mA	23.3 µW/mm ²	6.630 W	>10 000 h	1.4 mm x 1.4 mm
M405L4 ^e	405 nm	UV	1000 mW	1300 mW	1000 mA	14.53 μW/mm ²	3.400 W	> 1 000 h	1.4 mm x 1.4 mm
M405LP1 ^{e,f}	405 nm	UV	1500 mW	1700 mW	1400 mA	24.6 μW/mm ²	4.830 W	>10 000 h	1.4 mm x 1.4 mm
M455L3	455 nm	Royal Blue	900 mW	1020 mW	1000 mA	31.2 μW/mm ²	3.200 W	100 000 h	1 mm x 1 mm
M455L4	455 nm	Royal Blue	1150 mW	1445 mW	1000 mA	32 μW/mm ²	1.900 W	>100 000 h	1 mm x 1 mm
M470L5	470 nm ^{g,h}	Blue	809 mW ^{g,h}	1161.7 mW ^{g,h}	1000 mA ^g	21.4 ^{g,h,i} µW/mm ²	3.820 W ^{g,h}	>100 000 h ^g	1 mm x 1 mm
M505L3	505 nm	Cyan	400 mW	440 mW	1000 mA	11.1 µW/mm ²	3.300 W	100 000 h	1 mm x 1 mm
M505L4	505 nm	Cyan	400 mW	520 mW	1000 mA	5.94 μW/mm ²	3.500 mW	>100 000 h	1 mm x 1 mm
M530L4	530 nm	Green	370 mW	480 mW	1000 mA	9.46 µW/mm ²	3.600 W	>100 000 h	1 mm x 1 mm
M590L3	590 nm	Amber	160 mW	170 mW	1000 mA	5.3 μW/mm ²	2.200 W	100 000 h	1 mm x 1 mm
M590L4	590 nm	Amber	230 mW	300 mW	1000 mA	6.0 µW/mm ²	2.500 W	>100 000 h	1 mm x 1 mm
M617L3	617 nm	Orange	600 mW	650 mW	1000 mA	15.7 µW/mm ²	2.200 W	100 000 h	1 mm x 1 mm
M617L4	617 nm	Orange	660 mW	860 mW	1000 mA	19.86 μW/mm ²	2.600 W	>100 000 h	1 mm x 1 mm
M625L3	625 nm	Red	700 mW	770 mW	1000 mA	18.0 µW/mm ²	2.200 W	100 000 h	1 mm x 1 mm
M625L4	625 nm	Red	700 mW	920 mW	1000 mA	21.9 µW/mm ²	2.500 W	100 000 h	1 mm x 1 mm
M660L4	660 nm	Deep Red	940 mW	1050 mW	1200 mA	20.88 μW/mm ²	3.120 W	>10 000 h	1.5 mm x 1.5 mm
M780L3	780 nm	IR	200 mW	300 mW	800 mA	47.3 μW/mm ²	1.600 W	>10 000 h	1 mm x 1 mm
M810L3	810 nm	IR	325 mW	375 mW	500 mA	61.8 µW/mm ²	1.800 W	>10 000 h	1 mm x 1 mm
M850L3	850 nm	IR	900 mW	1100 mW	1200 mA	22.9 µW/mm ²	3.540 W	100 000 h	1 mm x 1 mm
M940L3	940 nm	IR	800 mW	1000 mW	1000 mA	19.1 μW/mm ²	2.750 W	100 000 h	1 mm x 1 mm

a. Specifications for the LEDs without collimating adapters are given in this table. Please see the second table on this tab for specifications pertaining to the

- a. Specifications for the LEDs without collimating adapters are given in this table. Please see the second table on this tab for specifications pertaining to the LED with the collimating adapter attached.
- b. Due to variations in the manufacturing process and operating parameters such as temperature and current, the actual spectral output of any given LED will vary. Output plots and nominal wavelength specs are only intended to be used as a guideline.
- c. For LEDs in the visible spectrum, the nominal wavelength indicates the wavelength at which the LED appears brightest to the human eye. For UV and IR LEDs, the nominal wavelength corresponds to the peak wavelength. The nominal wavelength for visible LEDs may not correspond to the peak wavelength as measured by a spectrograph.
- d. For the bare LED. See the table below for total beam power with the collimation package.
- e. Our 365 nm to 405 nm LEDs radiate intense UV light during operation. Precautions must be taken to prevent looking directly at the UV light and UV light protective glasses must be worn to avoid eye damage. Exposure of the skin and other body parts to the UV light should be avoided.
- f. These LEDs have a higher output power (see tables below for total beam power) and are mounted to a Ø57.0 mm heat sink for increased heat dissipation.
- g. Measured at 25 °C.
- h. When driven with the maximum current.
- i. Measured at a distance of 200 mm.

Specifications for LED with Collimating Microscope Adapter Attached

Le	gend
LED Mounted to a Heat Sink in a Ø57.0 mm Red Housing	LED Mounted to a Heat Sink in a Ø30.5 mm Black Housing

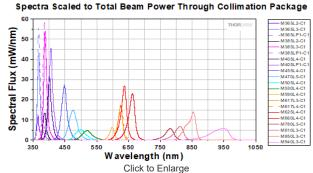
The section of the housing that holds the collimation optics is the same size for all LEDs that share the same item # suffix, regardless of the size of the heat sink. -C4 Item # Suffix -C1 -C2 -C5 Zeiss Axioskop and Nikon Eclipse (Bayonet Olympus BX and IX Leica DMI Compatible Microscope^a Mount) Examiner^b 44 mm 50 mm 37 mm 43 mm Beam Diameter^{c,d} 1960 mm² 1520 mm² 1450 mm² 1080 mm² Beam Areac Item # Included Total Beam Powerd Prefix **Collimation Lens** M365L2 ACL5040U-A 120 mW N/A N/A N/A M365L3 ACL5040U-A 520 mW 320 mW 430 mW 320 mW M365LP1 ACL5040U-A 745 mW 435 mW 615 mW 435 mW M385L2 ACL5040U-A 170 mW 90 mW 110 mW 120 mW M385L3 ACL5040U-A 680 mW 450 mW 570 mW 410 mW M385LP1 ACL5040U-A 520 mW 660 mW 630 mW 795 mW M405L4 ACL5040U-A 510 mW 310 mW 410 mW 380 mW M405LP1 ACL5040U-A 450 mW 580 mW 570 mW 750 mW N/A M455L3 ACL5040U-A 500 mW N/A 400 mW M455L4 ACL5040U-A 630 mW 490 mW 690 mW 630 mW 521 mW 487 mW M470L5 ACL5040U-A 487 mW 402 mW M505L3 ACL5040U-A N/A 150 mW 180 mW N/A M505L4 ACL5040U-A 220 mW 170 mW 240 mW 220 mW M530L4 ACL5040U-A 200 mW 160 mW 220 mW 200 mW M590L3 ACL5040U-A N/A 70 mW N/A N/A M590L4 ACL5040U-A 130 mW 100 mW 140 mW 130 mW M617L3 ACL5040U-A 320 mW 230 mW 280 mW 260 mW 400 mW M617L4 ACL5040U-A 360 mW 280 mW 360 mW M625L3 ACL5040U-A N/A 270 mW N/A 300 mW 490 mW 690 mW 630 mW M625L4 ACL5040U-A 630 mW M660L4 570 mW ACL5040U-A 590 mW 400 mW 520 mW M780L3 ACL5040U-B 210 mW 130 mW 180 mW 170 mW M810L3 ACL5040U-B 245 mW 210 mW 230 mW 225 mW M850L3 ACL5040U-B 480 mW 330 mW 400 mW 370 mW M940L3 ACL5040U-B 430 mW 320 mW 380 mW 340 mW

- a. Standard or Epi-Illumination Port Required.
- b. These adapters are compatible with any Zeiss microscopes that use the same dovetail as the Zeiss Axioskop and Examiner microscopes.
- c. Due to variations in the manufacturing process and operating parameters such as temperature and current, the total beam power, beam diameter, and beam area of any given LED will vary.
- d. At the output aperture of the collimation package.

RELATIVE POWER

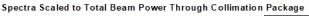
The actual spectral output and total output power of any given LED will vary due to variations in the manufacturing process and operating parameters, such as temperature and current. The typical total beam power of each collimated LED is specified to help you select an LED that suits your needs. In order to provide a point of comparison for the relative powers of LEDs with different nominal wavelengths, the spectra in the plots below have been scaled to the typical total beam power of each collimated LED. This data is representative, not absolute. An Excel file containing the normalized and scaled spectra for each collimation package can be downloaded using the link below each plot.

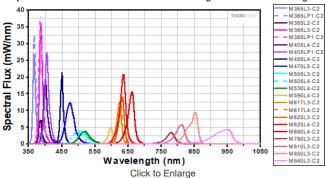
Collimated LEDs for Olympus BX and IX Microscopes



An Excel file containing the data shown in the plot above may be found here.

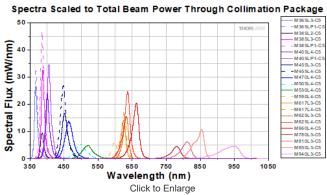
Collimated LEDs for Leica DMI Microscopes





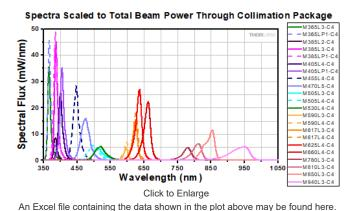
An Excel file containing the data shown in the plot above may be found here.

Collimated LEDs for Nikon Eclipse Microscopes



An Excel file containing the data shown in the plot above may be found here.

Collimated LEDs for Zeiss Axioskop Microscopes



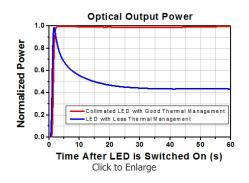
STABILITY

elapsed.

LED Lifetime and Long-Term Power Stability

Often this power degradation is slow, but there are also instances where large, rapid drops in power, or even complete LED failure, occur. LED lifetimes are defined as the time it takes a specified percentage of a type of LED to fall below some power level. The parameters for the lifetime measurement can be written using the notation B_{XX}/L_{YY} , where XX is the percentage of that type of LED that will provide less than YY percent of the specified output power after the lifetime has elapsed. Thorlabs defines the lifetime of our LEDs as B_{50}/L_{50} , meaning that 50% of the LEDs with a given Item # will fall below 50% of the initial optical power at the end of the specified lifetime. For example, if a batch of 100 LEDs is rated for 150 mW of output power, 50 of these LEDs can be expected to produce an output power of ≤75 mW after the specified LED lifetime has

One characteristic of LEDs is that they naturally exhibit power degradation with time.



Optimized Thermal Management

The thermal dissipation performance of these collimated LEDs has been optimized for stable power output. The heat sink is directly mounted to the LED mount so as to provide optimal thermal contact. By doing so, the degradation of optical output power that can be attributed to increased LED junction temperature is minimized (see the graph to the right).

PIN DIAGRAM

Pin Connection - Male

The diagram to the right shows the male connector of the collimated LED assembly. It is a standard M8 x 1 sensor circular connector. Pins 1 and 2 are the connection to the LED. Pin 3 and 4 are used for the internal EEPROM in these LEDs. If using an LED driver that was not purchased from Thorlabs, be careful that the appropriate connections are made to Pin 1 and Pin 2 and that you do not attempt to drive the LED through the EEPROM pins.



Pin	Specification	Color
1	LED Anode	Brown
2	LED Cathode	White
3	EEPROM GND	Black
4	EEPROM IO	Blue

Compatible Drivers LEDD1B DC2200a DC4100a,b DC4104a,b LED1 Terminal: 10.0 A

LED Driver Current Output (Max)	1.2 A	LED2 Terminal: 2.0 A ^c	1.0 A per Channel	1.0 A per Channel
LED Driver Forward Voltage (Max)	12 V	50 V	5 V	5 V
Modulation Frequency Using External Input (Max)	5 kHz	250 kHz ^{d,e}	100 kHz ^e (Simultaneous Across all Channels)	100 kHz ^e (Independently Controlled Channels)
External Control Interface(s)	Analog (BNC)	USB 2.0 and Analog (BNC)	USB 2.0 and Analog (BNC)	USB 2.0 and Analog (8-Pin)
Main Driver Features	Very Compact Footprint 60 mm x 73 mm x 104 mm (W x H x D)	Touchscreen Interface with Internal and External Options for Pulsed and Modulated LED Operation	4 Channels ^b	4 Channels ^b
EEPROM Compatible: Reads Out LED Data for LED Settings	-	✓	✓	✓
LCD Display	-	✓	✓	✓

- a. Automatically limits to LED's max current via EEPROM readout.
- b. The DC4100 or DC4104 can power and control up to four LEDs simultaneously when used with the DC4100-HUB. The LEDs on this page all require the DC4100-HUB when used with the DC4100 or DC4104.
- c. The collimated LEDs sold below are compatible with the LED2 Terminal.
- d. Small Signal Bandwidth: Modulation not exceeding 20% of full scale current. The driver accepts other waveforms, but the maximum frequency will be reduced.
- e. The MCWHL5-C LEDs may not turn off completely when modulated at frequencies above 5 kHz, as the white light is produced by optically stimulating emission from phosphor.

LED SELECTION GUIDE

	Light Emitting Diode (LED) Selection Guide									
(Click Representative Photo to Enlarge; Not to Scale)					90	*				
Wavelength	Unmounted LEDs	Pigtailed LEDs	LEDs in SMT Packages	PCB- Mounted LEDs	Heatsink- Mounted LEDs	Collimated LEDs for Microscopy ^a	Fiber- Coupled LEDs ^b	High-Power LEDs for Microsocopy	Multi- Wavelength LED Source Options ^c	LED Arrays
Single Color LE	Ds									
250 nm	LED250J (1 mW Min)	-	-	-	-	-	-	-	-	-
255 nm	LED255W (0.4 mW)									
255 11111	LED255J (1 mW Min)	-	-	-	-	-	-	-	-	-
260 nm	LED260W (1 mW)		_	_				_	_	_
200 11111	LED260J (1 mW Min)									
265 nm	-	-	-	M265D4 (38.4 mW Min) ^d	M265L5 (38.4 mW Min) ^d	-	-	-	-	-
075	LED275W (1.6 mW)			M275D2 (45 mW Min)	M275L4					
275 nm	LED275J (1 mW Min)	-	-	M275D3 (47.3 mW Min) ^d	(45 mW Min)	-	-	-	-	-
280 nm	LED280W (2.3 mW)	-	-	-	M280L6 (78 mW Min) ^d	-	M280F5 (0.5 mW Min) ^d	-	-	-
285 nm	LED285W (1.6 mW)	-	-	M285D3	-	-	-	-	-	-

420 nm	-	-	-	-	-	-	-	-	(710 mW) 4- Wavelength	-
415 nm	-	-	-	M415D2 (1640 mW Min)	M415L4 (1310 mW Min) M415LP1 (1640 mW Min)	-	M415F3 (21.3 mW)	SOLIS-415C (5.8 W) ^f	- Chrolis	-
405 nm	LED405E (10 mW)		-	M405D2 (1500 mW Min)	M405LP1 (1200 mW Min)	M405LP1-Cx (450 mW) ^e	M405FP1 (24.3 mW)	SOLIS-405C (3.9 W) ^f	4- Wavelength Source (290 mW)	-
	LED405L (6 mW)				M405L4 (1000 mW Min)	M405L4-Cx (510 mW) ^g	M405F1 (3.7 mW)		Chrolis (900 mW)	
Single Color LE	Ds									
Wavelength	Unmounted LEDs	Pigtailed LEDs	LEDs in SMT Packages	PCB- Mounted LEDs	Heatsink- Mounted LEDs	Collimated LEDs for Microscopy ^a	Fiber- Coupled LEDs ^b	High-Power LEDs for Microsocopy	Multi- Wavelength LED Source Options ^c	LED Arrays
333	(6 mW)			M395D4 (1420 mW Min)	(1130 mW Min) M395LP1 (1420 mW Min)		M395FP1 (29.8 mW)			
395 nm	LED395L		_	(400 mW Min)	(400 mW Min) M395L5		(6.8 mW)	_	<u> </u>	
				M385D2 (1650 mW Min) M395D3	M385LP1 (1650 mW Min) M395L4	M385LP1-Cx (520 mW) ^e	M385FP1 (23.2 mW) M395F3		Wavelength Source (95 mW)	
385 nm	LED385L (5 mW)	-	-	(270 mW Min)	M385L3 (1240 mW Min)	M385L3-Cx (450 mW) ^e	(10.7 mW)	SOLIS-385C (5.8 W) ^f	(1250 mW)	-
	,			M385D1	M385L2 (270 mW Min)	M385L2-Cx (90 mW) ^e	M385F1		Chrolis	
375 nm	(1 mW) LED370E (2.5 mW)	-	-	M375D4 (1270 mW Min)	M375L4 (1270 mW Min)	-	M375F2 (4.23 mW)	-	-	-
365 nm	LED375L	-	-	M365D2 (1150 mW Min)	M365LP1 (1350 mW Min)	M365LP1-Cx (350 mW) ^e	M365FP1 (15.5 mW)	SOLIS-365C (3.0 W) ^f	4- Wavelength Source (85 mW)	-
					M365L3 (880 mW Min)	M365L2-Cx (120 mW) ^g		SOLIS 2050	Chrolis (1130 mW)	
340 nm	LED340W (1.7 mW) LED341W (0.33 mW)	-	-	M340D4 (45.5 mW Min) ^d	M340L5 (45.5 mW Min) ^d	-	M340F4 (0.75 mW) ^d	-	-	-
325 nm	LED325W2 (1.7 mW)	-	-	M325D3 (25 mW Min)	M325L5 (25 mW Min)	-	M325F4 (350 μW)	-	-	-
310 nm	LED310W (1.5 mW)	-	-	-	-	-	-	-	-	-
308 nm	-	-	-	M310D1 (38.5 mW Min) ^d	M310L1 (38.5 mW Min) ^d	-	M310F1 (0.51 mW) ^d	-	-	-
300 nm	LED300W (1.2 mW)	-	-	M300D3 (26 mW Min)	M300L4 (26 mW Min)	-	M300F2 (320 μW)	-	-	-
295 nm	LED295W (1.2 mW)	-	-	-	-	-	-	-	-	-
290 nm	LED290W (1.6 mW)	-	-	-	-	-	-	-	-	-
	LED285J (1.3 mW)			(50 mW Min)						

									Source (95 mW)	
430 nm	LED430L (8 mW)	-	-	M430D3 (529.2 mW Min) ^d	M430L5 (529.2 mW Min) ^d	-	M430F1 (7.5 mW) ^d	-	-	-
445 nm	-	-	-	-	-	-	-	SOLIS-445C (5.4 W) ^f	-	-
450 nm	LED450L (7 mW)	-	LEDS450 (250 mW)	M450D4 (2118.1 mW) ^d	M450LP2 (2118.1 mW) ^d	-	-	-	-	-
455 nm	-	-	-	M455D3 (1150 mW Min)	M455L4 (1150 mW Min)	M455L3-Cx (400 mW) ^h M455L4-Cx (490 mW) ^e	M455F3 (24.5 mW)	-	4- Wavelength Source (310 mW)	-
465 nm	LED465E (20 mW)	-	-	-	-	-	-	-	-	-
470 nm	LED470L (170 mW)	EP470S04 (18 mW Min) EP470S10 (100 mW Min)	-	M470D4 (809 mW Min) ^d	M470L5 (809 mW Min) ^d	M470L5-Cx (402 mW) ^e	M470F3 (21.8 mW)	SOLIS-470C (3.0 W) ^f	4- Wavelength Source (250 mW)	LIU470A (253 mW)
475 nm	-	-	-	-	-	-	-	-	Chrolis (630 mW)	-
490 nm	LED490L (3 mW)	-	-	M490D3 (205 mW Min)	M490L4 (205 mW Min)	-	M490F3 (3.1 mW)	-	Chrolis (120 mW) 4- Wavelength Source (50 mW)	-
505 nm	LED505L (4 mW)	-	-	M505D3 (400 mW Min)	M505L4 (400 mW Min)	M505L3-Cx (150 mW) ^e M505L4-Cx (170 mW) ^e	M505F3 (11.7 mW)	SOLIS-505C (1.0 W) ^f	4- Wavelength Source (170 mW)	-
525 nm	LED525E (2.6 mW Max) LED525L (4 mW) LED528EHP (7 mW)	-	-	-	-	-	-	SOLIS-525C (2.4 W) ^f	Chrolis (180 mW)	LIU525A (111 mW)
530 nm	-	-	-	M530D3 (370 mW Min)	M530L4 (370 mW Min)	M530L4-Cx (160 mW) ^e	M530F2 (9.6 mW)	-	4- Wavelength Source (100 mW)	-
545 nm	LED545L (2.4 mW CW, 8.7 mW Pulsed)	-	-	-	-	-	-	-	-	-
554 nm	-	-	-	MINTD3 (650 mW Min)	MINTL5 (650 mW Min)	-	MINTF4 (28 mW)	-	-	-
562 nm	LED560L (0.15 mW) ^d	-	-	-	-	-	-	-	-	-
565 nm	-	-	-	M565D2 (880 mW Min)	M565L3 (880 mW Min)	-	M565F3 (13.5 mW)	SOLIS-565C (3.2 W) ^f	Chrolis (350 mW) 4- Wavelength Source (106 mW)	-
570 nm	LED570L (0.3 mW)	-	-	-	-	-	-	-	-	-
590 nm	LED590L (2 mW)	EP590S04 (3.5 mW Min) EP590S10	-	M590D3 (230 mW Min)	M590L4 (230 mW Min)	M590L3-Cx (60 mW) ^e M590L4-Cx	M590F3 (4.6 mW)	SOLIS-590C (350 mW) ^f	Chrolis (140 mW) 4- Wavelength	LIU590A (109 mW)
	(2 mW)	(18 mW Min)				(100 mW) ^e			Source (65 mW)	

595 nm	-	-	-	M595D3 (820 mW Min)	M595L4 (820 mW Min)	-	M595F2 (11.5 mW)	SOLIS-595C (700 mW) ^f	-	-
Wavelength	Unmounted LEDs	Pigtailed LEDs	LEDs in SMT Packages	PCB- Mounted LEDs	Heatsink- Mounted LEDs	Collimated LEDs for Microscopy ^a	Fiber- Coupled LEDs ^b	High-Power LEDs for Microsocopy	Multi- Wavelength LED Source Options ^c	LED Arrays
Single Color LE	Ds							'		
600 nm	LED600L (3 mW)	-	-	-	-	-	-	-	-	-
610 nm	LED610L (8 mW)	-	-	-	-	-	-	-	-	-
617 nm	-	-	-	M617D2 (600 mW Min) M617D3 (660 mW Min)	M617L3 (600 mW Min)	M617L3-Cx (230 mW) ^e M617L4-Cx (280 mW) ^e	M617F2 (13.2 mW)	SOLIS-617C (1.5 mW) ^f	4- Wavelength Source (210 mW)	-
620 nm	-	-	-	-	-	-	-	SOLIS-620D (3.47 W) ^f	-	-
625 nm	LED625L (12 mW)	-	-	M625D3 (700 mW Min)	M625L4 (700 mW Min)	M625L3-Cx (270 mW) ^e M625L4-Cx (490 mW) ^e	M625F1 (17.5 mW)	-	Chrolis (490 mW) 4- Wavelength Source (240 mW)	-
630 nm	LED630L (16 mW)	-	-	-	-	-	-	-	-	LIU630A (208 mW)
635 nm	LED631E (4 mW) LED635L (170 mW)	-	-	-	-	-	-	-	-	-
639 nm	LED630E (7.2 mW)	-	-	-	-	-	-	-	-	-
645 nm	LED645L (16 mW)	-	-	-	-	-	-	-	-	-
660 nm	LED660L (13 mW)	-	-	M660D2 (940 mW Min)	M660L4 (940 mW Min)	M660L4-Cx (400 mW) ^e	M660FP1 (15.5 mW)	SOLIS-660C (2.0 W) ^f	4- Wavelength Source (210 mW)	-
670 nm	LED670L (12 mW)	-	-	-	-	-	-	-	-	-
680 nm	LED680L (8 mW)	-	-	M680D2 (180 mW Min)	M680L4 (180 mW Min)	-	M680F3 (2.7 mW)	-	-	-
700 nm	-	EP700S04 (5 mW Min) EP700S10 (30 mW Min)	-	M700D2 (80 mW Min)	M700L4 (80 mW Min)	-	M700F3 (1.7 mW)	-	-	-
730 nm	-	-	-	M730D3 (540 mW Min)	M730L5 (540 mW Min)	-	-	-	-	-
740 nm	-	-	-	-	-	-	M740F2 (6.0 mW)	SOLIS-740C (2.0 W) ^f	-	-
750 nm	LED750L (18 mW)	-	-	-	-	-	-	-	-	-
760 nm	LED760L (24 mW)	-	-	-	-	-	-	-	-	-
770 nm	LED770L (22 mW)	-	-	-	-	-	-	-	-	-
780 nm	LED780E (18 mW) LED780L (22 mW)	-	-	M780D2 (200 mW Min) M780D3 (800 mW Min)	M780L3 (200 mW Min) M780LP1 (800 mW Min)	M780L3-Cx (130 mW) ^e	M780F2 (7.5 mW)	-	Chrolis (40 mW)	LIU780A (315 mW)
800 nm	LED800L	-	-	-	-	-	-	-	-	-

	(00 14/)									
	(20 mW)	EP810S04		M810D2	M810L3					
	LED810L	(16 mW Min)		(325 mW Min)	(325 mW Min)	M810L3-Cx	M810F2			
810 nm	(22 mW)	EP810S10	-	M810D3	M810L4	(210 mW) ^e	(6.5 mW)	-	-	-
		(90 mW Min)		(363 mW Min)	(363 mW Min)					
830 nm	LED830L (22 mW)	-	-	-	-	-	-	-	-	-
840 nm	LED840L (22 mW)	-	-	-	-	-	-	-	-	-
	L ED0541			M850D2 (900 mW Min)	M850L3 (900 mW Min)	MOEOL 2 Cv	MOEOES	SOLIE 9500		1 11 10 5 0 4
850 nm	LED851L (13 mW)	-	-	M850D3	(900 mw wiin) M850LP1	M850L3-Cx (330 mW) ^e	M850F3 (8.6 mW Min) ^d	SOLIS-850C (2.7 W) ^f	-	LIU850A (322 mW)
	, ,			(1400 mW)	(1400 mW Min)	(555)	(5.5)	(=1: 11)		
	LED870E									
870 nm	(22 mW) LED870L	_	-	-	-	-	-	-	-	-
	(24 mW)									
880 nm	-	_	_	M880D2	M880L3	_	M880F2	_	_	_
				(300 mW Min)	(300 mW Min)		(3.4 mW)			
890 nm	LED890L (12 mW)	-	-	-	-	-	-	-	-	-
	LED910L									
910 nm	(10 mW) LED910E	-	-	-	-	-	-	-	-	-
	(12 mW)									
930 nm	LED930L	-	-	-	_	_	-	-	_	-
	(15 mW)			MOAODO	MO40L2	M940L3-Cx	M040F2	SOLIS-940C		
940 nm	LED940E (18 mW)	-	-	M940D2 (800 mW Min)	M940L3 (800 mW Min)	(320 mW) ^e	M940F3 (14.2 mW)	(2.5 W) ^f	-	-
970 nm	LED970L	_	_	M970D3	M970L4	_	M970F3		_	_
37011111	(5 mW)	_	_	(600 mW Min)	(600 mW Min)	_	(8.1 mW)	_	_	_
					,		(- /			
			LEDs in	· ·		Collimated		High-Power	Multi- Wavelength	
Wavelength	Unmounted LEDs	Pigtailed LEDs	LEDs in	PCB-	Heatsink-	LEDs	Fiber- Coupled	LEDs	Wavelength LED	LED Arrays
Wavelength	Unmounted LEDs	Pigtailed LEDs		PCB- Mounted LEDs			Fiber-	_	Wavelength LED Source	LED Arrays
	LEDs		SMT		Heatsink-	LEDs for	Fiber- Coupled	LEDs for	Wavelength LED	
Wavelength Single Color LE	LEDs Ds		SMT	Mounted LEDs	Heatsink- Mounted LEDs	LEDs for	Fiber- Coupled	LEDs for	Wavelength LED Source	
	LEDs		SMT		Heatsink-	LEDs for	Fiber- Coupled	LEDs for	Wavelength LED Source	
	LEDs LED1050E (2.5 mW) LED1050L		SMT	Mounted LEDs M1050D1 (50 mW Min) M1050D3	Heatsink- Mounted LEDs M1050L2 (50 mW Min) M1050L4	LEDs for	Fiber- Coupled LEDs ^b	LEDs for	Wavelength LED Source	
Single Color LE	LED1050E (2.5 mW) LED1050L (4 mW)		SMT	Mounted LEDs M1050D1 (50 mW Min)	Heatsink- Mounted LEDs M1050L2 (50 mW Min)	LEDs for	Fiber- Coupled LEDs ^b	LEDs for	Wavelength LED Source	
Single Color LE	LEDs LED1050E (2.5 mW) LED1050L		SMT	Mounted LEDs M1050D1 (50 mW Min) M1050D3	Heatsink- Mounted LEDs M1050L2 (50 mW Min) M1050L4	LEDs for	Fiber- Coupled LEDs ^b	LEDs for	Wavelength LED Source	
Single Color LE	LEDs LED1050E (2.5 mW) LED1050L (4 mW) LED1050L2 (8 mW) ^d LED1070L		SMT	Mounted LEDs M1050D1 (50 mW Min) M1050D3	Heatsink- Mounted LEDs M1050L2 (50 mW Min) M1050L4	LEDs for	Fiber- Coupled LEDs ^b	LEDs for	Wavelength LED Source	
Single Color LE	LEDs LED1050E (2.5 mW) LED1050L (4 mW) LED1050L2 (8 mW) ^d LED1070L (4 mW)		SMT	Mounted LEDs M1050D1 (50 mW Min) M1050D3	Heatsink- Mounted LEDs M1050L2 (50 mW Min) M1050L4	LEDs for	Fiber- Coupled LEDs ^b	LEDs for	Wavelength LED Source	
Single Color LE	LEDs LED1050E (2.5 mW) LED1050L (4 mW) LED1050L2 (8 mW) ^d LED1070L (4 mW) LED1070C		SMT	Mounted LEDs M1050D1 (50 mW Min) M1050D3	Heatsink- Mounted LEDs M1050L2 (50 mW Min) M1050L4	LEDs for	Fiber- Coupled LEDs ^b	LEDs for	Wavelength LED Source	
Single Color LE 1050 nm	LEDs LED1050E (2.5 mW) LED1050L (4 mW) LED1050L2 (8 mW) ^d LED1070L (4 mW)		SMT	Mounted LEDs M1050D1 (50 mW Min) M1050D3	Heatsink- Mounted LEDs M1050L2 (50 mW Min) M1050L4 (160 mW Min)	LEDs for	Fiber- Coupled LEDs ^b	LEDs for	Wavelength LED Source	
Single Color LE	LEDs LED1050E (2.5 mW) LED1050L (4 mW) LED1050L2 (8 mW) ^d LED1070L (4 mW) LED1070E (7.5 mW)		SMT	Mounted LEDs M1050D1 (50 mW Min) M1050D3 (160 mW Min) -	Heatsink- Mounted LEDs M1050L2 (50 mW Min) M1050L4 (160 mW Min) -	LEDs for	Fiber-Coupled LEDs ^b - M1050F3 (3 mW) -	LEDs for	Wavelength LED Source	
Single Color LE 1050 nm	LEDs LED1050E (2.5 mW) LED1050L (4 mW) LED1050L2 (8 mW) ^d LED1070L (4 mW) LED1070E (7.5 mW) LED1085L		SMT	Mounted LEDs M1050D1 (50 mW Min) M1050D3 (160 mW Min) - - M1100D1	Heatsink- Mounted LEDs M1050L2 (50 mW Min) M1050L4 (160 mW Min) M1100L1	LEDs for	Fiber-Coupled LEDsb - M1050F3 (3 mW) - M1100F1	LEDs for	Wavelength LED Source	
Single Color LE 1050 nm 1070 nm	LEDs LED1050E (2.5 mW) LED1050L (4 mW) LED1050L2 (8 mW) ^d LED1070L (4 mW) LED1070E (7.5 mW) LED1085L (5 mW)		SMT	Mounted LEDs M1050D1 (50 mW Min) M1050D3 (160 mW Min) -	Heatsink- Mounted LEDs M1050L2 (50 mW Min) M1050L4 (160 mW Min) -	LEDs for	Fiber-Coupled LEDs ^b - M1050F3 (3 mW) -	LEDs for	Wavelength LED Source	
Single Color LE 1050 nm 1070 nm 1085 nm 1100 nm	LEDs LED1050E (2.5 mW) LED1050L (4 mW) LED1050L2 (8 mW) ^d LED1070L (4 mW) LED1070E (7.5 mW) LED1085L (5 mW)		SMT	Mounted LEDs M1050D1 (50 mW Min) M1050D3 (160 mW Min) - - M1100D1 (168 mW Min) ^d	Heatsink- Mounted LEDs M1050L2 (50 mW Min) M1050L4 (160 mW Min) - M1100L1 (168 mW Min) ^d M1200L3	LEDs for	Fiber-Coupled LEDsb - M1050F3 (3 mW) - M1100F1	LEDs for	Wavelength LED Source	
Single Color LE 1050 nm 1070 nm	LEDs LED1050E (2.5 mW) LED1050L (4 mW) LED1050L2 (8 mW) ^d LED1070L (4 mW) LED1070E (7.5 mW) LED1085L (5 mW) - LED1200E (2.5 mW) LED1200L		SMT	Mounted LEDs M1050D1 (50 mW Min) M1050D3 (160 mW Min) - - M1100D1 (168 mW Min) ^d	Heatsink- Mounted LEDs M1050L2 (50 mW Min) M1050L4 (160 mW Min) - - M1100L1 (168 mW Min) ^d	LEDs for	Fiber-Coupled LEDsb - M1050F3 (3 mW) - M1100F1	LEDs for	Wavelength LED Source	
Single Color LE 1050 nm 1070 nm 1085 nm 1100 nm	LEDs LED1050E (2.5 mW) LED1050L (4 mW) LED1050L2 (8 mW) ^d LED1070L (4 mW) LED1070E (7.5 mW) LED1085L (5 mW) - LED1200E (2.5 mW) LED1200L (5 mW)		SMT	Mounted LEDs M1050D1 (50 mW Min) M1050D3 (160 mW Min) - - M1100D1 (168 mW Min) ^d	Heatsink- Mounted LEDs M1050L2 (50 mW Min) M1050L4 (160 mW Min) - M1100L1 (168 mW Min) ^d M1200L3	LEDs for	Fiber-Coupled LEDsb - M1050F3 (3 mW) - M1100F1	LEDs for	Wavelength LED Source	
1050 nm 1070 nm 1085 nm 1100 nm	LEDs LED1050E (2.5 mW) LED1050L (4 mW) LED1050L2 (8 mW) ^d LED1070L (4 mW) LED1070E (7.5 mW) LED1085L (5 mW) - LED1200E (2.5 mW) LED1200L		SMT	Mounted LEDs M1050D1 (50 mW Min) M1050D3 (160 mW Min) - - M1100D1 (168 mW Min) ^d	Heatsink- Mounted LEDs M1050L2 (50 mW Min) M1050L4 (160 mW Min) - M1100L1 (168 mW Min) ^d M1200L3	LEDs for	Fiber-Coupled LEDsb - M1050F3 (3 mW) - M1100F1	LEDs for	Wavelength LED Source	
1050 nm 1070 nm 1085 nm 1100 nm	LEDs LED1050E (2.5 mW) LED1050L (4 mW) LED1050L2 (8 mW) ^d LED1070L (4 mW) LED1070E (7.5 mW) LED1085L (5 mW) - LED1200E (2.5 mW) LED1200L (5 mW) LED1300E (2 mW) LED1300L		SMT	Mounted LEDs M1050D1 (50 mW Min) M1050D3 (160 mW Min) - - M1100D1 (168 mW Min) ^d M1200D2 (30 mW Min)	Heatsink- Mounted LEDs M1050L2 (50 mW Min) M1050L4 (160 mW Min) - - M1100L1 (168 mW Min) ^d M1200L3 (30 mW Min)	LEDs for	Fiber-Coupled LEDsb - M1050F3 (3 mW) - M1100F1	LEDs for	Wavelength LED Source	
1050 nm 1070 nm 1085 nm 1100 nm	LEDs LED1050E (2.5 mW) LED1050L (4 mW) LED1050L2 (8 mW)yd LED1070L (4 mW) LED1070E (7.5 mW) LED1085L (5 mW) - LED1200E (2.5 mW) LED1200L (5 mW) LED1300E (2 mW) LED1300L (3.5 mW)		SMT	Mounted LEDs M1050D1 (50 mW Min) M1050D3 (160 mW Min) - - M1100D1 (168 mW Min) ^d M1200D2 (30 mW Min) M1300D2	Heatsink- Mounted LEDs M1050L2 (50 mW Min) M1050L4 (160 mW Min) - - M1100L1 (168 mW Min) ^d M1200L3 (30 mW Min)	LEDs for	Fiber-Coupled LEDsb - M1050F3 (3 mW) - M1100F1	LEDs for	Wavelength LED Source	
1050 nm 1070 nm 1085 nm 1100 nm	LEDs LED1050E (2.5 mW) LED1050L (4 mW) LED1050L2 (8 mW) ^d LED1070L (4 mW) LED1070E (7.5 mW) LED1085L (5 mW) - LED1200E (2.5 mW) LED1200L (5 mW) LED1300E (2 mW) LED1300L		SMT	Mounted LEDs M1050D1 (50 mW Min) M1050D3 (160 mW Min) - - M1100D1 (168 mW Min) ^d M1200D2 (30 mW Min) M1300D2	Heatsink- Mounted LEDs M1050L2 (50 mW Min) M1050L4 (160 mW Min) - - M1100L1 (168 mW Min) ^d M1200L3 (30 mW Min)	LEDs for	Fiber-Coupled LEDsb - M1050F3 (3 mW) - M1100F1	LEDs for	Wavelength LED Source	

	LED1450L (5 mW)									
1550 nm	LED1550E (2 mW) LED1550L (4 mW)	-	-	M1550D2 (31 mW Min)	M1550L3 (31 mW Min)	-	-	-	-	-
1600 nm	LED1600L (2 mW)	-	-	-	-	-	-	-	-	-
1650 nm	LED1600P (1.2 mW)	-	-	M1650D2 (13 mW Min)	M1650L4 (13 mW Min)	-	-	-	-	-
1750 nm	LED1700P (1.2 mW Quasi-CW, 30 mW Pulsed)	-	-	-	-	-	-	-	-	-
1850 nm	LED1800P (0.9 mW Quasi-CW, 20 mW Pulsed)	-	-	-	-	-	-	-	-	-
1950 nm	LED1900P (1.0 mW Quasi-CW, 25 mW Pulsed)	-	-	-	-	-	-	-	-	-
2050 nm	LED2050P (1.1 mW Quasi-CW, 28 mW Pulsed)	-	-		-	-	-	-	-	-
2350 nm	LED2350P (0.8 mW Quasi-CW, 16 mW Pulsed)	-	-	-	-	-	-	-	-	-
2700 nm	LED2700W (0.15 mW Quasi-CW, 1.0 mW Pulsed)	-	-	-	-	-	-	-	-	-
2800 nm	LED2800W (0.3 mW Quasi-CW, 2.0 mW Pulsed)	-	-	-	-	-	-	-	-	-
3400 nm	LED3400W (0.3 mW Quasi-CW, 2.0 mW Pulsed)	-	-	M3400D1 (2.2 mW Min) ^d	M3400L1 (2.2 mW Min) ^d	-	-	-	-	-
3800 nm	LED3800W (0.18 mW Quasi-CW, 1.5 mW Pulsed)	-	-	-	-	-	-	-	-	
4200 nm	LED4300P (0.03 mW Quasi-CW, 0.2 mW Pulsed)	-	-	-	-	-	-	-	-	-
4300 nm	LED4300W (0.18 mW Quasi-CW, 1.5 mW Pulsed)	-	-	M4300D1 (1.1 mW Min) ^d	M4300L1 (1.1 mW Min) ^d	-	-	-	-	-
4500 nm	LED4600P (0.006 mW Quasi-CW, 0.12 mW Pulsed)	-	-	-	-	-	-	-	-	-
			LEDs in			Collimated	Fiber-	High-Power	Multi- Wavelength	

Wavelength	Unmounted LEDs	Pigtailed LEDs	SMT Packages	PCB- Mounted LEDs	Heatsink- Mounted LEDs	LEDs for Microscopy ^a	Coupled LEDs ^b	LEDs for Microsocopy	LED Source Options ^c	LED Arrays
Multi-Color, Bro	adband, and Wh	ite LEDs								
455 nm (12.5% ⁱ) and 640 nm	-	-	-	MPRP1D2 (275 mW Min)	MPRP1L4 (275 mW Min)	-	-	-	-	-
572 nm and 625 nm	LEDGR (0.09 mW and 0.19 mW)	-	-	-	-	-	-	-	-	-
588 nm and 617 nm	LEDRY (0.09 mW and 0.19 mW)	-	-	-	-	-	-	-	-	-
467.5 nm, 525 nm, and 627.5 nm	LEDRGBE (5.8 mW, 6.2 mW, and 3.1 mW)	-	-	-	-	-	-	-	-	-
430 - 660 nm (White)	LEDWE-15 (13 mW) LEDW7E (15.0 mW) LEDW25E (15.0 mW)	-	-	-	-	-	-	-	-	-
6500 K (Cold White)	-	-	-	MCWHD5 (930 mW Min) MCWHD6 (942 mW Min) ^d MCWHD7 (2064.8 mW Min) ^d	MCWHL7 (930 mW Min) MCWHLP2 (942 mW Min) ^d MCWHLP3 (2064.8 mW Min) ^d	-	-	SOLIS-1D (5.8 W) ^f	-	-
6200 K (Cold White)	-	-	-	-	-	-	MCWHF2 (27.0 mW)	-	-	-
5000 K (Cold White)	-	-	LEDSW50 (110 mW)	-	-	-	-	-	-	-
4600 - 9000 K (Cold White)	-	-	-	-	-	-	-	-	-	LIUCWHA (250 mW)
4000 K (Warm White)	-	-	LEDSW40 (115 mW)	-	-	-	MWWHF2 (23.1 mW)	-	-	-
3000 K (Warm White)	-	-	LEDSW30 (100 mW)	MWWHD4 (1713 mW Min) ^d	MWWHL4 (570 mW Min) MWWHLP2 (1713 mW Min) ^d	-	-	SOLIS-2C (3.2 W) ^f	-	-
5700 K (Day Light White)	-	-	-	-	-	-	-	SOLIS-3C (3.5 W)	-	-
470 - 850 nm (Broadband)	-	-	-	MBB1D1 (70 mW Min)	MBB1L3 (70 mW Min)	-	MBB1F1 (1.2 mW)	-	-	-
770 nm, 860 nm, & 940 nm (Broadband)	-	-	-	MBB2D1 (740 mW Min) ^d	MBB2L1 (650 mW Min) ^d MBB2LP1 (740 mW Min) ^d	-	-	-	-	-

- a. These Collimated LEDs are compatible with the standard and epi-illumination ports on the following microscopes: Olympus BX/IX (Item # Suffix: -C1), Leica DMI (Item # Suffix: -C2), Zeiss Axioskop (Item # Suffix: -C4), and Nikon Eclipse (Bayonet Mount, Item # Suffix: -C5).
- b. Typical power when used with MM Fiber with $\emptyset 400~\mu m$ core, 0.39 NA.
- $c. \ \ Our \ Multi-Wavelength \ LED \ Sources \ are \ available \ with \ select \ combinations \ of \ the \ LEDs \ at \ these \ wavelengths.$
- d. Measured at 25 °C
- e. Typical power for LEDs with the Leica DMI collimation package (Item # Suffix: -C2).
- f. Minimum power for the collimated output of these LEDs. The collimation lens is installed with each LED.
- g. Typical power for LEDs with the Olympus BX and IX collimation package (Item # Suffix: -C1).
- h. Typical power for LEDs with the Nikon Eclipse collimation package (Item # Suffix: -C5).
- i. Percentage of LED intensity that emits in the blue portion of the spectrum, from 400 nm to 525 nm.
- j. Typical power for LEDs with the Zeiss Axioskop collimation package (Item # Suffix: -C4).

Collimated LED Light Sources for Olympus BX and IX Microscopes

- Approximate Beam Diameter: 50 mm
- Approximate Beam Area: 1960 mm²
- AR-Coated Aspheric Collimation Lens (EFL: 40 mm)
- See the Specs Tab for a Complete List of Specifications
- Cable Length: 2 m

Item #	Color ^a	Housing	Total Beam Power ^b
M365L2-C1	UV	-	120 mW
M365L3-C1	UV	-	520 mW
M365LP1-C1 ^c	UV		745 mW
M385L2-C1	UV	-	170 mW
M385L3-C1	UV	-	680 mW
M385LP1-C1 ^c	UV		795 mW
M405L4-C1	UV		510 mW
M405LP1-C1 ^c	UV		750 mW
M455L4-C1	Royal Blue	-	630 mW
M470L5-C1	Blue	-	487 mW
M505L4-C1	Cyan		220 mW

Item #	Color ^a	Housing	Total Beam Power ^b
M530L4-C1	Green	-	200 mW
M590L4-C1	Amber	-	130 mW
M617L3-C1	Orange	-	320 mW
M617L4-C1	Orange	-	360 mW
M625L4-C1	Red	-	630 mW
M660L4-C1	Deep Red	7	590 mW
M780L3-C1	IR	-	210 mW
M810L3-C1	IR	-	245 mW
M850L3-C1	IR	-	480 mW
M940L3-C1	IR	-	430 mW

- a. Due to variations in the manufacturing process and operating parameters such as temperature and current, the actual spectral output of any given LED will vary. Output plots are only intended to be used as a guideline.
- b. After collimation package. Due to variations in the manufacturing process and operating parameters such as temperature and current, the total beam power of any given LED will vary.
- c. These LEDs have a higher output power and are mounted to a Ø57.0 mm heat sink for increased heat dissipation.



Click to Enlarge

Part Number	Description	Price	Availability
M365L2-C1	365 nm, 120 mW (Typ.) Collimated LED for Olympus BX & IX, 700 mA	\$461.25	7-10 Days
M365L3-C1	365 nnm, 520 mW (Typ.) Collimated LED for Olympus BX & IX, 1000 mA	\$571.62	Today
M365LP1-C1	365 nm, 745 mW (Typ.) Collimated LED for Olympus BX & IX, 1700 mA	\$670.02	Today
M385L2-C1	385 nm, 170 mW (Typ.) Collimated LED for Olympus BX & IX, 700 mA	\$461.25	Today
M385L3-C1	385 nm, 680 mW (Typ.) Collimated LED for Olympus BX & IX, 1000 mA	\$592.30	Lead Time
M385LP1-C1	385 nm, 795 mW (Typ.) Collimated LED for Olympus BX & IX, 1700 mA	\$603.40	7-10 Days
M405L4-C1	405 nm, 510 mW (Typ.) Collimated LED for Olympus BX & IX, 1000 mA	\$508.00	7-10 Days
M405LP1-C1	405 nm, 750 mW (Typ.) Collimated LED for Olympus BX & IX, 1400 mA	\$603.40	Today
M455L4-C1	455 nm, 630 mW (Typ.) Collimated LED for Olympus BX & IX, 1000 mA	\$592.30	Today
M470L5-C1	470 nm, 487 mW (Typ.) Collimated LED for Olympus BX & IX, 1000 mA	\$520.62	Lead Time
M505L4-C1	505 nm, 220 mW (Typ.) Collimated LED for Olympus BX & IX, 1000 mA	\$592.30	7-10 Days
M530L4-C1	530 nm, 200 mW (Typ.) Collimated LED for Olympus BX & IX, 1000 mA	\$592.30	Today
M590L4-C1	590 nm, 130 mW (Typ.) Collimated LED for Olympus BX & IX, 1000 mA	\$508.00	7-10 Days
M617L3-C1	617 nm, 320 mW (Typ.) Collimated LED for Olympus BX & IX, 1000 mA	\$357.90	Lead Time
M617L4-C1	617 nm, 360 mW (Typ.) Collimated LED for Olympus BX & IX, 1000 mA	\$508.00	7-10 Days
M625L4-C1	625 nm, 630 mW (Typ.) Collimated LED for Olympus BX & IX, 1000 mA	\$490.92	Today
M660L4-C1	660 nm, 590 mW (Typ.) Collimated LED for Olympus BX & IX, 1200 mA	\$508.00	Today
W780L3-C1	780 nm, 210 mW (Typ.) Collimated LED for Olympus BX & IX, 800 mA	\$562.35	Today
M810L3-C1	810 nm, 245 mW (Typ.) Collimated LED for Olympus BX & IX, 500 mA	\$562.35	Lead Time
M850L3-C1	850 nm, 480 mW (Typ.) Collimated LED for Olympus BX & IX, 1200 mA	\$562.35	Today
M940L3-C1	940 nm, 430 mW (Typ.) Collimated LED for Olympus BX & IX, 1000 mA	\$562.35	Today

Hide Collimated LED Light Sources for Leica DMI Microscopes

Collimated LED Light Sources for Leica DMI Microscopes

- Approximate Beam Diameter: 37 mm
- Approximate Beam Area: 1080 mm²
- AR-Coated Aspheric Collimation Lens (EFL = 40 mm)
- See the Specs Tab for a Complete List of Specifications
- Cable Length: 2 m

Item #	Color ^a	Housing	Total Beam Power ^b
M365L3-C2	UV		320 mW
M365LP1-C2 ^c	UV		435 mW
M385L2-C2	UV	-	90 mW
M385L3-C2	UV	-	450 mW
M385LP1-C2 ^c	UV		520 mW
M405L4-C2	UV		310 mW
M405LP1-C2 ^c	UV		450 mW
M455L4-C2	Royal Blue	-	490 mW
M470L5-C2	Blue	-	402 mW
M505L3-C2	Cyan	-	150 mW
M505L4-C2	Cyan		170 mW

Item #	Color ^a	Housing	Total Beam Power ^b
M530L4-C2	Green	-	160 mW
M590L4-C2	Amber	-	100 mW
M617L3-C2	Orange	-	230 mW
M617L4-C2	Orange	-	280 mW
M625L3-C2	Red	-	270 mW
M625L4-C2	Red	-	490 mW
M660L4-C2	Deep Red	-	400 mW
M780L3-C2	IR	-	130 mW
M810L3-C2	IR	-	210 mW
M850L3-C2	IR	-	330 mW
M940L3-C2	IR	-	320 mW

- a. Due to variations in the manufacturing process and operating parameters such as temperature and current, the actual spectral output of any given LED will vary. Output plots are only intended to be used as a guideline.
- b. After collimation package. Due to variations in the manufacturing process and operating parameters such as temperature and current, the total beam power of any given LED will vary.
- c. These LEDs have a higher output power and are mounted to a Ø57.0 mm heat sink for increased heat dissipation.



Click to Enlarge

Part Number	Description	Price	Availability
M365L3-C2	365 nm, 320 mW (Typ.) Collimated LED for Leica DMI, 1000 mA	\$571.62	Today
M365LP1-C2	365 nm, 435 mW (Typ.) Collimated LED for Leica DMI, 1700 mA	\$695.52	Lead Time
M385L2-C2	385 nm, 90 mW (Typ.) Collimated LED for Leica DMI, 700 mA	\$461.25	Today
M385L3-C2	375 nm, 450 mW (Typ.) Collimated LED for Leica DMI, 1000 mA	\$592.30	7-10 Days
M385LP1-C2	385 nm, 520 mW (Typ.) Collimated LED for Leica DMI, 1700 mA	\$628.90	Today
M405L4-C2	405 nm, 310 mW (Typ.) Collimated LED for Leica DMI, 1000 mA	\$508.00	Today
M405LP1-C2	405 nm, 450 mW (Typ.) Collimated LED for Leica DMI, 1400 mA	\$628.90	Today
M455L4-C2	455 nm, 490 mW (Typ.) Collimated LED for Leica DMI, 1000 mA	\$592.30	7-10 Days
M470L5-C2	470 nm, 402 mW (Typ.) Collimated LED for Leica DMI, 1000 mA	\$520.62	Today
M505L3-C2	505 nm, 150 mW (Typ.) Collimated LED for Leica DMI, 1000 mA	\$418.08	Lead Time
M505L4-C2	505 nm, 170 mW (Typ.) Collimated LED for Leica DMI, 1000 mA	\$592.30	Today
M530L4-C2	530 nm, 160 mW (Typ.) Collimated LED for Leica DMI, 1000 mA	\$592.30	Today
M590L4-C2	590 nm, 100 mW (Typ.) Collimated LED for Leica DMI, 1000 mA	\$508.00	7-10 Days
M617L3-C2	617 nm, 230 mW (Typ.) Collimated LED for Leica DMI, 1000 mA	\$357.90	7-10 Days
M617L4-C2	617 nm, 280 mW (Typ.) Collimated LED for Leica DMI, 1000 mA	\$508.00	Today
M625L3-C2	625 nm, 270 mW (Typ.) Collimated LED for Leica DMI, 1000 mA	\$508.00	7-10 Days
M625L4-C2	625 nm, 490 mW (Typ.) Collimated LED for Leica DMI, 1000 mA	\$490.92	Lead Time
M660L4-C2	660 nm, 400 mW (Typ.) Collimated LED for Leica DMI, 1200 mA	\$508.00	Today
M780L3-C2	780 nm, 130 mW (Typ.) Collimated LED for Leica DMI, 800 mA	\$562.35	Lead Time
M810L3-C2	810 nm, 210 mW (Typ.) Collimated LED for Leica DMI, 500 mA	\$562.35	Today
M850L3-C2	850 nm, 330 mW (Typ.) Collimated LED for Leica DMI, 1200 mA	\$562.35	Lead Time

Collimated LED Light Sources for Zeiss Axioskop and Examiner Microscopes

- Approximate Beam Diameter: 44 mm
- Approximate Beam Area: 1520 mm²
- Compatible with Dovetail Used in Zeiss Axioskop and Examiner Microscopes
- AR-Coated Aspheric Collimation Lens (EFL: 40 mm)
- See the Specs Tab for a Complete List of Specifications
- Cable Length: 2 m

Item #	Color ^a	Housing	Total Beam Power ^b
M365L3-C4	UV	-	430 mW
M365LP1-C4 ^c	UV		615 mW
M385L2-C4	UV	-	110 mW
M385L3-C4	UV	-	570 mW
M385LP1-C4 ^c	UV		630 mW
M405L4-C4	UV	-	410 mW
M405LP1-C4 ^c	UV		570 mW
M455L4-C4	Royal Blue	-	690 mW
M470L5-C4	Blue	-	521 mW
M505L3-C4	Cyan	7	180 mW
M505L4-C4	Cyan	-	240 mW

Item #	Color ^a	Housing	Total Beam Power ^b
M530L4-C4	Green	-	220 mW
M590L3-C4	Amber	-	70 mW
M590L4-C4	Amber	-	140 mW
M617L3-C4	Orange	-	280 mW
M617L4-C4	Orange	-	400 mW
M625L4-C4	Red	-	690 mW
M660L4-C4	Deep Red	-	570 mW
M780L3-C4	IR	-	180 mW
M810L3-C4	IR	-	230 mW
M850L3-C4	IR	-	400 mW
M940L3-C4	IR	-	380 mW

- a. Due to variations in the manufacturing process and operating parameters such as temperature and current, the actual spectral output of any given LED will vary. Output plots are only intended to be used as a guideline.
- b. After collimation package. Due to variations in the manufacturing process and operating parameters such as temperature and current, the total beam power of any given LED will vary.
- c. These LEDs have a higher output power and are mounted to a \emptyset 57.0 mm heat sink for increased heat dissipation.



Click to Enlarge

Part Number	Description	Price	Availabilit
M365L3-C4	365 nm, 430 mW (Typ.) Collimated LED for Zeiss Axioskop & Examiner, 1000 mA	\$571.62	7-10 Days
M365LP1-C4	365 nm, 615 mW (Typ.) Collimated LED for Zeiss Axioskop & Examiner, 1700 mA	\$695.52	Today
M385L2-C4	385 nm, 110 mW (Typ.) Collimated LED for Zeiss Axioskop & Examiner, 700 mA	\$461.25	Today
M385L3-C4	385 nm, 570 mW (Typ.) Collimated LED for Zeiss Axioskop & Examiner, 1000 mA	\$592.30	7-10 Days
M385LP1-C4	385 nm, 660 mW (Typ.) Collimated LED for Zeiss Axioskop & Examiner, 1700 mA	\$628.90	Lead Time
M405L4-C4	405 nm, 410 mW (Typ.) Collimated LED for Zeiss Axioskop & Examiner, 1000 mA	\$508.00	Today
M405LP1-C4	405 nm, 580 mW (Typ.) Collimated LED for Zeiss Axioskop & Examiner, 1400 mA	\$628.90	Lead Time
M455L4-C4	455 nm, 690 mW (Typ.) Collimated LED for Zeiss Axioskop & Examiner, 1000 mA	\$592.30	7-10 Days
M470L5-C4	470 nm, 521 mW (Typ.) Collimated LED for Zeiss Axioskop & Examiner, 1000 mA	\$520.62	Today
M505L3-C4	505 nm, 180 mW (Typ.) Collimated LED for Zeiss Axioskop & Examiner, 1000 mA	\$418.08	Today
M505L4-C4	505 nm, 240 mW (Typ.) Collimated LED for Zeiss Axioskop & Examiner, 1000 mA	\$592.30	7-10 Days
W530L4-C4	530 nm, 220 mW (Typ.) Collimated LED for Zeiss Axioskop & Examiner, 1000 mA	\$592.30	Today
W590L3-C4	590 nm, 70 mW (Typ.) Collimated LED for Zeiss Axioskop & Examiner, 1000 mA	\$357.90	Today
W590L4-C4	590 nm, 140 mW (Typ.) Collimated LED for Zeiss Axioskop & Examiner, 1000 mA	\$508.00	Today
W617L3-C4	617 nm, 280 mW (Typ.) Collimated LED for Zeiss Axioskop & Examiner, 1000 mA	\$357.90	Today
M617L4-C4	617 nm, 400 mW (Typ.) Collimated LED for Zeiss Axioskop & Examiner, 1000 mA	\$508.00	7-10 Days
M625L4-C4	625 nm, 690 mW (Typ.) Collimated LED for Zeiss Axioskop & Examiner, 1000 mA	\$490.92	Today
W660L4-C4	660 nm, 570 mW (Typ.) Collimated LED for Zeiss Axioskop & Examiner, 1200 mA	\$545.72	Today
M780L3-C4	780 nm, 180 mW (Typ.) Collimated LED for Zeiss Axioskop & Examiner, 800 mA	\$562.35	Today

M810L3-C4	810 nm, 230 mW (Typ.) Collimated LED for Zeiss Axioskop & Examiner, 500 mA	\$605.61	7-10 Days
M850L3-C4	850 nm, 400 mW (Typ.) Collimated LED for Zeiss Axioskop & Examiner, 1200 mA	\$562.35	Lead Time
M940L3-C4	940 nm, 380 mW (Typ.) Collimated LED for Zeiss Axioskop & Examiner, 1000 mA	\$562.35	7-10 Days

Collimated LED Light Sources for Nikon Eclipse (Bayonet Mount) Microscopes

- Approximate Beam Diameter: 43 mm
- Approximate Beam Area: 1450 mm²
- AR-Coated Aspheric Collimation Lens (EFL: 40 mm)
- See the Specs Tab for a Complete List of Specifications
- Cable Length: 2 m

Item #	Color ^a	Housing	Total Beam Power ^b
M365L3-C5	UV	7	320 mW
M365LP1-C5 ^c	UV		435 mW
M385L2-C5	UV	-	120 mW
M385L3-C5	UV	7	410 mW
M385LP1-C5 ^c	UV		660 mW
M405L4-C5	UV	-	380 mW
M405LP1-C5 ^c	UV		580 mW
M455L3-C5	Royal Blue	-	400 mW
M455L4-C5	Royal Blue	7	630 mW
M470L5-C5	Blue	-	487 mW
M505L4-C5	Cyan	-	220 mW

Item #	Color ^a	Housing	Total Beam Power ^b
M530L4-C5	Green	-	200 mW
M590L4-C5	Amber	-	130 mW
M617L3-C5	Orange	-	260 mW
M617L4-C5	Orange	-	360 mW
M625L3-C5	Red	-	300 mW
M625L4-C5	Red	-	630 mW
M660L4-C5	Deep Red	-	520 mW
M780L3-C5	IR	-	170 mW
M810L3-C5	IR	-	225 mW
M850L3-C5	IR	-	370 mW
M940L3-C5	IR	-	340 mW

- a. Due to variations in the manufacturing process and operating parameters such as temperature and current, the actual spectral output of any given LED will vary. Output plots are only intended to be used as a guideline.
- b. After collimation package. Due to variations in the manufacturing process and operating parameters such as temperature and current, the total beam power of any given LED will vary.
- c. These LEDs have a higher output power and are mounted to a \emptyset 57.0 mm heat sink for increased heat dissipation.



Click to Enlarge

Part Number	Description	Price	Availability
M365L3-C5	365 nm, 320 mW (Typ.) Collimated LED for Nikon Eclipse, 1000 mA	\$609.52	Lead Time
M365LP1-C5	365 nm, 435 mW (Typ.) Collimated LED for Nikon Eclipse, 1700 mA	\$745.44	7-10 Days
M385L2-C5	385 nm, 120 mW (Typ.) Collimated LED for Nikon Eclipse, 700 mA	\$502.25	Today
M385L3-C5	385 nm, 410 mW (Typ.) Collimated LED for Nikon Eclipse, 1000 mA	\$630.02	7-10 Days
M385LP1-C5	385 nm, 630 mW (Typ.) Collimated LED for Nikon Eclipse, 1700 mA	\$678.82	7-10 Days
M405L4-C5	405 nm, 380 mW (Typ.) Collimated LED for Nikon Eclipse, 1000 mA	\$548.64	Today
M405LP1-C5	405 nm, 570 mW (Typ.) Collimated LED for Nikon Eclipse, 1400 mA	\$678.82	7-10 Days
M455L3-C5	455 nm, 400 mW (Typ.) Collimated LED for Nikon Eclipse, 1000 mA	\$444.47	Lead Time
M455L4-C5	455 nm, 630 mW (Typ.) Collimated LED for Nikon Eclipse, 1000 mA	\$630.02	Today
M470L5-C5	470 nm, 487 mW (Typ.) Collimated LED for Nikon Eclipse, 1000 mA	\$565.58	Today
M505L4-C5	505 nm, 220 mW (Typ.) Collimated LED for Nikon Eclipse, 1000 mA	\$630.02	7-10 Days
M530L4-C5	530 nm, 200 mW (Typ.) Collimated LED for Nikon Eclipse, 1000 mA	\$630.02	Today
M590L4-C5	590 nm, 130 mW (Typ.) Collimated LED for Nikon Eclipse, 1000 mA	\$545.72	Today
M617L3-C5	617 nm, 260 mW (Typ.) Collimated LED for Nikon Eclipse, 1000 mA	\$385.35	Lead Time
M617L4-C5	617 nm, 360 mW (Typ.) Collimated LED for Nikon Eclipse, 1000 mA	\$545.72	Today
M625L3-C5	625 nm, 300 mW (Typ.) Collimated LED for Nikon Eclipse, 1000 mA	\$545.72	Today
M625L4-C5	625 nm, 630 mW (Typ.) Collimated LED for Nikon Eclipse, 1000 mA	\$538.43	7-10 Days
M660L4-C5	660 nm, 520 mW (Typ.) Collimated LED for Nikon Eclipse, 1200 mA	\$508.00	Today

M780L3-C5	780 nm, 170 mW (Typ.) Collimated LED for Nikon Eclipse, 800 mA	\$605.61	Today
M810L3-C5	810 nm, 225 mW (Typ.) Collimated LED for Nikon Eclipse, 500 mA	\$562.35	7-10 Days
M850L3-C5	850 nm, 370 mW (Typ.) Collimated LED for Nikon Eclipse, 1200 mA	\$605.61	Today
M940L3-C5	940 nm, 340 mW (Typ.) Collimated LED for Nikon Eclipse, 1000 mA	\$605.61	Lead Time
	'		

Mounted LED Mating Connector

- Female 4-Pin Pico (M8) Receptacle
- M8 x 1 Thread for Connection to Mounted LED Power Cable
- M8 x 0.5 Panel-Mount Thread for Custom Housings
- 0.5 m Long, 24 AWG Wires
- ▶ IP 67 and NEMA 6P Rated

The CON8ML-4 connector can be used to mate mounted LEDs featured on this page to user-supplied power supplies. We also offer a male 4-Pin M8 connector cable (item # CAB-LEDD1).

Pin	Color	Specification	
1	Brown	LED Anode	
2	White	LED Cathode	
3	Black	EEPROM GND	
4	Blue	EEPROM IO	





CON8ML-4 Shown Connected to the 4-Pin M8 Plug of Mounted LED

Part Number	Description	Price	Availability
CON8ML-4	4-Pin Female Mating Connector for Mounted LEDs	\$34.11	Today



