56 Sparta Avenue • Newton, New Jersey 07860 (973) 300-3000 Sales • (973) 300-3600 Fax www.thorlabs.com



M730L4-C1 - January 9, 2019

Item # M730L4-C1 was discontinued on January 9, 2019. For informational purposes, this is a copy of the website content at that time and is valid only for the stated product.

COLLIMATED LED LIGHT SOURCES FOR MICROSCOPY

- ▶ UV, Visible, and IR LEDs
- Mounted LED with Adjustable Collimation Optic
- Compatible with Epi-Illumination Port on Olympus, Leica, Nikon, and Zeiss Microscopes



M625L3-C1 For Olympus BX/IX Microscopes





For Nikon Eclipse Microscopes



M405LP1-C2 For Leica DMI Microscopes

> M810L3-C4 For Zeiss Axioskop Microscones

> > M505L3-C1 Used as a Light Source for an Olympus IX71

Hide Overview

OVERVIEW

Features

- Illumination Source for Microscope Epi-Illumination Ports, Projectors, and Custom Imaging Systems
- · Optimized Thermal Management Provides Output Intensity Stability
- Adjustable Aspheric Collimation Optic with Low f/# (Approximately 0.8)
- Integrated Identification Chip (EEPROM) Stores LED Operating Parameters
- Higher Power LEDs Mounted to Larger Heat Sink with Ø57.0 mm Plastic Housing (See the Tables Below for Details)
- · 4-Pin Female Mating Connector for Custom Power Supplies can be Purchased Separately
- · Custom Adapters Available Contact Tech Support for Details

Thorlabs' collimated LED assemblies can be easily connected to standard and epi-illumination ports on most readily available commercial microscopes, including Olympus, Leica, Nikon, and Zeiss. Each collimated LED consists of a mounted LED and a lamphouse-port-compatible housing that contains an AR-coated aspheric collimation optic (see the Specs tab for details). If the wavelength or output power you require is not sold on this page, our mounted LEDs and Solis™ High-Power LEDs are available in additional wavelengths and output powers.

ltem # Prefix	Color ^a	Nominal Wavelength ^{a,b}
M365L2 ^c	UV	365 nm
M365LP1 ^{c,d}	UV	365 nm
M385L2 ^c	UV	385 nm
M385LP1 ^{c,d}	UV	385 nm
M405L3 ^c	UV	405 nm
M405L4 ^c	UV	405 nm
M405LP1 ^{c,d}	UV	405 nm
M455L3	Royal Blue	455 nm
M470L3	Blue	470 nm
M505L3	Cyan	505 nm
M530L3	Green	530 nm
M590L3	Amber	590 nm
M617L3	Orange	617 nm
M625L3	Red	625 nm

Note: Please ensure your microscope is configured to directly accept an external light source. Some microscope assemblies have a permanently installed illuminator or may be otherwise incompatible with the LED light sources below.

The collimation of the beam can be adjusted by changing the position of the aspheric lens with respect to the LED. Interchanging LEDs is easy; simply unscrew one LED from the housing and replace it with a different mounted LED (sold separately). We also offer collimation packages, which can be purchased separately from these LEDs.

The approximate total beam power through the collimation adapter is given in the tables below and on the *Specs* tab. The actual power at the sample plane will be lower due to losses specific to the optical set up of the microscope. If you wish to measure the power at the sample plane for your particular microscope setup, Thorlabs also offers a microscope slide power meter sensor.

Like our mounted LEDs, the package of these collimated LEDs is in direct contact with the heat sink to provide excellent thermal management. This minimizes the degradation of optical output power caused by increased LED temperatures. Please see the *Stability* tab for information on the stable output intensity of these collimated LEDs. Additionally, our M365LP1, M385LP1, and M405LP1 LEDs feature a higher power output and are mounted to a larger Ø57.0 mm heat sink to increase heat dissipation and thermal stability.

M660L4	Deep Red	660 nm
M730L4	Far Red	730 nm
M780L3	IR	780 nm
M810L3	IR	810 nm
M850L3	IR	850 nm
M940L3	IR	940 nm
MCWHL5	Cold White	6500 K ^e

a Due to variations in the manufacturing process and operating parameters such as temperature and current, the actual spectral output of any given LED will vary. Spectral output plots and specifications are intended to be used only as a guideline. See the tables below for the output power through the collimation package for each LED.

- b For LEDs in the visible spectrum, the nominal wavelength indicates the wavelength at which the LED appears brightest to the human eye. For UV and IR LEDs, the nominal wavelength corresponds to the peak wavelength. The nominal wavelength for visible LEDs may not correspond to the peak wavelength as measured by a spectrograph.
- Our 365 nm to 405 nm LEDs radiate intense UV light during operation.
 Precautions must be taken to prevent looking directly at the UV light and UV light protective glasses must be worn to avoid eye damage.
- d Exposure of the skin and other body parts to the UV light should be avoided.
- e These LEDs have a higher output power (see tables below or the Specs tab for total beam power) and are mounted to a larger heatsink with a Ø57.0 mm plastic housing for increased heat dissipation. Correlated color temperature.

For microscope applications requiring compatibility with SM1 (1.035"-40) threading, our mounted LEDs (sold separately) can be collimated using a Ø1" lens and lens tubes. This collimation method also allows for a smaller beam size than the collimators on this page. Please see the *Collimation* tab on our Mounted LEDs presentation for a detailed item list and instructions.

Compatible Controllers

Information concerning compatible controllers is provided on the *LED Drivers* tab. If the LED is driven with a DC2200, DC4100, or DC4104 controller, the integrated EEPROM chip will identify the LED and allow the controller to automatically set the proper current limit to protect the LED from being overdriven. The DC4100 and DC4104 require the DC4100-HUB when used with these LEDs.

Hide Specs

SPECS

	Common LED Specifications ^a												
Legend													
LED Mounted to a Heat Sink in a Ø57.0 mm Red Housing LED Mounted to a Heat Sink in a Ø30.5 mm Black Housing													
The section of the housing that holds the collimation optics is the same size for all LEDs that share the same item # suffix, regardless of the size of the heat													
sink.													
	Nominal		Min LED		Max Drive	Irradiance	Electrical	Typical	Emitter				
Item # Prefix	Wavelength ^{b,c}	Color ^b	Power ^{b,d}	Typ. LED Power ^{b,d}	Current (CW)	(Typical) ^d	Power	Lifetime	Size				
M365L2 ^e	365 nm	UV	190 mW	360 mW	700 mA	8.9 µW/mm²	3.080 W	>10 000 h	1 mm x 1 mm				
M365LP1 ^{e,f}	365 nm	UV	1150 mW	1400 mW	1700 mA	17.6 µW/mm²	6.800 W	>10 000 h	1.4 mm x 1.4 mm				
M385L2 ^e	385 nm	UV	270 mW	430 mW	700 mA	11.8 µW/mm ²	3.010 W	>10 000 h	1 mm x 1 mm				
M385LP1 ^{e,f}	385 nm	UV	1650 mW	1830 mW	1700 mA	23.3 µW/mm²	6.630 W	>10 000 h	1.4 mm x 1.4 mm				
M405L3 ^e	405 nm	UV	870 mW	980 mW	1000 mA	33.6 µW/mm²	3.900 W	>100 000 h	1 mm x 1 mm				
M405L4 ^e	405 nm	UV	1000 mW	1300 mW	1000 mA	14.53 µW/mm²	3.400 W	> 1 000 h	1.4 mm x 1.4 mm				

M405LP1 ^{e,f}	405 nm	UV	1500 mW	1700 mW	1400 mA	24.6 µW/mm²	4.830 W	>10 000 h	1.4 mm x 1.4 mm
M455L3	455 nm	Royal Blue	900 mW	1020 mW	1000 mA 31.2 µW/mm ²		3.200 W	100 000 h	1 mm x 1 mm
M470L3	470 nm	Blue	650 mW	710 mW	1000 mA	21.9 µW/mm²	3.200 W	100 000 h	1 mm x 1 mm
M505L3	505 nm	Cyan	400 mW	440 mW	1000 mA	11.1 µW/mm²	3.300 W	100 000 h	1 mm x 1 mm
M530L3	530 nm	Green	350 mW	370 mW	1000 mA	9.5 µW/mm ² 3.200 W		100 000 h	1 mm x 1 mm
M590L3	590 nm	Amber	160 mW	170 mW	1000 mA	5.3 µW/mm²	2.200 W	100 000 h	1 mm x 1 mm
M617L3	617 nm	Orange	600 mW	650 mW	1000 mA	15.7 µW/mm²	2.200 W	100 000 h	1 mm x 1 mm
M625L3	625 nm	Red	700 mW	770 mW	1000 mA	18.0 µW/mm²	2.200 W	100 000 h	1 mm x 1 mm
M660L4	660 nm	Deep Red	940 mW	1050 mW	1200 mA	20.88 µW/mm²	3.120 W	>10 000 h	1.5 mm x 1.5 mm
M730L4	730 nm	Far Red	515 mW	595 mW	1000 mA	13.2 µW/mm²	2.300 W	>10 000 h	1 mm x 1 mm
M780L3	780 nm	IR	200 mW	300 mW	800 mA	47.3 µW/mm²	1.600 W	>10 000 h	1 mm x 1 mm
M810L3	810 nm	IR	325 mW	375 mW	500 mA	61.8 µW/mm ²	1.800 W	>10 000 h	1 mm x 1 mm
M850L3	850 nm	IR	900 mW	1100 mW	1200 mA	22.9 µW/mm²	3.540 W	100 000 h	1 mm x 1 mm
M940L3	940 nm	IR	800 mW	1000 mW	1000 mA	19.1 µW/mm²	2.750 W	100 000 h	1 mm x 1 mm
MCWHL5 ^g	6500 K ^h	Cold White	800 mW	840 mW	1000 mA	24.8 µW/mm²	3.200 W	100 000 h	1 mm x 1 mm

• Specifications for the LEDs without collimating adapters are given in this table. Please see the second table on this tab for specifications pertaining to the LED with the collimating adapter attached.

• Due to variations in the manufacturing process and operating parameters such as temperature and current, the actual spectral output of any given LED will vary. Output plots and nominal wavelength specs are only intended to be used as a guideline.

- For LEDs in the visible spectrum, the nominal wavelength indicates the wavelength at which the LED appears brightest to the human eye. For UV and IR LEDs, the nominal wavelength corresponds to the peak wavelength. The nominal wavelength for visible LEDs may not correspond to the peak wavelength as measured by a spectrograph.
- For the bare LED. See the table below for total beam power with the collimation package.

• Our 365 nm to 405 nm LEDs radiate intense UV light during operation. Precautions must be taken to prevent looking directly at the UV light and UV light protective glasses must be worn to avoid eye damage. Exposure of the skin and other body parts to the UV light should be avoided.

- These LEDs have a higher output power (see tables below for total beam power) and are mounted to a Ø57.0 mm heat sink for increased heat dissipation.
- The MCWHL5-C LEDs may not turn off completely when modulated at frequencies above 5 kHz, as the white light is produced by optically stimulating emission from phosphor.
- Correlated color temperature. The wavelength range corresponding to >10% power is approximately 435 675 nm.

Specifications for LED with Collimating Microscope Adapter Attached

Leç	gend
LED Mounted to a Heat Sink in a Ø57.0 mm Red Housing	LED Mounted to a Heat Sink in a Ø30.5 mm Black Housing

The section of the housing that holds the collimation optics is the same size for all LEDs that share the same item # suffix, regardless of the size of the heat sink.

Item # Su	K 1	-C1	-C2	-C4	CE.			
item # Sumx		-01	-62	-04	-C5			
Compatib	le Microscope ^a	Olympus BX and IX	Leica DMI	Zeiss Axioskop and	Nikon Eclipse (Bayonet			
				Examiner ^b	Mount)			
Beam Dia	meter ^{c,d}	50 mm	37 mm	44 mm	43 mm			
Beam Are	a ^c	1960 mm ²	1960 mm² 1080 mm² 1520 mm² 1450 m					
Item #	Included		Total Bea	D d				
Prefix	Collimation Lens		lotal Bea	m Power*				
M365L2	ACL5040U-A	120 mW	60 mW	80 mW	80 mW			
M365LP1	ACL5040U-A	505 mW	350 mW	415 mW	400 mW			
M385L2	ACL5040U-A	170 mW	90 mW	110 mW	120 mW			
M385LP1	ACL5040U-A	795 mW	520 mW	660 mW	630 mW			
M405L3	ACL5040U-A	N/A	440 mW	600 mW	565 mW			
M405L4	ACL5040U-A	510 mW	N/A	N/A	N/A			
M405LP1	ACL5040U-A	750 mW	750 mW 450 mW		570 mW			
M455L3	ACL5040U-A	500 mW	360 mW	430 mW	400 mW			
M470L3	ACL5040U-A	350 mW	250 mW	310 mW	300 mW			

Thorlabs.com - Collimated LED Light Sources for Microscopy

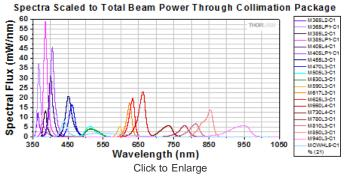
M940L3 MCWHL5	ACL5040U-B ACL5040U-A	430 mW 440 mW	320 mW 320 mW	380 mW 380 mW	340 mW 340 mW
M850L3	ACL5040U-B	480 mW	330 mW	400 mW	370 mW
M810L3	ACL5040U-B	245 mW	210 mW	230 mW	225 mW
M780L3	ACL5040U-B	210 mW	130 mW	180 mW	170 mW
M730L4	ACL5040U-B	240 mW	165 mW	195 mW	208 mW
M660L4	ACL5040U-A	590 mW	400 mW	570 mW	520 mW
M625L3	ACL5040U-A	380 mW	270 mW	-	300 mW
M617L3	ACL5040U-A	320 mW	230 mW	280 mW	260 mW
M590L3	ACL5040U-A	80 mW	60 mW	70 mW	70 mW
M530L3	ACL5040U-A	170 mW	130 mW	150 mW	150 mW
M505L3	ACL5040U-A	210 mW	150 mW	180 mW	170 mW

- Standard or Epi-Illumination Port Required.
- These adapters are compatible with any Zeiss microscopes that use the same dovetail as the Zeiss Axioskop and Examiner microscopes.
- Due to variations in the manufacturing process and operating parameters such as temperature and current, the total beam power, beam diameter, and beam area of any given LED will vary.
- At the output aperture of the collimation package.

Hide Relative Power

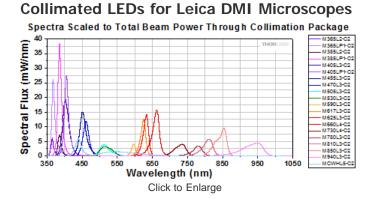
RELATIVE POWER

The actual spectral output and total output power of any given LED will vary due to variations in the manufacturing process and operating parameters, such as temperature and current. The typical total beam power of each collimated LED is specified to help you select an LED that suits your needs. In order to provide a point of comparison for the relative powers of LEDs with different nominal wavelengths, the spectra in the plots below have been scaled to the typical total beam power of each collimated LED. This data is representative, not absolute. An Excel file containing the normalized and scaled spectra for each collimation package can be downloaded using the link below each plot.

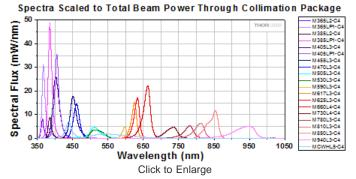


Collimated LEDs for Olympus BX and IX Microscopes

An Excel file containing the data shown in the plot above may be found here.

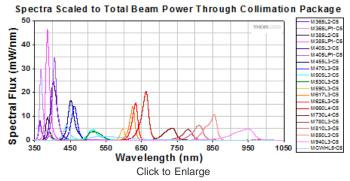


Collimated LEDs for Zeiss Axioskop Microscopes



An Excel file containing the data shown in the plot above may be found here.

Collimated LEDs for Nikon Eclipse Microscopes



An Excel file containing the data shown in the plot above may be found here.

Hide Stability

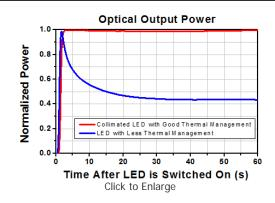
STABILITY

LED Lifetime and Long-Term Power Stability

One characteristic of LEDs is that they naturally exhibit power degradation with time. Often this power degradation is slow, but there are also instances where large, rapid drops in power, or even complete LED failure, occur. LED lifetimes are defined as the time it takes a specified percentage of a type of LED to fall below some power level. The parameters for the lifetime measurement can be written using the notation B_{XX}/L_{YY} , where XX is the percentage of that type of LED that will provide less than YY

percent of the specified output power after the lifetime has elapsed. Thorlabs defines the lifetime of our LEDs as B_{50}/L_{50} , meaning that 50% of the LEDs with a given Item #

will fall below 50% of the initial optical power at the end of the specified lifetime. For example, if a batch of 100 LEDs is rated for 150 mW of output power, 50 of these LEDs can be expected to produce an output power of ≤75 mW after the specified LED lifetime has elapsed.



Optimized Thermal Management

The thermal dissipation performance of these collimated LEDs has been optimized for stable power output. The heat sink is directly mounted to the LED mount so as to provide optimal thermal contact. By doing so, the degradation of optical output power that can be attributed to increased LED junction temperature is minimized (see the graph to the right).

PIN DIAGRAM

Pin Connection - Male

The diagram to the right shows the male connector of the collimated LED assembly. It is a standard M8 x 1 sensor circular connector. Pins 1 and 2 are the connection to the LED. Pin 3 and 4 are used for the internal EEPROM in these LEDs. If using an LED driver that was not purchased from Thorlabs, be careful that the appropriate connections are made to Pin 1 and Pin 2 and that you do not attempt to drive the LED through the EEPROM pins.

P	
11	
110	4
12	

Pin	Specification	Color
1	LED Anode	Brown
2	LED Cathode	White
3	EEPROM GND	Black
4	EEPROM IO	Blue

Hide LED Drivers

LED DRIVERS				
Compatible Drivers	LEDD1B	DC2200 ^a	DC4100 ^{a,b}	DC4104 ^{a,b}
Click Photos to Enlarge				
LED Driver Current Output (Max)	1.2 A	LED1 Terminal: 10.0 A LED2 Terminal: 2.0 A ^c	1.0 A per Channel	1.0 A per Channel
LED Driver Forward Voltage (Max)	12 V	50 V	5 V	5 V
Modulation Frequency Using External Input (Max)	5 kHz	250 kHz ^{d,e}	100 kHz ^e (Simultaneous Across all Channels)	100 kHz ^e (Independently Controlled Channels)
External Control Interface(s)	Analog (BNC)	USB 2.0 and Analog (BNC)	USB 2.0 and Analog (BNC)	USB 2.0 and Analog (8-Pin)
Main Driver Features	Very Compact Footprint 60 mm x 73 mm x 104 mm (W x H x D)	Touchscreen Interface with Internal and External Options for Pulsed and Modulated LED Operation		4 Channels ^b
EEPROM Compatible: Reads Out LED Data for LED Settings	-	~	~	~
LCD Display	-	1	1	1

- Automatically limits to LED's max current via EEPROM readout.
- The DC4100 or DC4104 can power and control up to four LEDs simultaneously when used with the DC4100-HUB. The LEDs on this page all require the DC4100-HUB when used with the DC4100 or DC4104.
- The collimated LEDs sold below are compatible with the LED2 Terminal.
- Small Signal Bandwidth: Modulation not exceeding 20% of full scale current. The driver accepts other waveforms, but the maximum frequency will be reduced.
- The MCWHL5-C LEDs may not turn off completely when modulated at frequencies above 5 kHz, as the white light is produced by optically stimulating emission from phosphor.

Hide LED Selection Guide

LED SELECTION GUIDE

	Light Emitting Diode (LED) Selection Guide										
(Click Representative Photo to Enlarge;		1				N		S			

Not to Scale) Wavelength	Unmounted LEDs	Pigtailed LEDs	LEDs in SMT Packages	PCB- Mounted LEDs	Heatsink- Mounted LEDs	Collimated LEDs for Microscopy (Item # Prefix ^a)	Fiber- Coupled LEDs ^b	High-Power LEDs for Microsocopy	4- Wavelength LED Source Options ^c	LED Arrays
Single Color L	EDs									
245 nm	LED245W (0.07 mW)	-	-	-	-	-	-	-	-	-
250 nm	LED250J (1 mW Min)	-	-	-	-	-	-	-	-	-
255 nm	LED255J (1 mW Min)	-	-	-	-	-	-	-	-	-
260 nm	LED260W (0.3 mW) LED260J (1 mW Min)	-	-	-	-	-	-	-	-	-
265 nm	-	-	-	M265D2 (10 mW Min)	M265L3 (10 mW Min)	-	-	-	-	-
275 nm	LED275W (0.8 mW) LED275J (1 mW Min)	-	-	M275D2 (45 mW Min)	M275L4 (45 mW Min)	-	-	-	-	-
280 nm	LED280J (1 mW Min)	-	-	-	-	-	-	-	-	-
285 nm	LED285W (0.8 mW)	-	-	M285D3 (50 mW Min)	M285L5 (50 mW Min)	-	M285F4 (420 μW)	-	-	-
290 nm	LED290W (0.8 mW)	-	-	-	-	-	-	-	-	-
300 nm	LED300W (0.5 mW)	-	-	M300D3 (26 mW Min)	M300L4 (26 mW Min)	-	M300F2 (320 μW)	-	-	-
315 nm	LED315W (0.6 mW)	-	-	-	-	-	-	-	-	-
340 nm	LED341W (0.33 mW)	-	-	M340D3 (53 mW Min)	M340L4 (53 mW Min)	-	M340F3 (1.06 mW)	-	-	-
365 nm	-	-	-	M365D1 (190 mW Min) M365D2	M365L2 (190 mW Min) M365LP1	M365L2 (60 mW) ^d M365LP1	M365F1 (4.1 mW) M365FP1	SOLIS-365C (3.0 W) ^e	Available (85 mW)	LIU365A (31 mW)
375 nm	LED375L (1 mW) LED370E (2.5 mW)	-	-	(1150 mW Min) M375D4 (1270 mW Min)	(11-50 mW Min) M375L4 (1270 mW Min)	(350 mW) ^d	(15.5 mW) M375F2 (4.23 mW)	-	-	-
385 nm	LED385L (5 mW)	-	-	M385D1 (270 mW Min)	M385L2 (270 mW Min)	M385L2 (90 mW) ^d	M385F1 (10.7 mW)	SOLIS-385C	Available (95 mW)	-
				M385D2 (1650 mW Min)	M385LP1 (1650 mW Min)	M385LP1 (520 mW) ^d	M385FP1 (23.2 mW)	(4.0 W) ^e	(33 11100)	
395 nm	LED395L (6 mW)	-	-	M395D3 (400 mW Min)	M395L4 (400 mW Min)	-	M395F3 (6.8 mW)	-	-	-
Wavelength	Unmounted LEDs	Pigtailed LEDs	LEDs in SMT Packages	PCB- Mounted LEDs	Heatsink- Mounted LEDs	Collimated LEDs for Microscopy (Item # Prefix ^a)	Fiber- Coupled LEDs ^b	High-Power LEDs for Microsocopy	4- Wavelength LED Source Options ^c	LED Arrays

Single Color LE	Ds									
405 nm	LED405L (6 mW) LED405E	-	-	M405D2 (1500 mW Min)	M405L4 (1000 mW Min) M405LP1	M405L3 (440 mW) ^d M405L4 (510 mW) ^f M405LP1	M405F1 (3.7 mW) M405FP1	SOLIS-405C (3.9 W) ^e	Available (290 mW)	-
	(10 mW)				(1500 mW Min)	(450 mW) ^d	(24.3 mW)			
415 nm	-	-	-	M415D2 (1640 mW Min)	M415L4 (1310 mW Min) M415LP1 (1640 mW Min)		M415F3 (21.3 mW)	-	-	-
420 nm	-	-	-	-	-	-	-	-	Available (95 mW)	-
430 nm	LED430L (8 mW)	-	-	M430D2 (490 mW Min)	M430L4 (490 mW Min)	-	-	-	-	-
445 nm	-	-	-	-	-	-	-	SOLIS-445C (5.4 W) ^e	-	-
450 nm	LED450L (7 mW)	-	LEDS450 (250 mW)	M450D3 (1850 mW Min)	M450LP1 (1850 mW Min)	-	-	-	-	-
455 nm	-	-	-	M455D2 (900 mW Min)	M455L3 (900 mW Min)	M455L3 (360 mW) ^d	M455F1 (11.0 mW)	-	Available (310 mW)	-
465 nm	LED465E (20 mW)	-	-	-	-	-	-	-	-	-
470 nm	LED470L (170 mW)	EP470S04 (18 mW Min) EP470S10 (100 mW Min)	. <u>-</u>	M470D2 (650 mW Min)	M470L3 (650 mW Min)	M470L3 (250 mW) ^d	M470F3 (17.2 mW)	-	Available (250 mW)	LIU470A (253 mW)
490 nm	LED490L (3 mW)	-	-	M490D3 (205 mW Min)	M490L4 (205 mW Min)	-	M490F3 (2.3 mW)	-	Available (50 mW)	-
505 nm	LED505L (4 mW)	-	-	M505D2 (400 mW Min)	M505L3 (400 mW Min)	M505L3 (150 mW) ^d	M505F3 (11.7 mW)	-	Available (170 mW)	-
525 nm	LED525E (2.6 mW Max) LED525L (4 mW) LED528EHP (7 mW)	-	-	-	-	-	-	SOLIS-525C (2.4 W) ^e	-	LIU525A (111 mW)
530 nm	-	-	-	M530D2 (350 mW Min)	M530L3 (350 mW Min)	M530L3 (130 mW) ^d	M530F2 (6.8 mW)	-	Available (100 mW)	-
555 nm	LED555L (1 mW)	-	-	-	-	-	-	-	-	-
565 nm	-	-	-	M565D2 (880 mW Min)	M565L3 (880 mW Min)	-	M565F3 (13.5 mW)	-	Available (106 mW)	-
570 nm	LED570L (0.35 mW)	-	-	-	-	-	-	-	-	-
590 nm	LED590L (2 mW)	EP590S04 (3.5 mW Min) EP590S10	_	M590D2 (160 mW Min)	M590L3 (160 mW Min)	M590L3 (60 mW) ^d	M590F2 (1.85 mW)	-	Available (65 mW)	LIU590A (109 mW)
	LED591E (2 mW)	(18 mW Min)								
				M595D2	M595L3		M595F2			

595 nm	-	-	-	(445 mW Min)	(445 mW Min)	-	(8.7 mW)	-	-	-
Wavelength	Unmounted LEDs	Pigtailed LEDs	LEDs in SMT Packages	PCB- Mounted LEDs	Heatsink- Mounted LEDs	Collimated LEDs for Microscopy (Item # Prefix ^a)	Fiber- Coupled LEDs ^b	High-Power LEDs for Microsocopy	4- Wavelength LED Source Options ^c	LED Arrays
Single Color L	EDs	I				1	1	I	I	1
600 nm	LED600L (3 mW)	-	-	-	-	-	-	-	-	-
610 nm	LED610L (8 mW)	-	-	-	-	-	-	-	-	-
617 nm	-	-	-	M617D2 (600 mW Min)	M617L3 (600 mW Min)	M617L3 (230 mW) ^d	M617F2 (10.2 mW)	-	Available (210 mW)	-
623 nm	-	-	-	-	-	-	-	SOLIS-623C (3.8 W) ^e	-	-
625 nm	LED625L (12 mW)	-	-	M625D2 (700 mW Min)	M625L3 (700 mW Min)	M625L3 (270 mW) ^d	M625F1 (13.2 mW)	-	Available (240 mW)	-
630 nm	LED630L (16 mW)	-	-	-	-	-	-	-	-	LIU630A (208 mW)
635 nm	LED631E (4 mW) LED635L (170 mW)	-	-	-	-	-	-	-	-	-
639 nm	LED630E (7.2 mW)	-	-	-	-	-	-	-	-	-
645 nm	LED645L (16 mW)	-	-	-	-	-	-	-	-	-
660 nm	LED660L (13 mW)	-	-	M660D2 (940 mW Min)	M660L4 (940 mW Min)	M660L4 (400 mW) ^d	M660F1 (14.5 mW)	-	Available (210 mW)	-
670 nm	LED670L (12 mW)	-	-	-	-	-	-	-	-	-
680 nm	LED680L (8 mW)	-	-	M680D2 (180 mW Min)	M680L4 (180 mW Min)	-	M680F3 (2.7 mW)	-	-	-
700 nm	-	EP700S04 (5 mW Min) EP700S10 (30 mW Min)	-	M700D2 (80 mW Min)	M700L4 (80 mW Min)	-	M700F3 (1.7 mW)	-	-	-
730 nm	-	-	-	M730D2 (515 mW Min)	M730L4 (515 mW Min)	M730L4 (165 mW) ^d	-	-	-	-
740 nm	-	-	-	-	-	-	M740F2 (6.0 mW)	-	-	-
750 nm	LED750L (18 mW)	-	-	-	-	-	-	-	-	-
760 nm	LED760L (24 mW)	-	-	-	-	-	-	-	-	-
770 nm	LED770L (22 mW)	-	-	-	-	-	-	-	-	-
780 nm	LED780E (18 mW) LED780L (22 mW)	-	-	M780D2 (200 mW Min) M780D3 (800 mW Min)	M780L3 (200 mW Min) M780LP1 (800 mW Min)	M780L3 (130 mW) ^d	M780F2(7.5 mW)	-	-	LIU780A (315 mW)

800 nm	(20 mW)	-	-	-	-	-	-	-	-	-
810 nm	LED810L (22 mW)	EP810S04 (16 mW) EP810S10 (90 mW)	-	M810D2 (325 mW Min)	M810L3 (325 mW Min)	M810L3 (210 mW) ^d	M810F2 (6.5 mW)	-	-	-
830 nm	LED830L (22 mW)	-	-	-	-	-	-	-	-	-
840 nm	LED840L (22 mW)	-	-	-	-	-	-	-	-	-
850 nm	LED851W (8 mW)	_	_	M850D2 (900 mW Min)	M850L3 (900 mW Min)	M850L3	M850F2	SOLIS-850C	_	LIU850A
000 1111	LED851L (13 mW)			M850D3 (1400 mW)	M850LP1 (1400 mW Min)	(330 mW) ^d	(13.4 mW)	(2.7 W) ^e		(322 mW)
870 nm	LED870E (22 mW) LED870L (24 mW)	-	-	-	-	-	-	-	-	-
880 nm	-	-	-	M880D2 (300 mW Min)	M880L3 (300 mW Min)	-	M880F2 (3.4 mW)	-	-	-
890 nm	LED890L (12 mW)	-	-	-	-	-	-	-	-	-
910 nm	LED910L (10 mW) LED910E (12 mW)	_	-	-	-	-	-	-	-	-
930 nm	LED930L (15 mW)	-	-	-	-	-	-	-	-	-
940 nm	LED940E (18 mW)	-	-	M940D2 (800 mW Min)	M940L3 (800 mW Min)	M940L3 (320 mW) ^d	M940F1 (6.5 mW)	-	-	-
970 nm	LED970L (5 mW)	-	-	M970D3 (600 mW Min)	M970L4 (600 mW Min)	-	M970F3 (8.1 mW)	-	-	-
Wavelength	Unmounted LEDs	Pigtailed LEDs	LEDs in SMT Packages	PCB- Mounted LEDs	Heatsink- Mounted LEDs	Collimated LEDs for Microscopy (Item # Prefix ^a)	Fiber- Coupled LEDs ^b	High-Power LEDs for Microsocopy	4- Wavelength LED Source Options ^c	LED Arrays
Single Color LE										
1050 nm	LED1050E (2.5 mW) LED1050L	-	-	M1050D1 (50 mW Min) M1050D3	M1050L2 (50 mW Min) M1050L4	. <u>-</u>	M1050F1 (1.4 mW) M1050F3	· _	-	-
1070 nm	(4 mW) LED1070L (4 mW) LED1070E (7.5 mW)	_	-	(160 mW Min)	(160 mW Min)	-	(3 mW) -	-	-	-
1085 nm	LED1085L (5 mW)	-	-	-	-	-	-	-	-	-
1200 nm	LED1200E (2.5 mW) LED1200L (5 mW)	-	-	M1200D2 (30 mW Min)	M1200L3 (30 mW Min)	-	-	-	-	-
1300 nm	LED1300E (2 mW) LED1300L	- <u>-</u>	-	M1300D2 (25 mW Min)	M1300L3 (25 mW Min)	-	-	-	-	-

Multi-Color, Bro 455 nm (12.5% ^g) and 640 nm	adband, and	White LEDs	-	MPRP1D2 (275 mW Min)	MPRP1L4 (275 mW Min)	-	-	-	-	-
Wavelength	Unmounted LEDs	Pigtailed LEDs	LEDs in SMT Packages	PCB- Mounted LEDs	Heatsink- Mounted LEDs	Collimated LEDs for Microscopy (Item # Prefix ^a)	Fiber- Coupled LEDs ^b	High-Power LEDs for Microsocopy	4- Wavelength LED Source Options ^c	LED Arrays
4500 nm	LED4600P (0.006 mW Quasi-CW, 0.12 mW Pulsed)	-	-	-	-	-	-	-	-	-
4200 nm	LED4300P (0.01 mW Quasi-CW, 0.2 mW Pulsed)		-	-	-	-	-	-	-	
2350 nm	LED2350P (0.8 mW Quasi-CW, 16 mW Pulsed)	-	-	-	-	-	-	-	-	-
2050 nm	LED2050P (1.1 mW Quasi-CW, 28 mW Pulsed)	-	-	-	-	-	-	-	-	-
1950 nm	LED1900P (1.0 mW Quasi-CW, 25 mW Pulsed)	-	-	-	-	-	-	-	-	-
1850 nm	LED1800P (0.9 mW Quasi-CW, 20 mW Pulsed)	-	-	-	-	-	-	-	-	-
1750 nm	LED1700P (1.2 mW Quasi-CW, 30 mW Pulsed)	-	-	-	-	-	-	-	-	-
1650 nm	LED1600P (1.2 mW)	-	-	M1650D2 (13 mW)	M1650L4 (13 mW)	-	-	-	-	-
1600 nm	(4 mW) LED1600L (2 mW)	-	-	-	-	-	-	-	-	-
1550 nm	LED1550E (2 mW) LED1550L	-	-	M1550D2 (31 mW Min)	M1550L3 (31 mW Min)	-	-	-	-	-
1450 nm	LED1450E (2 mW) LED1450L (5 mW)	. <u>-</u>	-	M1450D2 (31 mW Min)	M1450L3 (31 mW Min)	-	-	-	-	-
	(3.5 mW)									

572 nm and 625 nm	LEDGR (0.09 mW and 0.19 mW)	-	-	-	-	-	-	-	-	-
588 nm and 617 nm	LEDRY (0.09 mW and 0.19 mW)	-	-	-	-	-	-	-	-	-
467.5 nm, 525 nm, and 627.5 nm	LEDRGBE (5.8 mW, 6.2 mW, and 3.1 mW)	-	-	-	-	-	-	-	-	-
430 - 660 nm	LEDWE-15 (13 mW) LEDW7E									
(White)	(15.0 mW) LEDW25E (15.0 mW)	-	-	-	-	-	-	-	-	-
470 - 850 nm (Broadband)	-	-	-	MBB1D1 (70 mW Min)	MBB1L3 (70 mW Min)	-	MBB1F1 (1.2 mW)	-	-	-
6500 K (Cold White)	-	-	-	MCWHD2 (800 mW Min) MCWHD3 (2350 mW Min)	MCWHL5 (800 mW Min) MCWHLP1 (2350 mW Min)	MCWHL5 (320 mW) ^d	-	SOLIS-1C (3.3 W) ^e	-	-
6200 K (Cold White)	-	-	-	-	-	-	MCWHF2 (21.5 mW)	-	-	-
5000 K (Cold White)	-	-	LEDSW50 (110 mW)	-	-	-	-	-	-	-
4600 - 9000 K (Cold White)	-	-	-	-	-	-	-	-	-	LIUCWHA (250 mW)
4000 K (Warm White	-	-	LEDSW40 (115 mW)	-	-	-	MWWHF2 (16.3 mW)	-	-	-
3000 K (Warm White)	-	-	LEDSW30 (100 mW)	MWWHD3 (2000 mW Min)	MWWHL4 (570 mW Min) MWWHLP1 (2000 mW Min)	-	-	SOLIS-2C (3.2 W) ^e	-	-
5700 K (Day Light White)	-	-	-	-	-	-	-	SOLIS-3C (3.5 W)	-	-

These Collimated LEDs are compatible with the standard and epi-illumination ports on the following microscopes: Olympus BX/IX (Item # Suffix: C1), Leica DMI (Item # Suffix: -C2), Zeiss Axioskop (Item # Suffix: -C4), and Nikon Eclipse (Bayonet Mount, Item # Suffix: -C5).

Typical power when used with MM Fiber with Ø400 µm core, 0.39 NA.

Our LED4D 4-Wavelength LED Source is available with select combinations of the LEDs at these wavelengths.

Typical power for LEDs with the Leica DMI collimation package (Item # Suffix: -C2).

Minimum power for the collimated output of these LEDs. The collimation lens is installed with each LED.

Typical power for LEDs with the Olympus BX and IX collimation package (Item # Suffix: -C1).

Percentage of LED intensity that emits in the blue portion of the spectrum, from 400 nm to 525 nm.

Hide Collimated LED Light Sources for Olympus BX and IX Microscopes

Collimated LED Light Sources for Olympus BX and IX Microscopes

- Approximate Beam Diameter: 50 mm
- Approximate Beam Area: 1960 mm²
- AR-Coated Aspheric Collimation Lens (EFL: 40 mm)

See the Specs Tab for a Complete List of Specifications

Cable Length: 2 m

Item #	Color ^a	Housing	Total Beam Power ^b	Item #		Color ^a	Color ^a Housing
//365L2-C1	UV	-	120 mW	M590L3-C1		Amber	Amber
1365LP1-C1 ^c	UV		505 mW	M617L3-C1		Orange	Orange
385L2-C1	UV	-	170 mW	M625L3-C1		Red	Red
385LP1-C1 ^c	UV		795 mW	M660L4-C1		Deep Red	Deep Red
W405L4-C1	UV	-	510 mW	M730L4-C1	Ι	Far Red	Far Red
W405LP1-C1 ^c	UV		750 mW	M780L3-C1		IR	IR 📕
M455L3-C1	Royal Blue		500 mW	M810L3-C1		IR	IR 📕
M433L3-C1	Blue		350 mW	M850L3-C1		IR	IR 📕
M470L3-C1	Cyan		210 mW	M940L3-C1		IR	IR 📕
M530L3-C1	Green		170 mW	MCWHL5-C1		Cold White	Cold White

• Due to variations in the manufacturing process and operating parameters such as temperature and current, the actual spectral output of any given LED will vary. Output plots are only intended to be used as a guideline.

 After collimation package. Due to variations in the manufacturing process and operating parameters such as temperature and current, the total beam power of any given LED will vary.

• These LEDs have a higher output power and are mounted to a Ø57.0 mm heat sink for increased heat dissipation.



Click to Enlarge

Part Number	Description	Price	Availabilit
M365L2-C1	365 nm, 120 mW (Typ.) Collimated LED for Olympus BX & IX, 700 mA	\$753.78	Today
M365LP1-C1	365 nm, 505 mW (Typ.) Collimated LED for Olympus BX & IX, 1700 mA	\$554.88	Today
M385L2-C1	385 nm, 170 mW (Typ.) Collimated LED for Olympus BX & IX, 700 mA	\$753.78	Today
M385LP1-C1	385 nm, 795 mW (Typ.) Collimated LED for Olympus BX & IX, 1700 mA	\$554.88	Today
M405L4-C1	NEW! 405 nm, 510 mW (Typ.) Collimated LED for Olympus BX & IX, 1000 mA	\$467.16	Today
M405LP1-C1	405 nm, 750 mW (Typ.) Collimated LED for Olympus BX & IX, 1400 mA	\$554.88	Today
M455L3-C1	455 nm, 500 mW (Typ.) Collimated LED for Olympus BX & IX, 1000 mA	\$544.68	Today
M470L3-C1	470 nm, 350 mW (Typ.) Collimated LED for Olympus BX & IX, 1000 mA	\$544.68	Today
M505L3-C1	505 nm, 210 mW (Typ.) Collimated LED for Olympus BX & IX, 1000 mA	\$544.68	Today
M530L3-C1	530 nm, 170 mW (Typ.) Collimated LED for Olympus BX & IX, 1000 mA	\$544.68	Today
M590L3-C1	590 nm, 80 mW (Typ.) Collimated LED for Olympus BX & IX, 1000 mA	\$467.16	Today
M617L3-C1	617 nm, 320 mW (Typ.) Collimated LED for Olympus BX & IX, 1000 mA	\$467.16	Today
M625L3-C1	625 nm, 380 mW (Typ.) Collimated LED for Olympus BX & IX, 1000 mA	\$339.00	Today
M660L4-C1	660 nm, 590 mW (Typ.) Collimated LED for Olympus BX & IX, 1200 mA	\$467.16	Today
M730L4-C1	730 nm, 240 mW (Typ.) Collimated LED for Olympus BX & IX, 1000 mA	\$517.14	Lead Time
M780L3-C1	780 nm, 210 mW (Typ.) Collimated LED for Olympus BX & IX, 800 mA	\$517.14	Today
M810L3-C1	810 nm, 245 mW (Typ.) Collimated LED for Olympus BX & IX, 500 mA	\$517.14	Today
M850L3-C1	850 nm, 480 mW (Typ.) Collimated LED for Olympus BX & IX, 1200 mA	\$517.14	Today
M940L3-C1	940 nm, 430 mW (Typ.) Collimated LED for Olympus BX & IX, 1000 mA	\$517.14	Today
MCWHL5-C1	6500 K, 440 mW (Typ.) Collimated LED for Olympus BX & IX, 1000 mA	\$498.78	Today

Hide Collimated LED Light Sources for Leica DMI Microscopes

Collimated LED Light Sources for Leica DMI Microscopes

Approximate Beam Diameter: 37 mm

Approximate Beam Area: 1080 mm²

AR-Coated Aspheric Collimation Lens (EFL = 40 mm)

See the Specs Tab for a Complete List of Specifications

Cable Length: 2 m

Item #	Color ^a	Housing	Total Beam Power ^b	Item #	Color ^a	Housing	Total Beam Power ^b
M365L2-C2	UV	-	60 mW	M590L3-C2	Amber		60 mW
M365LP1-C2 ^c	UV		350 mW	M617L3-C2	Orange		230 mW
M385L2-C2	UV	-	90 mW	M625L3-C2	Red		270 mW
M385LP1-C2 ^c	UV		520 mW	M660L4-C2	Deep Red		400 mW
M405L3-C2	UV	-	440 mW	M730L4-C2	Far Red		165 mW
M405LP1-C2 ^c	UV		450 mW	M780L3-C2	IR		130 mW
M455L3-C2	Royal Blue		360 mW	M810L3-C2	IR		210 mW
M470L3-C2	Blue		250 mW	M850L3-C2	IR		330 mW
M505L3-C2			150 mW	M940L3-C2	IR		320 mW
	Cyan			MCWHL5-C2	Cold White		320 mW
M530L3-C2	Green		130 mW		1	1	

• Due to variations in the manufacturing process and operating parameters such as temperature and current, the actual spectral output of any given LED will vary. Output plots are only intended to be used as a guideline.

After collimation package. Due to variations in the manufacturing process and operating parameters such as temperature and current, the total beam power of any given LED will vary.

• These LEDs have a higher output power and are mounted to a Ø57.0 mm heat sink for increased heat dissipation.



Click to Enlarge

Part Number	Description	Price	Availability
M365L2-C2	365 nm, 60 mW (Typ.) Collimated LED for Leica DMI, 700 mA	\$753.78	Today
M365LP1-C2	365 nm, 350 mW (Typ.) Collimated LED for Leica DMI, 1700 mA	\$578.34	Today
M385L2-C2	385 nm, 90 mW (Typ.) Collimated LED for Leica DMI, 700 mA	\$753.78	Today
M385LP1-C2	385 nm, 520 mW (Typ.) Collimated LED for Leica DMI, 1700 mA	\$578.34	Today
M405L3-C2	405 nm, 440 mW (Typ.) Collimated LED for Leica DMI, 1000 mA	\$467.16	Today
M405LP1-C2	405 nm, 450 mW (Typ.) Collimated LED for Leica DMI, 1400 mA	\$578.34	Today
M455L3-C2	455 nm, 360 mW (Typ.) Collimated LED for Leica DMI, 1000 mA	\$544.68	Today
M470L3-C2	470 nm, 250 mW (Typ.) Collimated LED for Leica DMI, 1000 mA	\$544.68	5-8 Days
M505L3-C2	505 nm, 150 mW (Typ.) Collimated LED for Leica DMI, 1000 mA	\$544.68	Today
M530L3-C2	530 nm, 130 mW (Typ.) Collimated LED for Leica DMI, 1000 mA	\$544.68	Today
M590L3-C2	590 nm, 60 mW (Typ.) Collimated LED for Leica DMI, 1000 mA	\$467.16	Today
M617L3-C2	617 nm, 230 mW (Typ.) Collimated LED for Leica DMI, 1000 mA	\$467.16	Today
M625L3-C2	625 nm, 270 mW (Typ.) Collimated LED for Leica DMI, 1000 mA	\$339.00	5-8 Days
M660L4-C2	660 nm, 400 mW (Typ.) Collimated LED for Leica DMI, 1200 mA	\$467.16	5-8 Days
M730L4-C2	730 nm, 165 mW (Typ.) Collimated LED for Leica DMI, 1000 mA	\$517.14	Today
M780L3-C2	780 nm, 130 mW (Typ.) Collimated LED for Leica DMI, 800 mA	\$517.14	Today
M810L3-C2	810 nm, 210 mW (Typ.) Collimated LED for Leica DMI, 500 mA	\$517.14	Today
M850L3-C2	850 nm, 330 mW (Typ.) Collimated LED for Leica DMI, 1200 mA	\$517.14	Today
M940L3-C2	940 nm, 320 mW (Typ.) Collimated LED for Leica DMI, 1000 mA	\$517.14	Today
MCWHL5-C2	6500 K, 320 mW (Typ.) Collimated LED for Leica DMI, 1000 mA	\$498.78	Today

Collimated LED Light Sources for Nikon Eclipse (Bayonet Mount) Microscopes

- Approximate Beam Diameter: 43 mm
- Approximate Beam Area: 1450 mm²
- AR-Coated Aspheric Collimation Lens (EFL: 40 mm)
- See the Specs Tab for a Complete List of Specifications
- Cable Length: 2 m

Color ^a	Housing	Total Beam Power ^b	Item #	Color ^a	Housing	Total Beam Power ^b
UV		80 mW	M590L3-C5	Amber		70 mW
UV		415 mW	M617L3-C5	Orange		260 mW
UV		120 mW	M625L3-C5	Red		300 mW
UV		660 mW	M660L4-C5	Deep Red		520 mW
UV	-	565 mW	M730L4-C5	Far Red		208 mW
UV		580 mW	M780L3-C5	IR		170 mW
Roval Blue		400 mW	M810L3-C5	IR		225 mW
,			M850L3-C5	IR		370 mW
			M940L3-C5	IR		340 mW
		-	MCWHL5-C5	Cold White		340 mW
	UV UV UV UV UV	UVImage: constraint of the second	UV Image: state of the state o	UV 80 mW M590L3-C5 UV 120 mW M617L3-C5 UV 120 mW M625L3-C5 UV 660 mW M660L4-C5 UV 565 mW M730L4-C5 UV 580 mW M810L3-C5 Royal Blue 400 mW M850L3-C5 Blue 300 mW M780L3-C5 M810L3-C5 M850L3-C5 M850L3-C5 M850L3-C5 M940L3-C5 M940L3-C5	UVMathematicationMathematicationUVMathematicationM590L3-C5AmberUVM15 mWM617L3-C5OrangeUVM600L4-C5Deep RedUVM600L4-C5Deep RedUVS65 mWM730L4-C5Far RedUVS80 mWM810L3-C5IRRoyal BlueM00 mWM850L3-C5IRBlue300 mWM840L3-C5IRM940L3-C5IRM940L3-C5IRM940L3-C5IRM240L3-C5IRM340L3-C5IRM240L3-C5IRM340L3-C5IRM240L3-C5IRM340L3-C5IRM340L3-C5IR	UVMarketNormalUVMarket80 mWUVMarketUVMarketUVMarketUVMarketUVMarketUVMarketUVMarketUVMarketUVMarketUVMarketUVMarketUVMarketUVMarketUVMarketUVMarketUVMarketMarketMarketUVMarket

• Due to variations in the manufacturing process and operating parameters such as temperature and current, the actual spectral output of any given LED will vary. Output plots are only intended to be used as a guideline.

 After collimation package. Due to variations in the manufacturing process and operating parameters such as temperature and current, the total beam power of any given LED will vary.

• These LEDs have a higher output power and are mounted to a Ø57.0 mm heat sink for increased heat dissipation.



Part Number Description Price Availability M365L2-C5 365 nm, 80 mW (Typ.) Collimated LED for Nikon Eclipse, 700 mA \$788.46 Today M365LP1-C5 365 nm, 415 mW (Typ.) Collimated LED for Nikon Eclipse, 1700 mA \$624.24 Today M385L2-C5 385 nm, 120 mW (Typ.) Collimated LED for Nikon Eclipse, 700 mA \$788.46 Todav M385LP1-C5 385 nm, 660 mW (Typ.) Collimated LED for Nikon Eclipse, 1700 mA \$624.24 Today M405L3-C5 405 nm, 565 mW (Typ.) Collimated LED for Nikon Eclipse, 1000 mA \$501.84 Today M405LP1-C5 405 nm, 580 mW (Typ.) Collimated LED for Nikon Eclipse, 1400 mA \$624.24 Today M455L3-C5 455 nm, 400 mW (Typ.) Collimated LED for Nikon Eclipse, 1000 mA \$579.36 Today M470L3-C5 470 nm, 300 mW (Typ.) Collimated LED for Nikon Eclipse, 1000 mA \$579.36 Today M505L3-C5 505 nm, 170 mW (Typ.) Collimated LED for Nikon Eclipse, 1000 mA \$579.36 Today M530L3-C5 530 nm, 150 mW (Typ.) Collimated LED for Nikon Eclipse, 1000 mA \$579.36 Today M590L3-C5 590 nm, 70 mW (Typ.) Collimated LED for Nikon Eclipse, 1000 mA \$501.84 Today M617L3-C5 617 nm, 260 mW (Typ.) Collimated LED for Nikon Eclipse, 1000 mA \$501.84 Today 625 nm, 300 mW (Typ.) Collimated LED for Nikon Eclipse, 1000 mA M625L3-C5 \$365.00 Today M660L4-C5 660 nm, 520 mW (Typ.) Collimated LED for Nikon Eclipse, 1200 mA \$467.16 Today M730L4-C5 730 nm, 208 mW (Typ.) Collimated LED for Nikon Eclipse, 1000 mA \$517.14 Today 780 nm, 170 mW (Typ.) Collimated LED for Nikon Eclipse, 800 mA M780L3-C5 \$556.92 Today M810L3-C5 810 nm, 225 mW (Typ.) Collimated LED for Nikon Eclipse, 500 mA \$517.14 Today M850L3-C5 850 nm, 370 mW (Typ.) Collimated LED for Nikon Eclipse, 1200 mA \$556.92 Today M940L3-C5 940 nm, 340 mW (Typ.) Collimated LED for Nikon Eclipse, 1000 mA \$556.92 Today MCWHL5-C5 6500 K, 340 mW (Typ.) Collimated LED for Nikon Eclipse, 1000 mA \$537.54 Today

Collimated LED Light Sources for Zeiss Axioskop and Examiner Microscopes

- Approximate Beam Diameter: 44 mm
- Approximate Beam Area: 1520 mm²
- Compatible with Dovetail Used in Zeiss Axioskop and Examiner Microscopes
- AR-Coated Aspheric Collimation Lens (EFL: 40 mm)
- See the Specs Tab for a Complete List of Specifications
- Cable Length: 2 m

Item #	Color ^a	Housing	Total Beam Power ^b	Item #	Color ^a	Housing	Total Bea
M365L2-C4	UV		80 mW	M590L3-C4	Amber		70
M365LP1-C4 ^c	UV		400 mW	M617L3-C4	Orange	-	280
M385L2-C4	UV	-	110 mW	M660L4-C4	Deep Red		570
M385LP1-C4 ^c	UV		630 mW	M730L4-C4	Far Red		195 r
M405L3-C4	UV		600 mW	M780L3-C4	IR		180 r
M405LP1-C4 ^c	UV		570 mW	M810L3-C4	IR		230 r
M455L3-C4	Royal Blue		430 mW	M850L3-C4	IR		400 r
M470L3-C4	Blue		310 mW	M940L3-C4	IR		380 n
				MCWHL5-C4	Cold White	-	380 n
M505L3-C4	Cyan		180 mW	-		!	
M530L3-C4	Green		150 mW				

• Due to variations in the manufacturing process and operating parameters such as temperature and current, the actual spectral output of any given LED will vary. Output plots are only intended to be used as a guideline.

· After collimation package. Due to variations in the manufacturing process and operating parameters such as temperature and current, the total beam power of any given LED will vary.

• These LEDs have a higher output power and are mounted to a Ø57.0 mm heat sink for increased heat dissipation.



Part Number	Description	Price	Availability
M365L2-C4	365 nm, 80 mW (Typ.) Collimated LED for Zeiss Axioskop & Examiner, 700 mA	\$753.78	Today
M365LP1-C4	365 nm, 400 mW (Typ.) Collimated LED for Zeiss Axioskop & Examiner, 1700 mA	\$578.34	Today
M385L2-C4	385 nm, 110 mW (Typ.) Collimated LED for Zeiss Axioskop & Examiner, 700 mA	\$753.78	Today
M385LP1-C4	385 nm, 630 mW (Typ.) Collimated LED for Zeiss Axioskop & Examiner, 1700 mA	\$578.34	Today
M405L3-C4	405 nm, 600 mW (Typ.) Collimated LED for Zeiss Axioskop & Examiner, 1000 mA	\$467.16	Today
M405LP1-C4	405 nm, 570 mW (Typ.) Collimated LED for Zeiss Axioskop & Examiner, 1400 mA	\$578.34	Today
M455L3-C4	455 nm, 430 mW (Typ.) Collimated LED for Zeiss Axioskop & Examiner, 1000 mA	\$544.68	Today
M470L3-C4	470 nm, 310 mW (Typ.) Collimated LED for Zeiss Axioskop & Examiner, 1000 mA	\$544.68	5-8 Days
M505L3-C4	505 nm, 180 mW (Typ.) Collimated LED for Zeiss Axioskop & Examiner, 1000 mA	\$544.68	Today
M530L3-C4	530 nm, 150 mW (Typ.) Collimated LED for Zeiss Axioskop & Examiner, 1000 mA	\$544.68	Today
M590L3-C4	590 nm, 70 mW (Typ.) Collimated LED for Zeiss Axioskop & Examiner, 1000 mA	\$467.16	Today
M617L3-C4	617 nm, 280 mW (Typ.) Collimated LED for Zeiss Axioskop & Examiner, 1000 mA	\$467.16	Today
M660L4-C4	660 nm, 570 mW (Typ.) Collimated LED for Zeiss Axioskop & Examiner, 1200 mA	\$501.84	Today
M730L4-C4	730 nm, 195 mW (Typ.) Collimated LED for Zeiss Axioskop & Examiner, 1000 mA	\$556.92	Today
M780L3-C4	780 nm, 180 mW (Typ.) Collimated LED for Zeiss Axioskop & Examiner, 800 mA	\$517.14	Today
M810L3-C4	810 nm, 230 mW (Typ.) Collimated LED for Zeiss Axioskop & Examiner, 500 mA	\$556.92	Today
M850L3-C4	850 nm, 400 mW (Typ.) Collimated LED for Zeiss Axioskop & Examiner, 1200 mA	\$517.14	Today
M940L3-C4	940 nm, 380 mW (Typ.) Collimated LED for Zeiss Axioskop & Examiner, 1000 mA	\$517.14	Today

MCWHL5-C4

Hide Mounted LED Mating Connector

Mounted LED Mating Connector

Pico (M8) Rece	otacle
----------------	--------

- Female 4-Pin for Front Mounting
- 0.5 m Long, 24 AWG Wires
- M8 x 0.5 Panel Mount Thread
- ▶ IP 67 and NEMA 6P Rated

The CON8ML-4 connector can be used to mate mounted LEDs featured on this page to user-supplied power supplies. We also offer a male 4-Pin M8 connector cable (Item # CAB-LEDD1).

Pin	Color	Specification	
1	Brown	LED Anode	
2	White	LED Cathode	Q
3	Black	EEPROM GND	
4	Blue	EEPROM IO	



CON8ML-4 Shown Connected to the 4-Pin M8 Plug of Mounted LED

Part Number	Description	Price	Availability
CON8ML-4	4-Pin Female Mating Connector for Mounted LEDs	\$31.37	Today