



PM310D - May 15, 2018

Item # PM310D was removed from our e-commerce site on May 15, 2018. For informational purposes, this is a copy of the website content at that time and is valid only for the stated product.

OPTICAL POWER METER KITS

Kits Include Meter, Sensor, and Post Assembly **Digital or Analog Meter**

Wavelengths from 200 nm to 25 µm Powers from 500 pW to 10 W





PM130D





Hide Overview

OVERVIEW

Features

- · Includes Console. Sensor, and Mounting Components
- C-Series Meter Consoles Compatible with Other C-Series Sensors
- Large, Easy-to-Read Digital or Analog Display
- USB 2.0 Connectivity and Graphical User Interface
- Rechargeable Battery for 8 hr Remote Operation, AC Adapter Included
- SMA Output (0 to 2 V) on Meters for Monitoring Signal
- Recalibration Services Available

Our optical power meter kits consist of a handheld power and energy meter, a C-Series photodiode or thermal sensor, and a post mounting assembly. The sensor in each of these kits is paired with either a PM100D

Kit Based on the PM100A Analog/Digital Meter

Item #	Power Range Wavelength Range		Sensor Type	Meter Type
PM120VA	50 nW - 50 mW	200 - 1100 nm	Si (S120VC)	Analog/Digital Meter (PM100A)

Kits Based on the PM100D Digital Meter

Item #	Power Range	Wavelength Range	Sensor Type	Meter Type
PM120D	50 nW - 50 mW	400 - 1100 nm	Si (S120C)	Digital Meter (PM100D)
PM121D	500 nW - 500 mW	400 - 1100 nm	Si (S121C)	Digital Meter (PM100D)
PM130D	500 pW - 500 mW ^a	400 - 1100 nm	Slim Si (S130C)	Digital Meter (PM100D)
PM122D	50 nW - 40 mW	700 - 1800 nm	Ge (S122C)	Digital Meter (PM100D)
PM310D	10 mW - 10 W	0.19 - 25 μm	Thermal (S310C)	Digital Meter (PM100D)

Kits Based on the PM200 Touch Screen Meter

It	em #	Power Range	Wavelength Range	Sensor Type	Meter Type
P	M204	50 nW - 50 mW	200 - 1100 nm	Si S120VC	Touch Screen Meter PM200
Р	M201	50 nW - 50 mW	400 - 1100 nm	Si S120C	Touch Screen Meter PM200
Р	M202	500 nW - 500 mW	400 - 1100 nm	Si S121C	Touch Screen Meter PM200
Р	M203	500 pW - 500 mW ^a	400 - 1100 nm	Slim Si S130C	Touch Screen Meter PM200

digital power meter or a PM200 touch screen power meter, except for the PM120VA which includes the PM100A analog/digital power meter. For a full list of available kits, see the tables the right.

Item #	Power Range	Wavelength Range	Sensor Type	Meter Type
PM205	50 nW - 40 mW	700 - 1800 nm	Si S122C	Touch Screen Meter PM200
PM206	10 mW - 10 W	0.19 - 25 μm	Thermal S310C	Touch Screen Meter PM200

a. The PM203 features a sliding neutral density filter. Without the filter, the power measurement range is 500 pW to 5 mW, while with the filter, the range is 5 mW to 500 mW. The position of the ND filter is automatically detected by the power meter.

Suitable for both absolute and

relative power measurements, the PM100A analog/digital power meter is an optical power meter featuring an analog needle display and a supplemental LCD screen. The analog needle is ideal for relative power measurements and for watching small power fluctuations. While available here as part of the PM120VA kit which includes an S120VC sensor, the PM100A is also compatible with all C-Series photodiode sensors and thermal sensors but not with the pyroelectric energy sensors.

The PM100D digital power meter features a menu driven control panel, 4" backlit display, and an SD card slot for storing data. This console is compatible with all of our C-Series sensors for power or energy measurements, including our pyroelectric energy sensors.

The PM200 touch screen power and energy meter offers a brilliant 5.7" touch screen and many enhanced features such as data recording to internal memory or a USB drive and the ability to use uploaded spectral response curves for more accurate power measurements. Additional optional features include a temperature and humidity module and a fiber inspection camera (available soon). Like the PM100D, this console is compatible with all of our C-Series sensors.

All three meters have USB 2.0 connectivity and a rechargeable battery for field work. Please see the *Specs* and *Display* tabs for for more information, or see the PM100A, PM100D, and PM200 full product presentations to learn about all of their features.

The power meters and sensors in these kits can also be purchased individually. Additionally, Thorlabs offers a self-contained wireless power meter and sensor combination designed for both handheld operation and remote control via bluetooth or USB. The features of the PC control software are highlighted in the *Software* tab.

Recalibration Service

Recalibration services are available for our photodiode and thermal power meter sensors and consoles. We recommend recalibrating your Thorlabs sensor and console as a pair; however, each may be recalibrated individually. To order this service for your sensor or combined sensor and console, scroll to the bottom of the page and select the appropriate Item # that corresponds to your sensor. To order this service for only your console, please contact Tech Support.

Hide PM100 Specs

PM100 SPECS

Click here for the complete PM100A product presentation.

PM100A Specifications				
Photodiode Sensor Input (Cu	urrent)			
Measurement Ranges 6 Decades; 50 nA - 5 mA				
Units	W			
Accuracy	±0.2% of Full Scale (5 μA - 5 mA) ±0.5% of Full Scale (50 nA) ±3% Full Scale Analog Meter			
Bandwidth	DC to 100 kHz, Dependent on Sensor and Settings			
Analog Output				
Connector	SMA			
Voltage Range	0 - 2 V			
Bandwidth	Up to 100 kHz, Dependent on Sensor and Settings			
Accuracy	±3%			
General				
Sensor Input	Female DB9 for C-Series Connectors			
Display	Analog Needle with 132 x 32 pixel LCD Readout			
Display Update Rate	20 Hz			

PM100A Specifications		
Display Screens	Numerical, Relative Measurements, Tuning, Statistics, Mechanical Analog Needle	
Memory Card	N/A	
A/D Converter	16 bit	
Computer Connectivity	USB 2.0, Mini USB	
Battery	Li-Polymer 3.7 V, 1300 mAh; up to 8 hrs of Operation	
Dimensions	7.2" x 4.3" x 1.6" (183 mm x 109 mm x 40 mm)	
Operating / Storage Temp	0 to 40 °C / -40 to 70 °C	
Mounting	Kickstand, 1/4"-20 Mounting Hole	

Click here for the complete PM100D product presentation.

PM100D Specifications				
Photodiode Sensor Input (Current)				
Measurement Ranges	6 Decades; 50 nA - 5 mA			
Units	W, dBm, W/cm ² , A			
Accuracy	±0.2% of Full Scale (5 μA - 5 mA) ±0.5% of Full Scale (50 nA)			
Bandwidth	DC to 100 kHz, Dependent on Sensor and Settings			
Thermopile Sensor Input (Vo	ltage)			
Measurement Ranges	4 Decades; 1 mV - 1 V			
Units	W, dBm, W/cm ² , V			
Accuracy	±0.5% of Full Scale (10 mV - 1 V) ±1% of Full Scale (1 mV)			
Bandwidth	DC to 10 Hz, Dependent on Sensor and Settings			
Time Constant Correction	1 - 30 s			
Analog Output				
Connector	SMA			
Voltage Range	0 - 2 V			
Bandwidth	Up to 100 kHz, Dependent on Sensor and Settings			
Accuracy	±3%			
General				
Sensor Input	Female DB9 for C-Series Connectors			
Display	3.2" x 2.4" (81.4 mm x 61 mm), 320 x 240 pixels			
Display Update Rate	20 Hz			
Display Screens	Numerical, Bar Graph, Trend Graph, Statistics, Simulated Analog Needle			
Memory Card	SD, 1 GB			
A/D Converter	16 bit			
Computer Connectivity	USB 2.0, Mini USB			
Battery	Li-Polymer 3.7 V, 1300 mAh; up to 8 hrs of Operation			
Dimensions	7.2" x 4.3" x 1.6" (183 mm x 109 mm x 40 mm)			
Operating / Storage Temp	0 to 40 °C / -40 to 70 °C			
Mounting	Kickstand, 1/4"-20 Mounting Hole			

Hide PM100A Display

PM100A DISPLAY

PM100A Display		
Standard Absolute Measurements Relative Measurements		

PM100A Display P 34pW R 89.8pW R 635nm Shows positive or negative power deviation from an initially zeroed position This display shows the current absolute power values on both the mechanical (needle in middle position). The offset and the absolute power value will be needle and the LCD display. displayed in two sub displays in negative presentation. **Power Tuning with Sound Support Statistics Screen** 29.35 µW 25.29 µW 29.42 µW 26.89 µW Pact Pmin Pmax Pavg This display shows the maximum reached power level. A display showing the current, min, max, and average power. The level can be reset to the actual power level. All items can be reset to restart data sampling. **Wavelength Setting** 535 nm 814nm 1310nm 956 nm 1550 nm 633 nm 785nm **| 1067nm∢** 1067nm Select:OK Edit:Hold OK Exit:X Configuration screen to set the wavelength of the incident beam. Easy switching between 9 user preconfigurable wavelengths.

Hide PM100D Display

PM100D DISPLAY

	PM100D Display				
Numeric Screen (Power Mode)		Numeric Screen (Energy Mode)			
\$50.53 yw 49.71 y 5 y 50.89 y 100.00 y	out of the optical power, a par graph function with		A display with the same option as on the left for optical energy read outs.		
Trend Graph (Power Mode)		Needle Tuning (Power Mode)			
2004/20 1/2004/20 1/2004/20 1/2004/20 1/2004/20 1/2004/20 1/2004/20 1/2004/20 1/2004/20 1/2004/20 1/2004/20 1/2004/20 1/2004/2004/2004/2004/2004/2004/2004/200	For laser tuning and beam alignment to visualize changes and trends together with an additional 4-digit numerical value of the absolute power.	\$100.000 \$10	A display imitating an analog needle together with an additional 4-digit numerical value for laser tuning tasks. A special feature is a resettable max hold indicator and a shiftable tuning sound.		
Pulse Chart (Energy Mode)		Statistics Scre	een (Power Mode)		
STOC	Like the Trend Graph (Power Mode), this shows changes and trends together with an additional 4-digit numerical value of the absolute energy of incident beam pulses.	Act Value (NA) pr - 224 dis Pr P	The statistics display shows the actual, minimum, maximum and mean value in linear and logarithmic representation; further the standard deviation, the max/min ratio, the number of samples and the elapsed time.		

Common Display Elements

- Header line with sensor information, date/time, and battery state
- Status line with warning annunciators
- Bar graph and configurable left and right sub display areas to display a minimum and a maximum value or a ratio of both values (numerical screen only)
- Tool tip text above the menu
- Easily accessible menu via buttons

Hide PM200 Specs

PM200 SPECS

Click here for the complete PM200 product presentation.

PM200 Specifications

	PM200 Specifications	
Detector Compatibility	Photodiode Sensors S100C Series Thermal Sensors S300C Series Pyroelectric Sensors ES100C/ES200C Series Photodiode Sensors: 5 mA (Max)	
	Thermopile Sensors: 1 V (Max) Pyroelectric Sensors: 100 V (Max)	
Display Type	5.7" TFT, 640 x 480 Pixels, 18 bit Color	
Viewing Area	118 mm x 88 mm	
Display Update Rate	Max 15 Hz	
Display Format	Numerical, Bargraph, Trendgraph, Statistics, Simulated Analog Needle	
Backlight Display	LED, Adjustable	
Overall Dimensions (H x W x D)	170 mm x 125 mm x 38 mm	
Features	Rotatable Two Position Kickstand, Removable Rubberboot, Touch-Pen, Fixture for Optional Fiber Inspection Camera	
Weight	0.57 kg	
Operating Temperature	0 °C to 40 °C	
Storage Temperature	-40 °C to 70 °C	
Current Input (Photodiode	Sensors)	
Connector	DB9F, Left Side	
Units	W, dBm, W/cm², A	
Measurement Ranges	6 Decades; 50 nA - 5 mA Ranges Selectable in W, Sensor Dependent	
Display Resolution	1 pA / Responsivity Value (A/W)	
AD Converter	16 bit	
Accuracy	±0.2% full scale (5 μA - 5 mA) ±0.5% full scale (50 nA)	
Bandwidth	DC - 100 kHz, Dependent on Sensor and Settings	
Wavelength Correction	nm (A/W)	
Beam Area Setting	Diameter 1/e² or Rectangular x,y	
Voltage Input (Thermopile	Sensors)	
Connector	DB9F, Left Side	
Units	W, dBm, W/cm², V	
Measurement Ranges	4 Decades; 1 mV - 1 V Ranges Selectable in W, Sensor Dependent	
Display Resolution	1 μV / Responsivity Value (V/W)	
AD Converter	16 bit	
Accuracy	±0.5% f.s. (10 mV - 1 V) ±1% f.s. (1mV)	
Bandwidth	DC - 10 Hz, Dependent on Sensor and Settings	
Time Constant Correction Range	1 - 30 s	
Wavelength Correction	Sensor Dependent; nm, (V/W)	
Beam Area Setting	Diameter 1/e² or Rectangular x,y	
Voltage Input (Pyro Sensor	rs)	
Connector	DB9F, Left Side	
Units	J, J/cm², W, W/cm², V	
Measurement Ranges	4 Decades; 200 mV - 2V - 20 V - 100 V Ranges Selectable in J, Sensor Dependent	
	100 µV / Responsitivity Value (V/J)	
Display Resolution	100 pv / responsitivity value (v/o)	

PM200 Specifications			
Accuracy ± 0.5% full scale			
Trigger Threshold	0.1% - 99.9% full scale		
Max Repetition Rate	3 kHz		
Wavelength Correction	Sensor Dependent (nm, V/J)		
Beam Area Setting	Diameter 1/e² or Rectangular x,y		

PM200 Specifications (Continued)				
Analog Output				
Connector	Audio 3.5 mm, Left Side			
Signal	Amplified Input Signal - Not Corrected			
Voltage Range	0 to 2 V			
Accuracy	±3%			
Bandwidth	up to 100 kHz, Dependent on Sensor and Settings			
Auxiliary In-/Output				
Connector	2 x 6 Pins, 0.1" Socket, Top Side			
Function	External Trigger Input 4 x GPIO 2 x 10 bit ADC			
Sensor Temperature Control				
Supported Temperature Sensor	Thermistor			
Temperature Measurement Range	-10 °C to +80 °C			
Sound				
Туре	Speaker 300 Hz - 5 kHz			
Function	Laser Tuning Support, Console Function Support			
Memory				
Туре	Nand Flash			
Size	128 MB			
Interfaces				
Туре	USB2.0			
Connector (Host)	Mini USB, Top Side			
Connector (Device)	USB Type A, Left Side			
Power Management				
Battery	LiPo 3.7 V 2600 mAh			
Charger / DC Input	5 V / 2 A			
Power Connector	Center Hole			
Included Accessories				
Hardcase	For Console and Sensor(s)			
External Power Supply	5 VDC / 2.4 A with Power Cord			
USB Cable	USB Type A Connector to Mini USB Connector (2 m)			
Cable for Analog Output	3.5 mm Audio Connector to Flying Leads (2 m)			
External Memory	USB Flash Drive 2 GB			
Instrument Drivers	on USB Flash Drive			
Application Software	on USB Flash Drive			
User Manual	Quick Reference as Hardcopy, Manual on USB Flash Drive			
Optional Accessories				
Environmental Measurement Module	Displays Temperature and Relative Humidity			
Fiber Inspection Camera Module	Monochrome Fiber Inspection Camera with Power Measurement Capability			
	tions please visit the Photodiode Power			

For a full list of the sensor head specifications please visit the Photodiode Power Sensors, Thermal Power Sensors, or Pyroelectric Energy Sensors pages.

Hide PM200 Display

PM200 DISPLAY

Click Here for an Interactive PM200 Touch Screen Demo

Features

- Header Line with Info About the Sensor, Date/Time, and Battery State
- Vertical Navigation Bar on the Right
- 90° Screen Flip According to Device Orientation Configurable Widgets on Most Screens
- Selectable Color Scheme for All Screens

Numeric Display

Click to Enlarge

The large power or energy readout is the main element of the numeric display. Supplementary display icons can be added to show various pieces of information. (e.g., a corresponding bar graph scale with integrated min-max indicators offers a quasi-analog view of the data). All display elements can be quickly configured.

Measurement Settings



Click to Enlarge

This screen provides overview and control over all settings of the connected sensor. Additionally, the logging stop criteria and logging interval are configured here.

Needle Display



The needle display with its minimum and maximum indicators is very convenient for laser tuning. The large numeric display below the gauge provides an exact power

readout. This screen offers the same

convenient configuration features as the

numeric display.

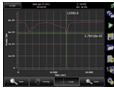
File Manager



Click to Enlarge

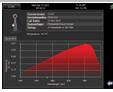
The file manager provides access to the local drive or to a user-supplied USB flash drive. Typically logging files, user calibration, or correction curves are stored here.

Graph Display



Click to Enlarge

The graph display shows the power or energy reading as a function of time. While recording data, this screen can be toggled with the statistic display. Directly after recording or after loading stored data, you can zoom into the graph and set a cursor for data analysis.



Click to Enlarge

Sensor Information

The sensor information screen shows sensor-relevant data and the response curve with indicators for minimum, maximum, and set wavelength, which are stored in the sensor EEPROM.

Statistic Display



Click to Enlarge

On the statistics screen, all important parameters are calculated and displayed in linear and logarithmic format. The numbers are supported by a histogram, which can be enlarged. All data is initially stored to a temporary file that can be saved.

Color Schemes



Click to Enlarge

On the color scheme display the display color can be adjusted for own preference and best visibility.

Settings Page



Click to Enlarge

The settings page offers easy access to all measurement and system-related settings.

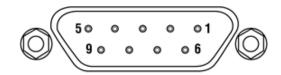
Multi-Language GUI



The language of the GUI can be choosen between 6 different operating languages on the multi-language screen.

The user can customize the display screen by selecting various measurement tasks to be shown on the screen. Some screens are partly configurable by the user, for example, the user can display the min and max values within a certain time period or enable visual and audible peak indicator as a tuning aid.

Sensor Connector D-type Female




Pin	Connection	
1	+5 V (Drive max 50 mA from this pin)	
2	EEPROM Digital I/O	
3	Photodiode Ground (Anode), Thermal and Pyro Sensor Ground, Analog Ground	
4	Photodiode Cathode	
5	Pyro-Electric Sensor +	
6	DGND	
7	PRESENT (Connect this pin via a 1kΩ - 10kΩ resistor to Pin 3 (AGND))	
8	Thermal Sensor +	
9	N.C.	

Analog Output SMA Female



0 ... 2 V

Computer Connection USB Type Mini-B



USB Type Mini-B to Type A Cable Included

Hide Software

SOFTWARE

Compatible Power Meters

- PM100A Analog Power and Energy Meter Console
- PM100D Digital Power and Energy Meter Console
 PM100USB USB Interface Digital Power Meter
- PM200 Touchscreen Power and Energy Meter Console
- PM400 Capacitive Touchscreen Power and Energy Meter Console
- PM160, PM160T, and PM160T-HP Wireless Handheld Power Meters with Bluetooth[®] Technology
- PM16 Series Compact USB Power Meters

The Optical Power Monitor software is not compatible with the PM320E Benchtop Power Meter.

Optical Power Monitor

The Optical Power Monitor GUI software features power measurement, readout from up to eight power meters, and remote wireless operation.

For details on specific software features, please see the user manual, which can be downloaded here.

Users interested in the legacy Power Meter Software can find it by visiting the software page here.

Software

Optical Power Monitor GUI Software for Touchscreen, Handheld, and USB-Interface Power Meters

Features

- Operate up to Eight Power Meters Simultaneously
- Record and Analyze Measurements in Real Time
- Intuitive Analog Display and Graphing Modes
- Configurable Long-Term Data Logging
 Compatible with USB and Bluetooth® Connections

The Optical Power Monitor software GUI enables seamless control of up to eight power meters that are connected via USB or Bluetooth[®] wireless technology^a. The latest software, firmware, drivers, and utilities for these power meters can be downloaded here.

Multiple data measurement and analysis functions are integrated into the GUI package. The interface offers a user-friendly design with minimal use of color and low brightness that is ideal use in dark lab environments while wearing laser safety glasses. Measured data can be displayed in real time as a simulated analog needle, digital values, line graph, or bar graph. Continuously logged and short-term measurements can be recorded for data viewing and analysis at a later point. A built-in statistics mode analyzes measured data and continuously updates to reflect new measurements within the pre-determined measurement period.



Click to Enlarge

Tuning Mode: Simulated analog needle and digital measurement value provided. Delta Mode, enabled above, shows the fluctuation range during the measurement period.



Click to Enlarge

Data Logging: Enable long-term measurement and simultaneous recording from up to eight power meters. Save data as .csv files for later processing while measurement results are displayed in a graph in real time.



Click to Enlarge

Measurement Mode: Set up and configure
up to eight power meters.



Click to Enlarge

Statistics Mode: Calculate numerical statistics for a pre-determined measurement period. The panel displays the analyzed values in a bar graph and the results as numerical values.

The Optical Power Monitor software package installs the GUI, which then can be used to control the touchscreen, handheld, or USB-interface power meters. Firmware updates for supported power meters are also available. Programming examples and drivers for interfacing with our power and energy meter consoles using LabVIEW, Visual C++, Visual C#, and Visual Basic are installed with the software; refer to the manual for details.

Please note that the Optical Power Monitor Software uses different drivers than the Power Meter Utilities Software and Thorlabs recommends using the new driver TLPM.dll. For users who wish to use the legacy Power Meter Software or use custom software designed using the older PM100D.dll driver, a Power Meter Driver Switcher program is included for easy swapping of the installed driver between the two versions.

a. The PM160, PM160T, and PM160T-HP power meters are equipped with Bluetooth® connections.

Hide Analog/Digital or Digital Meter with 50 nW to 50 mW Si Sensor (200 - 1100 nm)

Analog/Digital or Digital Meter with 50 nW to 50 mW Si Sensor (200 - 1100 nm)

Kit	PM120VA	PM204	
Click Image to Enlarge		1.320	
Included Meter	PM100A	PM200	
Display	Analog Needle with 132 x 32 Pixel LCD	5.7" Color Touch Screen, VGA Resolution	
Applications	Absolute and Relative Power Measurements	All Power and Energy Measurements	
Connectivity	Connectivity USB 2.0 Connectivity		
Console Sensor Compatibility	All C-Series Photodiode and Thermal Power Sensors	All C-Series Photodiode and Thermal Power Sensors as well as all Pyroelectric Energy Sensors	

Included Sensor	S120VC
Wavelength Range	200 - 1100 nm
Power Range	50 nW - 50 mW
Resolution	1 nW
Detector Type	Si Photodiode
Aperture	Ø9.5 mm
Spec Sheet	₩.

These kits include our PM100A or PM200 meter console, a 120VC photodiode power sensor, and a post assembly, consisting of a BA2 base, PH2 post holder, and TR2 Ø1/2" post. This is a general purpose kit for low power lasers (50 nW - 50 mW) within the visible and NIR. Many of our laser diodes and HeNe lasers are suitable for use with this power meter kit.

Thorlabs offers a recalibration service for power and energy meter kits, which can be ordered below (see Item # CAL1). Enter only the Part # and Serial # of the sensor that requires recalibration. We will also recalibrate the corresponding console free of charge; ensure that the console is included with your shipment.

If you wish to recalibrate only your console, please contact Tech Support for details.

Part Number	Description	Price	Availability
PM120VA	Analog/Digital Power Meter, Si Sensor, 200-1100 nm, 50 nW - 50 mW	\$1,366.80	Today
PM204 Touch Screen Power & Energy Meter, Si Sensor, 200 - 1100 nm, 50 nW - 50 mW \$2,085.90 3-5 Day		3-5 Days	

Hide Digital Meter with 50 nW to 50 mW Si Sensor (400 - 1100 nm)

Digital Meter with 50 nW to 50 mW Si Sensor (400 - 1100 nm)

Kit	PM120D	PM201
Click Image to Enlarge		1.320
Included Meter	PM100D	PM200
Display	4" Backlit Digital Display 5.7" Color Touch Screen, VGA Resc	
Applications	All Power and Ene	ergy Measurements
Connectivity	USB 2.0 Connectivity	
Console Sensor Compatibility	All C-Series Photodiode and Thermal Power Sensors	All C-Series Photodiode and Thermal Power Sensors as well as all Pyroelectric Energy Sensors

Included Sensor	S120C
Wavelength Range	400 - 1100 nm
Power Range	50 nW - 50 mW
Resolution	1 nW
Detector Type	Si Photodiode
Aperture	Ø9.5 mm
Spec Sheet	%

These kits include our PM100D or PM200 meter console, a S120C photodiode power sensor, and a post assembly, consisting of a BA2 base, PH2 post holder, and TR2 \emptyset 1/2" post. This is a general purpose kit for low power lasers (50 nW - 50 mW) within the visible and NIR. Many of our laser diodes and HeNe lasers are suitable for use with this power meter kit.

Thorlabs offers a recalibration service for power and energy meter kits, which can be ordered below (see Item # CAL1). Enter only the Part # and Serial # of the sensor that requires recalibration and include the corresponding console for recalibration during shipment.

If you wish to recalibrate only your console, please contact Tech Support for details.

Part Number	Description	Price	Availability
PM120D	Digital Power & Energy Meter, Si Sensor, 400-1100 nm, 50 nW - 50 mW	\$1,377.00	Today
PM201 Touch Screen Power & Energy Meter, Si Sensor, 400 - 1100 nm, 50 nW - 50 mW \$1,971.66 Today		Today	

Hide Digital Meter with 500 nW to 500 mW Si Sensor (400 - 1100 nm)

Digital Meter with 500 nW to 500 mW Si Sensor (400 - 1100 nm)

Kit	PM121D	PM202
Click Image to Enlarge		1.320
Included Meter	PM100D PM200	
Display	4" Backlit Digital Display	5.7" Color Touch Screen, VGA Resolution
Applications	pplications All Power and Energy Measurements	
Connectivity	USB 2.0 Connectivity	
Console Sensor Compatibility	All C-Series Photodiode and Thermal Power Sensors	All C-Series Photodiode and Thermal Power Sensors as well as all Pyroelectric Energy Sensors

Included Sensor	S121C
Wavelength Range	400 - 1100 nm
Power Range	500 nW - 500 mW
Resolution	1 nW
Detector Type	Si Photodiode
Aperture	Ø9.5 mm
Spec Sheet	T

These kits include our PM100D or PM200 meter console, a S121C photodiode power sensor, and a post assembly, consisting of a BA2 base, PH2 post holder, and TR2 \emptyset 1/2" post. This is a general purpose kit for low to medium power lasers (500 nW - 500 mW) within the visible and NIR spectrums (<1100 nm). It is similar to the S120C, which is included in the kit above, but an ND filter attenuates the light before the sensor.

Thorlabs offers a recalibration service for power and energy meter kits, which can be ordered below (see Item # CAL1). Enter only the Part # and Serial # of the sensor that requires recalibration and

include the corresponding console for recalibration during shipment.

If you wish to recalibrate only your console, please contact Tech Support for details.

Part Number	Description	Price	Availability
PM121D	Digital Power & Energy Meter, Si Sensor, 400-1100 nm, 500 nW - 500 mW	\$1,408.62	3-5 Days
PM202	Touch Screen Power & Energy Meter, Si Sensor, 400 - 1100 nm, 500 nW - 500 mW	\$1,992.06	Today

Hide Digital Meter with 500 pW to 500 mW Si Sensor (400 - 1100 nm)

Digital Meter with 500 pW to 500 mW Si Sensor (400 - 1100 nm)

Kit	PM130D	PM203	
Click Image to Enlarge	1013	1,320	
Included Meter PM100D		PM200	
Display 4" Backlif Digital Display		5.7" Color Touch Screen, VGA Resolution	
Applications	All Power and Energy Measurements		
Connectivity USB 2.0 Connectivity		Connectivity	
Console Sensor Compatibility	All C-Series Photodiode and Thermal Power Sensors	All C-Series Photodiode and Thermal Power Sensors as well as all Pyroelectric Energy Sensors	

Included Sensor	S130C
Wavelength Range	400 - 1100 nm
Power Range	500 pW - 500 mW
Resolution	100 pW
Detector Type	Si Photodiode
Aperture	Ø9.5 mm
Spec Sheet	

These kits include our PM100D or PM200 meter console, a S130C photodiode power sensor, and a post assembly, consisting of a BA2 base, PH2 post holder, and TR2 Ø1/2" post. The kit's slim sensor head is ideal for use in tight spaces as it is only 0.2" (5 mm) thick at its sensor. A sliding neutral density filter extends the power range that the sensor can be used to measure. With the filter out of the beam path, the power detection range is 500 pW to 5 mW. With the filter in the beam path, power detection from 50 nW to 500 mW is possible; however, power levels below 5 mW should be detected without the filter in the beam path for optimal results. The filter's position is automatically detected and accounted for by the power meter console.

Thorlabs offers a recalibration service for power and energy meter kits, which can be ordered below (see Item # CAL-S130). Enter only the Part # and Serial # of the sensor that requires recalibration and include the corresponding console for recalibration during shipment.

If you wish to recalibrate only your console, please contact Tech Support for details.

Part Number	Description	Price	Availability
PM130D	Digital Power & Energy Meter, Slim Si Sensor, 400-1100 nm, 500 pW - 500 mW	\$1,586.10	Today
PM203	Touch Screen Power & Energy Meter, Slim Si Sensor, 400 - 1100 nm, 500 pW - 500 mW	\$2,169.54	Today

Hide Digital Meter with 50 nW to 40 mW Ge Sensor (700 - 1800 nm)

Digital Meter with 50 nW to 40 mW Ge Sensor (700 - 1800 nm)

Kit	PM122D	PM205	
Click Image to Enlarge		1.320	
Included Meter	PM100D	PM200	
Display	4" Backlit Digital Display	5.7" Color Touch Screen, VGA Resolution	
Applications	All Power and Energy Measurements		
Connectivity	onnectivity USB 2.0 Connectivity		
Console Sensor All C-Series Photodiode and Thermal Power Sensors Thermal Power Sensors		All C-Series Photodiode and Thermal Power Sensors as well as all Pyroelectric Energy Sensors	

Included Sensor	S122C	
Wavelength Range	700 - 1800 nm	
Power Range	50 nW - 40 mW	
Resolution Included Sensor	s122C	
Detector Type	Ge Photodiode	
Aperture	Ø9.5 mm	
Spec Sheet	7	

These kits include our PM100D or PM200 meter console, a S122C photodiode power sensor, and a post assembly, consisting of a BA2 base, PH2 post holder, and TR2 \emptyset 1/2" post. This combination is ideal for customers working with wavelengths in the far red to NIR (700 - 1800 nm). The sensor has a fluorescing alignment disk surrounding its active area, which simplifies IR beam alignment.

Thorlabs offers a recalibration service for power and energy meter kits, which can be ordered below (see Item # CAL2). Enter only the Part # and Serial # of the sensor that requires recalibration and include the corresponding console for recalibration during shipment.

If you wish to recalibrate only your console, please contact Tech Support for details.

Part Number	Description	Price	Availability
PM122D	Digital Power & Energy Meter, Ge Sensor, 700-1800 nm, 50 nW - 40 mW	\$1,690.14	Today
PM205	Touch Screen Power & Energy Meter, Ge Sensor, 700 - 1800 nm, 50 nW - 40 mW	\$2,274.60	Today

Digital Meter with 10 mW to 10 W Thermal Sensor (0.19 - 25 μm)

Kit	PM310D	PM206	
Click Image to Enlarge		1,320	
Included Meter	PM100D	PM200	
Display	4" Backlit Digital Display	5.7" Color Touch Screen, VGA Resolution	
Applications	All Power and Energy Measurements		
Connectivity	USB 2.0 Connectivity		
Console Sensor Compatibility	All C-Series Photodiode and Thermal Power Sensors	All C-Series Photodiode and Thermal Power Sensors as well as all Pyroelectric Energy Sensors	

Included Sensor	S310C
Wavelength Range	0.19 - 25 μm
Power Range	10 mW - 10 W
Resolution 200 µW	
Detector Type Thermal	
Aperture Ø20 mm	
Spec Sheet	**

These kits include our PM100D or PM200 meter console, a S310C thermal power sensor, and a post assembly, consisting of a BA2 base, PH2 post holder, and TR2 Ø1/2" post. This combination is ideal for customers working with higher power lasers (up to 10 W) or longer wavelengths (up to 25 μm). Thermal sensors typically have slow response times, but our S310C sensor has been optimized, resulting in a fast response time (<1 s).

Thorlabs offers a recalibration service for power and energy meter kits, which can be ordered below (see Item # CAL-S200). Enter only the Part # and Serial # of the sensor that requires recalibration and include the corresponding console for recalibration during shipment.

If you wish to recalibrate only your console, please contact Tech Support for details.

Part Number	Description	Price	Availability
PM310D	Digital Power & Energy Meter, Thermal Sensor, 0.19-25 μm, 10 mW - 10 W	\$1,794.18	Today
PM206	Touch Screen Power & Energy Meter, Thermal Sensor, 0.19 - 25 μm, 10 mW - 10 W	\$2,399.04	Today

Hide Recalibration Service for Photodiode Power Sensors

Recalibration Service for Photodiode Power Sensors

Thorlabs offers calibration services for our photodiode optical power sensors and consoles. To ensure accurate measurements, we recommend recalibrating the sensors annually. Recalibration of the console is included with the recalibration of a sensor at no additional cost. If you wish to

Calibration Service Item #	Compatible Power Meter Sensors
CAL1	S120VC, S120C, S121C, S170C, S140C, S142C, S150C, S151C
CAL2	S122C, S144C, S145C, S146C, S154C, S155C
CAL-S130	S130VC, S130C
CAL-S132	\$132C

recalibrate only your power meter console, please contact Tech Support for details.

Calibration Service Item #	Compatible Power Meter Sensors
CAL4	S148C, S180C

Refer to the table to the right for the appropriate

calibration service Item # that corresponds to your power meter sensor. Once the appropriate Item # is selected, enter the Part # and Serial # of the sensor that requires recalibration prior to selecting Add to Cart.

Part Number	Description	Price	Availability
CAL1	Recalibration Service for Si Power Meter Sensors Except S130 Series	\$143.82	Lead Time
CAL2	Recalibration Service for Ge & InGaAs Power Meter Sensors Except S132 Series and S148C	\$162.18	Lead Time
CAL-S130	Recalibration Service for Si Power Meter Sensors for S130 Series and PM160	\$167.28	Lead Time
CAL-S132	Recalibration Service for Ge Power Meter Sensors for S132 Series only	\$177.48	Lead Time
CAL4	Recalibration Service for MCT and Extended InGaAs Mid-IR Power Sensors (S148C and S180C)	\$289.68	Lead Time

Hide Recalibration Service for Thermal Power and Pyroelectric Energy Sensors

Recalibration Service for Thermal Power and Pyroelectric Energy Sensors

Thorlabs offers recalibration services for our thermal power and pyroelectric energy sensors. To ensure accurate measurements, we recommend recalibrating the sensors annually. Recalibration of the console is included with the recalibration of a sensor at no additional cost. If you wish to recalibrate only your power meter console, please contact Tech Support for details.

Sensor Type	Sensor Item #s
Thermal Power	S175C, S322C, S350C, S370C, S401C, S405C, S415C, S425C, S425C-L, S470C
Pyroelectric Energy	ES111C, ES120C, ES145C, ES220C, ES245C

The table to the right lists the sensors for which this calibration service is available. Please enter the Part # and Serial # of the sensor that requires recalibration prior to selecting Add to Cart.

Part Number	Description	Price	Availability
CAL-S200	Recalibration Service for Thermal Power and Pyroelectric Energy Sensors	\$182.58	Lead Time

